



Document Identification : MPP integration strategy : 2008 recommendations

Туре	Chrono	Issue	
TN	87.1.2	0	Page : 1 / 84



Universitat Autònoma de Barcelona

ed al long

TECHNICAL NOTE 87.1.2

MPP integration strategy : 2008 recommendations

Prepared by/Préparé par

Gódia, F., and Fossen, A.

Reference/Réference Issue/Edition Revision/Révision Date of issue/Date d'édition Status/Statut

MELiSSA Pilot Plant Frame Contract 19445/05/NL/CP 0 0 01/12/09 final

This document is confidential property of the MELiSSA partners and shall not be used, duplicated, modified or Page : transmitted without their authorization

Memorandum of Understanding ESTEC 4000 100 293/10/NL/PA





Document Identification :	Туре	Chrono	Issue	
MPP integration strategy : 2008 recommendations	TN	87.1.2	0	Page : 2 / 84

APPROVAL

Title	MPP	integration	strategy	;	2008	Issue	0	Revision	0
Titre	recomn	nendations				Edition		Révision	

Prepared by Auteur	Gòdia, F. and Fossen, A.	Date Date	01/12/09
Checked by	Peiro, E. Hondu	Ph.) Date	01/12/09
Verifié par	- Re Angli	Date	
		\bigcap	
Approved by	Gòdia, F.	Date	01/12/09
Approuvé par		Date	

Approved by customer Approuvé par le client	B. Lamaze	Blaunaze	Date Date	01/12/2009	
--	-----------	----------	--------------	------------	--

CHANGE LOG

Issue/	Revision/		Date/	Reason of the change	Modified paragraphs
Edition	Révision	Statut	Date		
0	0	final	01/12/09		

Distribution List

Name/Nom	Company/Société	Quantity/Quantité
Brigitte LAMAZE	ESA	2 hardcopies + electronic version
Technical Team	MPP	1 copy in QP 0007
Quality Manager	MPP	The original signed copy in QC1004





Document Identification :	Туре	Chrono	Issue	
MPP integration strategy : 2008 recommendations	TN	87.1.2	0	Page : 3 / 84

Table of Content

1.	Scop	<i>be</i> 5
2.	Rati	onale for the consultancy study5
3.	Ехре	erts report
3	8.1.	Objectives of the definition of an Integration Strategy for the MELiSSA Pilot Plant 6
3	8.2.	Objectives of the present assessment by external experts
4.	Reco	ommendations of M. Kliss7
4	.1.	The demonstration scenario itself7
4	.2.	The overall MPP work logic (objectives and approach)7
	4.3.1 4.3.2 4.3.3 4.3.4 4.3.5 4.3.6 4.3.7 4.3.8 4.3.9	WP2. 8 WP3. 8 WP4. 8 WP5. 9 WP6. 9 WP7. 9 WP5 8,9 & 10. 9 Other WPs. 9
4	4.4.1	Multidisciplinary Recommendations on: 10 More fundamental scientific aspects 10
	4.4.1	
5.	Reco	ommendations of A. Tikhomirov12
5	5.1.	SCENARIOS
	5.1.1	
	5.1.2	. WP 2
	5.1.3	. WP 3
	5.1.4	. WP 4
	5.1.5	. WP 5
	5.1.6	. WP 6
	5.1.7	
	5.1.8	
	5.1.9	
	5.1.1	
	5.1.1	
	5.1.1 5.1.1	
	5.1.1	
	5.1.1	
	5.1.1	
	2.1.1	





Document Identification :	Туре	Chrono	Issue	
MPP integration strategy : 2008 recommendations	TN	87.1.2	0	Page : 4 / 84

	5.1.17.	WP17	16
	5.1.18.	WP18	16
5	5.2. LO	DGIC OF WORK	16
5	5. <i>3.</i> SC	OME DETAILED STEPS FOR PROGRESSION	
	5.3.1.	PROCESSES	18
	5.3.2.	TECHNOLOGIES	18
	5.3.3.	QUALITATIVE ASPECTS OF DEVELOPMENT OF CLOSURE PROCESSES FOR G, L, S	
5	5.4. CO	DNCLUSION	
5 6.	_	DNCLUSION mendations of C. Guizard	18
	Recom		18 20
6.	Recom Conclu	mendations of C. Guizard	18 20 26





Document Identification :	Туре	Chrono	Issue	
MPP integration strategy : 2008 recommendations	TN	87.1.2	0	Page : 5 / 84

1. Scope

The present technical note is summarizing the recommendations made by a group of three experts entrusted to give their opinion on the steps to follow in order to bring the demonstration of the efficiency and robustness of the MELiSSA Pilot Plant complete loop. These steps will constitute the reference for the integration strategy to be followed by the MELiSSA Pilot Plant in its endeavour to demonstrate that the MELiSSA concept is efficient for its purpose of life support system.

The consultancy study was carried out on a one year period, from May 2008 until June 2009

The experts are :

- Mark Kliss, Ph.D, Chief of Bioengineering Branch (SCB), NASA Ames Research Center
- Pr Alexander Tikhomirov, Institute of BioPhysics, Krasnoyarsk Russia
- Dr Christian Guizard, Directeur, Laboratoire de Synthèse et Fonctionnalisation des Céramiques, UMR 3080 CNRS/SAINT-GOBAIN, Saint-Gobain C.R.E.E.

2. Rationale for the consultancy study

The logic followed for this consultancy study was the following.

As a first version of the sequence of steps needed to bring the full demonstration of the integrated MELISSA Pilot Plant loop had been drafted by ESA and the MELISSA partners, it was submitted to the experts, as an input to the consultancy. This first version is recalled in appendix 1.

Then several meetings were organized in order to answer the experts questions about the different compartments and their possible interconnections. The minutes of the three meetings are also appended for information in Appendix 2.

As a conclusion, the experts provided their own remarks and recommendations on the existing integration strategy for the MELiSSA Pilot Plant, each of them in their fields of expertise.





Document Identification :	Туре	Chrono	Issue	
MPP integration strategy : 2008 recommendations	TN	87.1.2	0	Page : 6 / 84

3. Experts report

3.1. Objectives of the definition of an Integration Strategy for the MELiSSA Pilot Plant

Studies of closed regenerative life support system provide the technology to guarantee the autonomy of the crew during long duration space missions (i.e. Moon or Mars base). So far, after 20 years of activities, MELiSSA project has accumulated the scientific and engineering experience to demonstrate recycling processes at pilot scale. For this purpose, the MELiSSA Pilot Plant (MPP), located at the Universitat Autonoma de Barcelona (UAB), has been created in 1995, and considerably enlarged in 2007 and 2008 (official opening in June 2009).

To reach the level of demonstration expected, a stepwise approach has been chosen for the MELiSSA Pilot Plant. Starting from the definition of a demonstration scenario, a sizing exercise of the MELiSSA compartments has been performed. Hardware has been then developed accordingly. The various compartments built are then extensively characterized during stand-alone operation campaigns. To reach the gas, liquid and solid loops closure, as defined in the demonstration scenario, a progressive integration of these compartments has to be anticipated. This is the aim of the Integration Strategy, as proposed by the MELiSSA Pilot Plant.

This Integration Strategy shall be used:

- to establish a roadmap and workplan for the coming years in the MELiSSA Pilot Plant;
- to anticipate any need for proper performance of the progressive integration of the MELiSSA loop, e.g.:
 - Specific hardware (interface...)
 - o Model, control
 - o Knowledge
 - o Expertise
- To define a dynamic planning as a tool for proper management

3.2. Objectives of the present assessment by external experts

A first attempt to define the MPP Integration Strategy ended by the definition of 18 integration work packages (WPs) (see the annexes). The guideline for this definition was to start from and progressively enrich/consolidate the MELiSSA knowledge.

This first draft Integration Strategy has been screened, internally to the MELiSSA Consortium, through different criteria:

its feasibility versus time has been assessed, the dead line being to get the loop integrated and demonstrated over 3 years at the latest by 2015. This first check led to hardware/knowledge availability issues.

Its technical feasibility has been assessed through static simulation, aiming at answering the following questions: do we have consistent flows, do we have consistent hardware, what is the interest of each integration step versus the final full scenario.





Document Identification :	Туре	Chrono	Issue	
MPP integration strategy : 2008 recommendations	TN	87.1.2	0	Page : 7 / 84

The first objective of the present assessment was to gather around the table several experts' profiles and expertise to get comprehensive recommendations on the MPP integration strategy.

Recommendations were expected at multiple levels:

- On the demonstration scenario itself;
- On the overall MPP work logic (approach, objectives);
- On detailed steps of the progressive integration proposed.

Recommendations were expected to be multidisciplinary:

- On processes;
- On technologies;
- On more fundamental scientific aspects;
- On multiple fields of expertise

4. Recommendations of M. Kliss

4.1. The demonstration scenario itself

The overall concept of reducing the amount of metabolic consumables required for long duration manned space missions by developing regenerative life support systems with a high degree of closure has been widely endorsed by the space community, and research and technology development has been conducted on various aspects of these systems by space agencies, universities and institutions during the past few decades. The complexity of regenerative life support systems are such, however, that very few demonstrations at an integrated systems level have been undertaken.

The approach taken by the MELiSSA team in developing a pilot scale system representative of a full scale manned mission is both original and highly promising. Emphasis on achieving the highest degree of closure in the liquid loop (in comparison to the gas and solid phase loops) is well placed and will add substantial new knowledge toward the development of regenerative systems. Even partial achievement of the stated goals (producing 100% of the daily O_2 needed and 20 % of the daily diet of 1 person; removing 100% of the CO₂ produced by 1 person; degradation of faeces, inedible higher plant material and other organic waste products via biological processors) would represent a significant advancement in regenerative life support system development.

4.2. The overall MPP work logic (objectives and approach)

The stated objective is to demonstrate recovery and production of food, water and oxygen from wastes based upon duplicating the primary consumption, degradation and production functions of an aquatic ecosystem (freshwater lake). The approach is very logical and follows a sound engineering strategy. The key functional elements that comprise such an ecosystem were separated into five compartments, and a detailed knowledge base (hydrodynamic characterization, stoichiometry studies, static and dynamic modelling, etc.) for each



Document Identification :	Туре	Chrono	Issue	
MPP integration strategy : 2008 recommendations	TN	87.1.2	0	Page : 8 / 84

compartment has been largely acquired. This knowledge base has allowed the MELiSSA team to derive key complex transfer functions (relationship between inputs and outputs) associated with each individual compartment. Subsequently, these compartments are being integrated at the pilot plant scale in order to demonstrate long-term, stable performance on the ground prior to application to space missions.

4.3. The detailed steps of the progressive integration proposed

In reviewing the Work Packages developed for integration, it was understood that the proposed sequence was primarily focused on obtaining the necessary test data and knowledge required prior to final assembly and integrated operation, and was not intended as an optimized assembly sequence. Changes to various components or subsystems may be made based upon knowledge obtained during the progressive integration sequence. It was also assumed that the duration identified for each Work Package was adequate unless specifically mentioned by one of the consultants.

4.3.1. WP1.

Demonstration of the O2/CO2 control law between compartments CIVa and CV is a logical starting point in gas loop closure because it can draw on the knowledge of the BIORAT experiment and represents the same closure issue. Since the exchange rates of gas for animals are different than what is needed for flow rates in bioreactors, it represents an early opportunity to address hydrodynamic issues as well. Characterization of undesirable gas phase compounds that should not be exchanged between CIVa and CV should be conducted at this stage.

4.3.2. WP2.

Validation of the control loop between CII and CIII is an important early step for subsequent liquid loop closure. Demonstrating that organic compounds/VFAs are prevented from entering CIII from CII is viewed as even more critical for eventual liquid loop closure, however, since failure in CIII is catastrophic to the entire system. Since one must expect that never-the-less enter CIII, early testing some VFAs may should include detection/measurement instrumentation and mitigation/prevention protocols. Additional time may be required to determine how best to transfer material from CII into CIII. Operational knowledge from this workpackage should help refine axenicity protection procedures that will be required more broadly later.

4.3.3. WP3.

This work package provides additional knowledge of liquid and gas control laws between CIII and CIVa, and should be fairly straightforward, as this has been performed at a smaller scale already. One issue to consider during WP3 demonstration is that if carbonate is added in the liquid phase to CIII, it will likely become the dominant pH control for CVIa. If this is not desirable, additional time may be required in this workpackage to address pH control.

4.3.4. WP4.

This work package is a combination of WP1 and the liquid portion of WP2 and WP3, and should also be fairly straightforward. This may be the first opportunity to characterize the





Document Identification :	Туре	Chrono	Issue	
MPP integration strategy : 2008 recommendations	TN	87.1.2	0	Page : 9 / 84

different processing rates/dynamics of these three compartments, and will serve as a key test phase for the liquid loop. If time permits, one may wish to consider closing the gas loop from CIVa back to CIII as an additional test during this phase.

4.3.5. WP5.

Closure of the gas loop between CIVb and CV should allow for measurement of actual O2 production during WP5. A gas metering system for CO2 and O2 will likely be required between CIVb and CV, and VOC removal/scrubbing capability may also be required. In addition, any potential gas toxicity issues from CV back to CIVb should be considered during WP5.

4.3.6. WP6.

This appears to represent the first major test of the gas loop and controls associated with CIII, CIVa, CIVb, and CV compartments. Successful demonstration of the oxygen loop closure is viewed as one of the most important, if not the most important near-term milestones. When determining the limit behaviours of the system, characterization of the types and amounts of gaseous contaminants produced by the various compartments will likely be important for overall long-term stability. An additional study on degradation of the solid material (by the fibre degradation/wet oxidation system) removed from CIVa, CIVb and CV may also be useful at this point. This may also be a good time to provide an initial assessment if sufficient nitrogen can be produced by CIII for the CIV compartments.

4.3.7. WP7.

In this workpackage solid waste (inedible and perhaps also edible biomass) from CIVb will be introduced into CI. During discussions it was mentioned that initial integrated tests of the MELiSSA pilot plant will not utilize wastes from CIVb or CV. Since the feed into CI plays a key role in the stability of the whole system, thorough characterization of similarities and/or any significant differences in composition of the waste being introduced into CI during this workpackage would be very valuable.

4.3.8. WPs 8,9 & 10.

Along with WP7, these workpackages involve validating CI and CIV (a & b) working together for the first time, a key loop test. During these validation tests, VFAs present in the gas phase should be characterized and a decision made if they should be utilized or removed. At this point, data from the CI control loop should also give a good indication of the dynamic stability of this loop. These data may help guide decisions (and subsequent workpackage efforts) on the relative priority of achieving initial system stability (reliability) vs. initial system closure (mass balance). If the models for harvesting Rhodospirillum Rubrum and Spirulina platensis assume complete separation of liquids from solids, data should be taken to support a sensitivity analysis of the initial assumptions.

4.3.9. Other WPs

Although the sequence and logic for validation of the liquid control loop for CI - CIV (WPs 11-14), and subsequent validation and demonstration of maximum gas, liquid and fully integrated system closure (WPs 15-18) seems to be very appropriate and reasonable, it is



probably premature to provide much comment on these workpackages at this time. Knowledge and experience gained during execution of workpackages 1-10 will likely require additional attention or modification to the control of specific compartments and interactions between compartments, and may also require changes to specific subsystem hardware as well. Accordingly, these final integration workpackages may need to be modified or have new workpackages introduced. Revisiting initial control law assumptions and revising control loop parameters based upon the data obtained will be particularly important during workpackages 13,14 & 15.

TN

87.1.2

0

Page : 10 / 84

4.4. Multidisciplinary Recommendations on:

4.4.1. More fundamental scientific aspects

MPP integration strategy : 2008 recommendations

The MELiSSA team has done a very thorough job of identifying the key scientific challenges associated with the project. Perhaps the most significant challenges to long-term stability of the MELiSSA pilot plant will be minimizing toxicity/poisoning via trace elements or undesirable contaminants (including materials off-gassing), managing the accumulation of recalcitrant organic compounds, and addressing the accumulation and depletion of specific minerals. Few research teams have had the opportunity to address these issues in the comprehensive manner possible with the MELiSSA pilot plant, and it is anticipated that improved contaminant detection and characterization techniques, instrumentation, and remediation methods may be developed. These advances would be of significant benefit to the field of regenerative life support and associated environmental areas.

The control of the microbial consortium in the MELiSSA pilot plant, specifically the need to maintain axenicity in CII and CIVa, represents an additional challenge. This approach is necessary to provide consistent and predictable behaviour in these compartments, but sequential processing systems are heavily dependent upon each processor maintaining its desired functionality. As biological processes are by nature subject to genetic evolution, restarts or re-seeding of these compartments may become necessary. Accordingly, procedures to address the need for sterility of all components associated with these compartments, as well as protocols for long term axenic culturing will likely need to be developed. Both of these fundamental scientific challenges contribute to the issues of stability/reliability and very long term drift in highly closed systems.

4.4.2. Processes/ Technologies

The knowledge base for independent operation of the three bioconversion compartments (CI anaerobic thermophilic bioreactor, CII Rhodospirillum Rubrum photobioreactor, and CIII Nitrosomonas and Nitrobacter fixed-bed bioreactor), the two production compartments (CIVa Spirulina platensis culturing and CIVb higher plant culturing) and crew compartment has been established to a rather high level by the MELiSSA team. Characterization and static modelling is sufficiently developed that more complex dynamic modelling and predictive control for several compartments is well underway. Long-term compatibility between processes, particularly dynamic interactions, remains the control challenge for closed loop operation of the interconnected compartments. The proposed approach of regarding simulation and modelling as an iterative process such that initial mass balance and steady state/dynamic models will be refined based upon new experimental data is excellent. Clear



Document Identification :	Туре	Chrono	Issue	
MPP integration strategy : 2008 recommendations	TN	87.1.2	0	Page : 11 / 84

documentation of all key initial assumptions regarding control logic, and frequent revisiting of these assumptions during start-up of continuous operations has proven extremely beneficial for other closed loop life support research efforts.

One processor that has not been discussed much or included in the work package integration strategy is the fibre degradation unit. This processor must degrade the fibrous solid waste residue (~30%) that is not processed by the CI waste liquefaction compartment. In order to compliment the mesophilic degradation of wastes in CI, the fibre degradation unit/wet oxidation system must produce primarily CO2 instead of VFAs. This should be fairly straightforward to accomplish, but during initial operation the material being introduced into the fibre degradation unit will not originate from MELiSSA compartments (CIVb, CV, etc.). As mentioned in WP7, thorough characterization of similarities and/or any significant differences in composition of the initial waste materials (biomass not grown in MELiSSA and animal wastes) vs. those ultimately generated by the integrated MELiSSA pilot plant compartments should be conducted.





Document Identification :	Туре	Chrono	Issue	
MPP integration strategy : 2008 recommendations	TN	87.1.2	0	Page : 12 / 84

5. Recommendations of A. Tikhomirov

5.1. SCENARIOS

5.1.1. WP 1.

On the first stage the gas closure of the CIVa - CV is suggested for an evaluation. From the point of terminology, it would be better to use the term 'gas loop' instead of 'closure'. This scenario should be considered as a preliminary one. Though oxygen and carbon dioxide exchange between the CIVa and CV is marked in «Knowledge»; however, it is supposed to give only a part of oxygen necessary to rats (another part will be delivered from the CIVb). Therefore, in case the full supply of oxygen to rats is planned then most likely, the part of oxygen should be taken from the atmosphere or the number of rats should be less than it has been planned for the experiment. Taking into consideration that, it would be expedient to insert some addition in WP 1 scheme or mention an additional oxygen supply from outside.

5.1.2. WP 2.

The connection of L phase of the CII-CIII is supposed which also will have a general test character. Here it is incomprehensible from the logical point of view what initial components will be assigned in the CII, as the CI, supplying by these components, has not been connected and is not working. From the scheme for the WP2, it is obvious, that L, probably, will be taken from the store. Besides, in the issue 'Constraint (Content Part b)' the VFA are mentioned. That means that they will be produced in the CI (?). Or by another way? In case they will be produced in the CI, that means it has already been working. If not, then what kind of products they are, and how they have been prepared? This aspect demands to be cleared up. From here, logically the question arises, what way will the work of the CIII be provided which depends on quantity and quality of the L flow from the CII. In the issue 'Set-point', it has been indicated that the successful criteria of the work performed, the NO2 and NO3 concentrations in the CIII will be considered. Probably that will be the concentrations not corresponding to a steady state (?). Or close to them? It is ill-defined, in case the L phase will be formed taking into consideration the inclusion of human liquid and solid wastes. When including them then in the issue 'Follow-up' the potentiality of amide nitrogen forms should be reserved.

5.1.3. WP 3.

The connection of L μ G phases for the CIII and CIVa is considered. It is supposed that definite values of gases (O2, NO3 or NO2) will be achieved due to manipulation of the CIVa light, CO2 addition CIVa. Probably, the main purpose of this scenario is to test the CIVa operation.

5.1.4. WP 4.

This scenario may be considered as the propagation of WP 1, when the contribution of 'Connection L phase CII-CIII-CIVa' is added. However, here as well as in WP 1, we cannot speak about 'Closure G phase CIVa-CV', as the steady-state of the entire system has not been achieved yet. In the issue 'Knowledge', the 'Output of WP1+WP2+WP3' is indicated. It is not exactly since in WP 4, according to the scheme 'G phase CIVa-CIII' is missing which was present in WP3. The problem regarding insufficient supply of rats by oxygen, first appeared in WP1, has remained unsettled.



UIAB Universitat Autònoma de Barcelona

Document Identification :	Туре	Chrono	Issue	
MPP integration strategy : 2008 recommendations	TN	87.1.2	0	Page : 13 / 84

5.1.5. WP 5.

For the first time the estimation of the CIVb work is supposed, which, meanwhile, one should consider as a testing one. The important peculiarity of this stage lies in the absence of the interruption of the anew connected CIVb work until the last WP 18. It is advisable not only from the point of the further formation of matter turnover processes but for saving time and efforts, which will be wasted in the case of the break of this compartment's work. In the issue 'Set-point', the concentrations of O_2 and CO_2 in the CV gas phase are mentioned. It may be understood as the potentiality to supply the CV according to these gases in a full-scale volume, which is impossible, as this supply should be implemented at the expense of both the CIVb and the CIVa, which is not connected in this scenario. The same situation has already been considered when discussing WP1. Therefore, this situation should also be specified. It is important to take into consideration that the rats' microflora can reach the higher plants via gas flow and may interact with them. This interaction may differ in comparison with that of the human microflora. This problem should be paid special attention to during the investigations.

5.1.6. WP 6.

Here the tasks that have separately been implemented in WP 1, WP 3 and partially in WP 4 are intergraded on a higher level. The tasks set by already allow preliminary estimation of closure of matter turnover including vegetative and animal objects. In the issue '**WP title**' the 'Closure G phase CIVb-CV' has not been mentioned though it is indicated on the scheme of WP6, and the CIVb is mentioned in the item 'Quality control' and other items. It is early to speak about the preliminary calculations for a gas phase management between the compartments meaning all the compartments as the CI and CII have not been connected up to the entire system.

5.1.7. WP 7.

The characteristic property of this scenario consists in the beginning of a new work cycle on the S inclusion in the closing process. The CI and CIVb options seems to be well grounded as in the CI the primary processing of S is carried out, and the CIVb is one of the basic suppliers of S in the form of a vegetative biomass. Besides, for the first time the attempt of at least partial connection of the CI to a mass exchange has been made. In the scheme, the outward flow L is representing the CI input terminal. It is difficult to understand how it is developing and what it is containing. In the final version of the scenario, that aspect should be made clear.

5.1.8. WP 8.

This scenario practically appears to be the continuation and development of WP 7. Here the 'Connection G phase CI-CIVb' has been added. The gas loop between these two compartments has not been closed and only the flow from the CI to the CIVb is estimated... The return flow is thrown in atmosphere. Thereby the 'Manipulable inputs', that first of all refer to the CIVb are of a highly preliminary character. That also applies to the G loop closure demonstration, which is mentioned in '**Remarks'**.



Universitat Autònoma de Barcelona

Document Identification :	Туре	Chrono	Issue	
MPP integration strategy : 2008 recommendations	TN	87.1.2	0	Page: 14 / 84

5.1.9. WP 9.

This scenario is characterized by the further development of the CI connection and is tightly associated with WP 8. In contrast to WP 8, the loop for S between the CI and CIVb is fully closed. The statement that the CI is fully characterized, meanwhile, is open to question, as here the CI and CI1 has not been connected, and their interference on the process of the entire system work has not been investigated yet.

5.1.10. WP 10.

Here the novelty is represented by the CII addition to the system connection, started for S in WP 7 for the several compartments' group. In the issue '**Remarks'** it is mentioned that 'MILESTONE' is the Solid loop closure demonstration, it is significant that this demonstration is only testing as the flow rate and possibly its composition may substantially have changed after the launch of the entire system (WP 18). Therefore, this phrase should be worded more precisely. At the creation of an interaction of the compartments' group starting from WP 7, all L flows are present but look like artificially created outside the system (incoming) and thrown out (outgoing). It would be advisable to explain the way the L flows have been developed outside the system for CI, CII, CIVa, CIVb. That explanation would give the possibility to understand better the correctness of the works conducted in WP 7 – WP10.

5.1.11. WP11.

Here logically the work on CI connection to system has been continued. In the given case, that means the connection to CII and CIVb for L, S and G phases. The process of 'Connection S phase CIVb-CI' is investigated during the WP7 –PW10, and 'Connection G phase CI-CIVb' during the WP8 –PW10, therefore in the issue 'Knowledge' it would be more logical to mention not only WP8, but the WP7 –WP10 as well. The novelty appears to be the beginning of the L stepwise introduction into the intersystem mass exchange due to 'Connection L phase CI-CII'. In '**Remarks'** it is said 'Can be performed after WP8, or 9 depending if opportunity is taken to have CIVa biomass sent to CI as well', that presumes the potentiality of an alternative flows' way. However, that is not depicted in the scheme to WP11. It might be indicated by a dotted line as, for example, in the scheme to WP6. It is very important to decide the CIVa biomass fate as it is inedible on 95% by a human, and its introduction into intersystem mass exchange would be a very significant new achievement.

5.1.12. WP12.

This scenario is a logical continuation of WP11. Here in addition to the loop for L the CIII is connected, however the L outflow is not closed any longer. Therefore, this scenario is actually devoted to the estimation of this compartment work at the L introduction in it and the nitrification analysis according to the outgoing flows. The comment to the '**Remarks'** are the same as that of to WP11.



Universitat Autònoma de Barcelona

Document Identification :	Туре	Chrono	Issue	
MPP integration strategy : 2008 recommendations	TN	87.1.2	0	Page : 15 / 84

5.1.13. WP13.

To develop WP12 according to L the CIVa is added to the loop. However, the loop for the CIVa is not closed on outgoing flows. Therefore, this scenario is practically devoted to the adjustment of the CIVa work taking into consideration an incoming flow according to L. That process has been tested in WP4 but then the CI input into the flows has not been considered. In the given scenario, that aspect is taken into account, and therefore the rate characteristics and composition of the L flow incoming the CIVa is closer to the real values of the entire system's work. In the result of this scenario's work, four of five compartments (except CV) are involved in a general loop of mass exchange though it is not complete for G, S, L.

5.1.14. WP14.

Being connected in the previous scenario the CIVa is partially closed on a gas loop with the CIII taking into consideration the CI and CII influence that was missing in the prior implemented similar closure of WP3. However, that closure is not complete in view of potentiality of outcome of the part of gas flows from the CIVa and CIII (for analysis and corrections?).

5.1.15. WP15.

The novelty of the given scenario is the creation of a gas loop between the CV – CIVa and the CV – CIVb. The significance of this scenario consists, in the first place, of all compartments participation in the system's operation; in the second place, the closed gas loop is created for the abovementioned CIVa, CIVb, CV compartments taking into consideration the effect of all system compartments (in contrast to WP6 when the CI and CII were not connected). Here it is necessary once more to pay attention to possibility of the rats' microflora influence on higher plants that has been mentioned in WP5. Provided in WP5 that aspect is of a pure scientific interest and may be analyzed, then on the final stages of the system's development such as the WP15 appears to be, one should take into consideration the results of those researches of WP5 and, when it is necessary, to exclude that microflora with the help of airflows purification (?). In '**Rationale'**, it has been written about 'Combination of L phase and G phase loop closure'. Strictly speaking, it is impossible to agree with that statement on the stage of this scenario implementation. One can speak only about a closed gas loop for the CIVa and CV and CIVb whereas for L even partial closure has not been achieved.

5.1.16. WP16.

The novelty of this scenario consists in the following:

1) At the expense of introduction of a 'feedback' of the CIVa – CI, the closed loop for L has been created, connecting for gas the CI-CII-CIII-CIVa. However, in the 'WP title' it is written 'Connection L phase CI-CII-CIII-CIVa ', as in the WP13 – 15, where the complete closure are missing but only the successive connections of these compartments for L phase are present without 'feedback' of the CIVa – CI. To underline the presence of a closed loop it would be advisable to write 'Closure L phase loop CI-CII-CIII-CIVa' in the 'WP title';

2) The testing 'Connection L phase CIVb-CV' has been implemented to estimate the effect of this flow on the CV. Taking into consideration these new connections the operation of the prior executed (WP10) 'Connection S phase CIVb-CI, CIVa-CI'will and also earlier fulfilled (WP14) 'Connection G phase CIVa – CIII' will be tested. Taking into consideration these





Document Identification :	Туре	Chrono	Issue	
MPP integration strategy : 2008 recommendations	TN	87.1.2	0	Page : 16 / 84

remarks in 'Knowledge' instead of 'Output WP 16 (?) it would be advisable to include those abovementioned WP.

5.1.17. WP17.

This scenario is concluding the development of the compartments' connection to create the final variant of mass exchange processes of the entire system. In addition to the WP16 scenario with the closed gas loop the connection of the CIVa - CV– CIVb (like in WP15) has been added. However, unlike all previous WP the closure for gas is provided containing all system compartments. Against those connections, the 'Connection S phase CIVb-CI, CIVa-CI, CII-CI; Connection G phase CIVa – CIII' (prior evaluated in WP 14 and 16) are once again estimated and corrected. However, only WP10 and WP15 are mentioned in the issue 'Knowledge'. Most likely it would be logical also to indicate WP 14 and WP16, which data might be useful for the WP17 analysis. In the scheme related to WP17 the wording corresponding to 'Closure G phase CV-CIVb and CV-CIVa' are missing. Since CV is connected in this scenario, why is CIVb O2 production missing in 'Set-point'?

5.1.18. WP18.

Assembled on the base of the WP1 –WP17 researches' system should be put in the steadystate operation, and then to work in a stationary regime during 24 months. It has been not explained what 1 month + 9 months to reach the steady-state is meaning. Why 1+9? From the WP18 scheme it is obvious that the part of L and S flows will irreversibly withdrawn through CV from the system. Besides, (that has not been shown in the scheme) the human wastes will be introduced in the system. How will these flows be balanced? In what way will that affect the expected closure coefficients for G, S, L? Is it possible to increase the closure for S, making use of the part of the vegetative biomass for the rats feeding?

5.2. LOGIC OF WORK

The work logic accepted may be evaluated according to the consequence of the scenarios testing from the point of time and man-hour economy.

Considering that the technological breaks between the implementation of separate WP are not foreseen, and they will be realized one after it is possible to carry out the time costs of the work with different system's compartments. For that task, the time data of different MPP compartments integration in the frames of separate WP implementation is used. WP18 is not included in these calculations as in the frames of this scenario all MPP compartments should be integrated. The number of breaks in work of different compartments has also been taken into consideration. The data obtained are represented in the table.

Table. The time spent on integration of separate compartments of MPP.

Compartment	WP in the frame of	The	number	of	Total t	ime	The	time	of
	which the work of a	interruptions in		costs spent on		contin	uous		
	separate	work	in	the	e the compartr		artment		
	compartment will be	comp	artment		compartment operation		tion	at	
	performed	work	at	its	integration	in	integr	ation	in

This document is confidential property of the MELiSSA partners and shall not be used, duplicated, modified or Page : transmitted without their authorization Memorandum of Understanding 19071/05/NL/CP 16/84

MELISSA

Universitat Autònoma de Barcelona

Document Identification :	Туре	Chrono	Issue	
MPP integration strategy : 2008 recommendations	TN	87.1.2	0	Page : 17 / 84

		integration to MPP	MPP, months	months
CI	7 - 17	0	78	78
CII	2;4;10-17	2	80	60
CIII	2-4;6;12-17	2	78	45
CIVa	1;3-4;6;9-10;13-17	4	84	41
CIVb	5-17	0	93	93
CV	1;4-6;15-17	2	63	63

From the given table it is seen, that the CIVb will work in a continuous long-term functioning longer than other compartments. The CIVa is the next long-duration working compartment; however, its continuous work will be about a half of total operation time. The CII occupies the third position with 75% of continuous operation time. On the fourth place according to this parameter the CI and the CIII can be placed, though the CI is working all operation time in a continuous regime whereas the CIII only 58% of total time. The CV is situated on the last place with its part of continuous work about 50% of total time.

The data analysis of this table may be useful when considering the important role in efficiency of the scenarios realization in terms of time and man-hour during integration of every system compartment. Let us analyze these data on two examples. The CIVb may be mentioned in this regard. This compartment with higher plants appears to be one of the most labour-consuming and responsive to a set-up and demands much time for its imbedding in an operation for testing. It would be logical to accept the succession of the scenarios launching when the operation of the CIVb will actually not be interrupted starting from WP5. Thus according to the table data the CIVb will longer other compartments be operated in a continuous regime from scenario to a scenario that is quite justified. The CV may be taken as another example. The analysis has shown the least time costs for this compartment. That also can be justified, as the interruption in its work and its launching in operation are not labourconsuming and do not demand long time for a set-up. Besides one can suppose that the double interruption of this compartment functioning also will cause difficulties as this compartment technically is not complex and relatively fast goes out in a working regime. From the examples given one can conclude that, on the whole, the consecutive sequence of the scenarios realization, their duration and the continuity level of the compartments functioning has been chosen quite logical.

5.3. SOME DETAILED STEPS FOR PROGRESSION.

In the final scenarios description it would be better not to only indicate the experimentally simulated S, L, G flows when the compartments are not in operation but to give a determination what is entering them on different stages of the scenarios development. At the compartments' launching, the gas flows will enter the CIVb from outside for a long time. For example, the plants productivity will strongly depend on O2 concentration that will affect the rates and values of connected to it the L and S flows via which the manipulation is being carried out until gas closure. What source of CO2 inflow will be used in the CIVb: from





Document Identification :	Туре	Chrono	Issue	
MPP integration strategy : 2008 recommendations	TN	87.1.2	0	Page : 18 / 84

atmosphere? From cylinders? How will its concentration be chosen? It is necessary to coordinate its inputs into the system from outside (for example, the human exometabolites) and outputs from the system (animal solid wastes, etc.), to determine the closure levels for S, L, G, expected for the system.

5.3.1. PROCESSES.

In the scenarios, the possibility of direct gas circulation between the CIVa and the CIVb has not been foreseen. Is it possible to reserve that potentiality for more flexible regulation of O2 and CO2 in the system? It would be necessary to foresee the control of possible gas pollutants of construction materials. It would be advisable to include that aspect in the final scenarios description.

5.3.2. TECHNOLOGIES.

It has not been marked whether there will be differences in processing technologies of edible and inedible biomass of higher plants and their inclusion in matter turnover. That is connected to the question whether the consumption by a virtual human of a vegetative edible biomass will be simulated in the system; and how it will be considered in the matter turnover process. Do the CII technologies not include a gas phase?

5.3.3. QUALITATIVE ASPECTS OF DEVELOPMENT OF CLOSURE PROCESSES FOR G, L, S.

It is a pity it is impossible to give the quantitative estimation of dynamic changes of closure coefficients for the parameters investigated as the flow rates and their interaction character is not given. However, one can qualitatively examine how the closure processes for G, L, S are formed in the process of the system development. The construction of mass exchange starts from the formation of G, L, S flows in WP1. However, until WP5 the compartments inclusion in mass exchange processes has episodic character and the compartments are periodically connected and disconnected. Starting from WP5 the CIVb is constantly present in mass exchange processes. Starting from WP7 the construction of closure loops for S (WP7,9,10,16), G (WP8,14,15), L (WP11,12,13,16,17) is carried out. Firstly, the closure for S is planned to be implemented, then for G and at the end of the entire system development- for L. The process of gas closure may increase (until WP15), then lessen and again increase to the end of the system development; that does not result in technical difficulties and is carried out to solve some technological tasks. At the same time the closure for S, which is planned to be implemented in the frames of WP10, remain fixed. That may be logically justified in case the manipulation with its closedness is connected to significant technical inconveniences. The longest in terms of time appears to be the fulfillment of the closure for L, which is supposed to be finished to the end of the system development (WP17).

5.4. CONCLUSION

The given analysis has shown that the scenario variants suggested allow the development of different compartments in detail for their further integration in MPP. The time scheduled for this work seems to be sufficient to thoroughly estimate the compartments operation and to make necessary corrections at their inclusion in mass exchange processes. The first 12 months of WP18 are the reserve time for the system adjustment for a stationary regime. The rest 24





Document Identification :	Туре	Chrono	Issue	
MPP integration strategy : 2008 recommendations	TN	87.1.2	0	Page : 19 / 84

months meant for the demonstration of the MPP operation will allow exhaustive estimation of the stability of the system operation.

It is clear that during the preparation works unforeseen consequence are possible demanding to produce necessary changes that is quite admissible under implementation of this great and complex task.

The fulfillment of the work program designated will give high-grade scientific and practical material on the construction principles of matter turnover processes in LSS. The data obtained will be a unique technological basis for creation of advanced for planetary bases beyond Biosphere and for practical terrestrial applications (out-of-the-way regions-mountains, deserts, Artic Zone, Antarctica, etc.).

MEL SSA
\sim



Document Identification :	Туре	Chrono	Issue	
MPP integration strategy : 2008 recommendations	TN	87.1.2	0	Page : 20 / 84

6. Recommendations of C. Guizard

As the MPP Integration Strategy is less advanced on gas phase than on liquid phase, recommendations were oriented on how to reach a well defined gas phase management strategy.

Christian Guizard



Gas (and vapor) management in the MELiSSA advanced loop concept

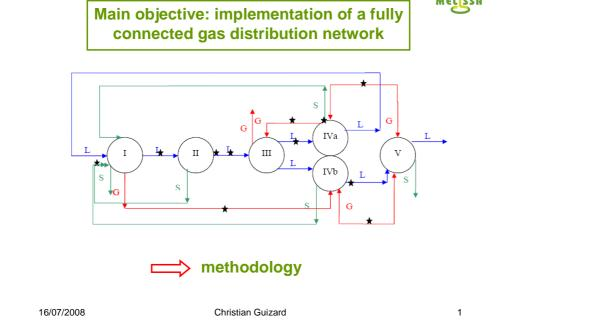
Hurdles and Challenges

MELISSA MELISSA	Pilot	Plant	Unive	JAB rsitat Autònoma e Barcelona
Document Identification :	Туре	Chrono	Issue	
MPP integration strategy : 2008 recommendations	TN	87.1.2	0	Page : 21 / 84
Non Edible Parts of Higher Plants Food Co_ Food Co_ y O_2	Waste Compar Waste Lig	rtment I: juefaction		

Compartment III: Nitrification

Christian Guizard

16/07/2008



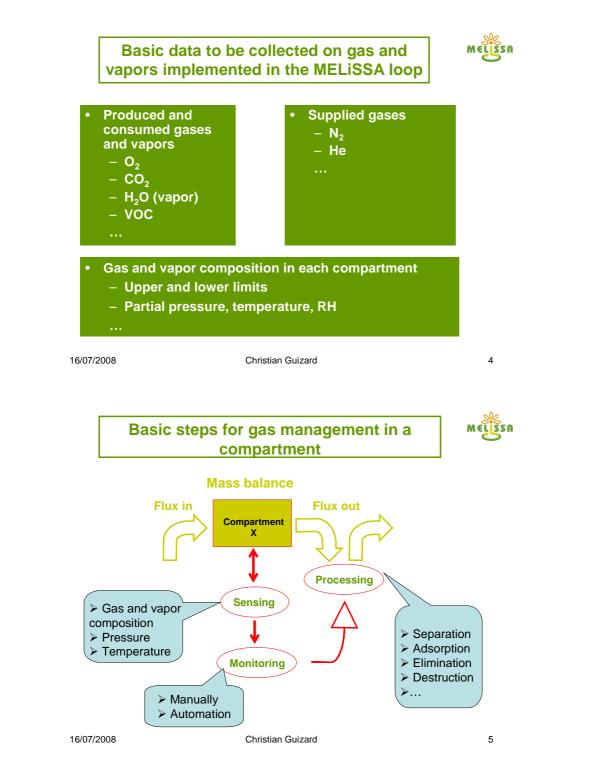
Compartment II: Carbon Transformatio

2



Universitat Autònoma de Barcelona

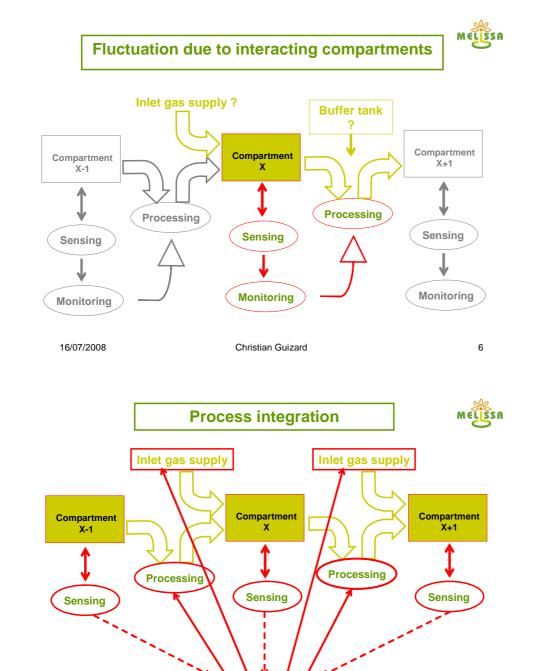
Document Identification :	Туре	Chrono	Issue	
MPP integration strategy : 2008 recommendations	TN	87.1.2	0	Page : 22 / 84



MEL SSA
6

Universitat Autònoma de Barcelona

Document Identification :	Туре	Chrono	Issue	
MPP integration strategy : 2008 recommendations	TN	87.1.2	0	Page : 23 / 84



Central monitoring unit

Christian Guizard

16/07/2008

7



Universitat Autònoma de Barcelona

Document Identification :	Туре	Chrono	Issue	
MPP integration strategy : 2008 recommendations	TN	87.1.2	0	Page : 24 / 84

٠

Ele



0.

Porous membrane separation

Q, P Q., P. V = Q₁/Ω Feed Membrane Q_p, P_p Permeate q

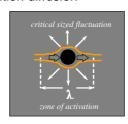
м

Gas desorption

Membrane electrolyte

Electro-pumping

Solution diffusion



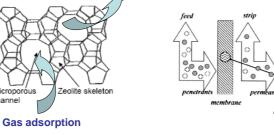
16/07/2008

Mi

Christian Guizard

Adsorption/Complexation

- Pressure swing adsorption ٠
- Facilitated transport using ٠ selective complexants



16/07/2008

Ultramicroporous channel

Christian Guizard

9

8

MELISSA

Facilitated transport

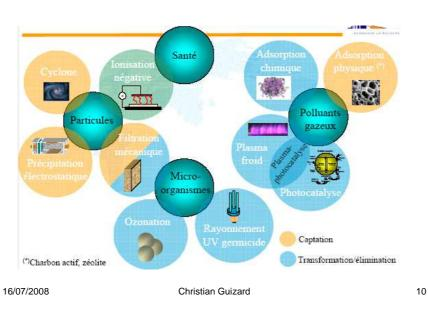


Universitat Autònoma de Barcelona

Document Identification :	Туре	Chrono	Issue	
MPP integration strategy : 2008 recommendations	TN	87.1.2	0	Page : 25 / 84

Pollutants elimination in the gas phase









Document Identification :	Туре	Chrono	Issue	
MPP integration strategy : 2008 recommendations	TN	87.1.2	0	Page : 26 / 84

7. Conclusion and perspectives

The output of this consultancy study has been very valuable to the MELiSSA project, mainly for the liquid and gas loops of the system.

The recommendations provided by the experts will be the basis of the continuation of the work in the MELiSSA Pilot Plant in order to update the integration strategy and start defining the first work packages to be implemented on the MPP compartments and their interfaces.



Document Identification :	Туре	Chrono	Issue	
MPP integration strategy : 2008 recommendations	TN	87.1.2	0	Page : 27 / 84

Appendix 1 – Draft version of the MPP integration strategy



B Universitat Autònoma de Barcelona

Issue

0

Document Identification :
MPP integration strategy : 2008 recommendations

Type Chrono 87.1.2 TN



DRAFT version



Page : 28 / 84

Departament d'Enginyeria Química Escola Tècnica Superior d'Enginyeria Universitat Autònoma de Barcelona Tel.: 93.581.10.18 Fax: 93.581.20.13 08193 Bellaterra Spain

MELiSSA Pilot Plant

Integration Workpackages



Version: 2.0 Prepared: 04/07/2008



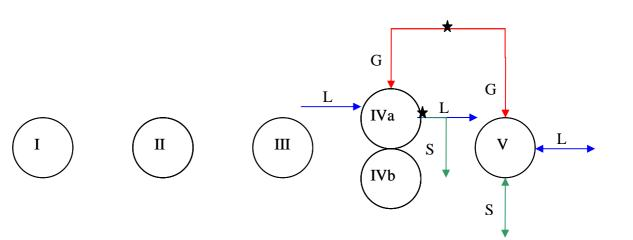


Document Identification :	Туре	Chrono	Issue	
MPP integration strategy : 2008 recommendations	TN	87.1.2	0	Page : 29 / 84

WP number	1.		1 .	Closure G phase CIVa - CV				
duration	4 months	WP t	itte					
	Hardware	CIVa	refurbished a	and validated	X			
		CV d	lelivered and	validated	Х			
		Ar. P	latensis harve	esting system	TBD			
		Inter	interface G phase CV-CIVa(CV G phase					
		purif						
inputs	Software	Cont	Control laws implemented in MPP PLCsTCpts connected to the MPP supervision system,T					
mputs		-						
				liminary architecture				
	Knowledge		rol law CIVa	(C)	Х			
		Kla (TBD			
			rol law O_2/CC	D_2	Х			
		Sizin	g validation		X			
	Constraint		animal					
	Manipulable		CIVa light, 0	CIVa dilution rate, pH CIVa				
	inputs							
	Set point		aonaontratio	ng in O and CO in CV gas phase				
	Set-point		concentratio	ns in O_2 and CO_2 in CV gas phase				
content	Culture		Ar Platensis	culture on nitrate				
••••••	conditions							
	Follow-up		O ₂ , CO ₂ , C	V gas phase composition, CIVa	liquid			
				osition (SO4, PO4, C, N)	1			
	Quality cont	rol	axeny CIVa	and CV				
	Duration		1 month pre	paration + 1 month continuous op	peration			
			+2 month additional study					
				CO ₂ control law (with pH control	and no			
Objectives/			piratory coeffi					
outputs			harvesting sy					
				of CV gas phase				
				ontrol law on new hardware				
Rationale	Communicat		-					
D			he new MPP					
Remarks	Purification	urification of CV G phase to be foreseen, thermal control as well						

NOTA : the highlighting in yellow identifies the points to be confirmed/discussed with the experts

MELISSA MELISSA P	UAB Universitat Autònoma de Barcelona			
Document Identification :	Туре	Chrono	Issue	
MPP integration strategy : 2008 recommendations	TN	87.1.2	0	Page : 30 / 84







Document Identification :	Туре	Chrono	Issue	
MPP integration strategy : 2008 recommendations	TN	87.1.2	0	Page : 31 / 84

WP number	2.	WP t	t1o	Connection L phase CII-CIII			
duration	7 months	WPI	litte				
inputs	Hardware Software	CII v Rubr Addi VFA Cont	I validated , operational steady stateXvalidatedXvalidatedXorum harvesting systemXlitional interface to remove potential residualTBA in CII outputTBtrol laws implemented in MPP PLCsTB				
	Knowledge	level	ts connected to the MPP supervision system, TB rel 2 control preliminary architecture TB rt a: control law CIII (N), Kla CIII TB				
	iniowiedge	Part		w CIII(N), Kla CIII, control law	TBD		
	Constraint		CII dilution	rate and CII light			
	Manipulable inputs	2	CIII dilution rate (hydraulic residence time C input (TBC)				
Content	Set-point		NO2 and NO3 concentrations CIII				
Part a	Culture conditions	Segers&Verstraete CII					
	Follow-up			D2 CIII, NH4+, NO2, NO3 CIII, quid phase, SO4, PO4 CII and CIII	VFA,		
	Quality cont	rol	axeny				
	Duration		1 month prep	paration + 3 months continuous ope	eration		
	Constraint		C sources (liquid input	VFA composition and concentration	on) CII		
	Manipulable inputs	;	U 1	CII dilution rate, CIII dilutio sidence time in CII), O2 input (TB			
Content	Set-point		NH4 and V concentration	FA concentrations CII, NO2 and ns CIII	d NO3		
Part b	Culture conditions		Segers&Verstraete modified (various VFA source CII				
	Follow-up			H4+ , SO4, PO4 2 , NH4+, NO2, NO3, SO4, PO4			
	Quality cont	rol	axeny				
	Duration		3 months co	ntinuous operation			
Objectives/	Control law	valida	ted: CIII(N),	CII (C, N)			
outputs							





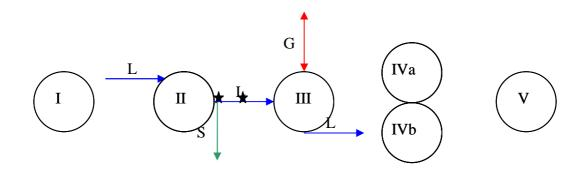
Document Identification :	Туре	Chrono	Issue	
MPP integration strategy : 2008 recommendations	TN	87.1.2	0	Page : 32 / 84

Rationale	After CIVa, CIII is the most advanced (know-how, knowledge). 1 st step in the closure of the liquid phase.
Remarks	

MEL SSA
\sim

B Universitat Autònoma de Barcelona

Document Identification :	Туре	Chrono	Issue	
MPP integration strategy : 2008 recommendations	TN	87.1.2	0	Page : 33 / 84







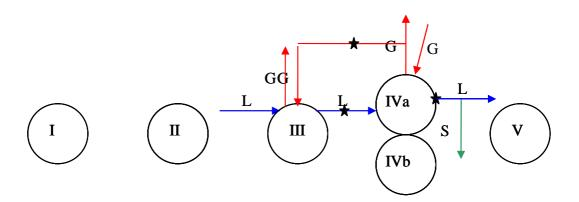
Document Identification :	Туре	Chrono	Issue	
MPP integration strategy : 2008 recommendations	TN	87.1.2	0	Page : 34 / 84

WP number	3.			Connection L phase CIII-CIVa		
duration	3 months	WP t	itle	Connection G phase CIVa-CIII		
	Hardware	CIII	CIII validated, operational steady state			
		CIVa	CIVa refurbished, validated X			
		Inter	Interface L phase CIII-CIVa X			
			Interface G phase CIVa – CIIITBSpiru harvest. systemTB			
inputs		Spiru harvest. system				
	Software	Control laws implemented in MPP PLCs				
		-	Cpts connected to the MPP supervision system,			
	77 1 1		level 2 control preliminary architecture			
	Knowledge	Preferably performed after WP 2.a, however TH				
			feasible if control law CIII, Kla CIII, control law			
			CIVa (including O2/CO2 dynamic equilibrium in			
		-	he produced gas phase jointly with pH control) and Kla CIVa known and validated			
	Constraint	Kia	CIII dilution rate			
	Constraint	onstraint		Tate		
	Manipulable		CIVa light, CO2 addition CIVa			
	inputs					
	I					
	Set-point		CIVa O2 production, CIII [NO3 or NO2, depending			
	1		on control law design] output			
content	Culture		Winogradsky CIII			
	conditions					
	Follow-up		CIII: pH, pO2, NH4+, NO2, NO3, SO4, PO4, O2			
			CO2 gas phase			
			CIVa: pO2, NO3, SO4, PO4			
	Quality control		axeny			
	Duration		1 month preparation + 2 months continuous operation.			
	Control laws validated: CIII-N+ dynamic gas phase C,O and CIVa-C,N					
Objectives/	+gas/liquid dynamic					
outputs						
Pationala	Continuation of the study of the liquid phase closure					
Rationale	Opportunity to initiate additional study of gas phase closure					
Remarks	Equilibrium G-L phases CIII – CIVa to be studied					
Komurko	Validation of O2 toxicity in case of excess from CIVa to CIII					

MEL SSA
\sim

Universitat Autònoma de Barcelona

Document Identification :	Туре	Chrono	Issue	
MPP integration strategy : 2008 recommendations	TN	87.1.2	0	Page : 35 / 84







Document Identification :	Туре	Chrono	Issue	
MPP integration strategy : 2008 recommendations	TN	87.1.2	0	Page : 36 / 84

WP number	4.	WD +	;tla	Closure G phase CIVa-CV		
duration	13 months	WP title		Connection L phase CII-CIII-CIVa		
inputs	Hardware Software Knowledge	CIII y CIVa CV v Interf Interf Spiru Rubr Contt Cpts level	II validatedXIII validatedXIII validated, operational steady stateXIVa refurbished, validatedXV validatedXV validatedXterface L phase CIII-CIVaTBLpiru Harvest. SystemTBLubrum harvest. systemXontrol laws implemented in MPP PLCsTBLpts connected to the MPP supervision system,TBLvel 2 control preliminary architectureutput of WP1+WP2+WP3			
	Constraint	- arp	animal			
content	Manipulable inputs Set-point		dilution rate, light, CII, dilution rate CIII (hydraulic residence time CII), CIVa light O2/CO2 CV			
	Culture conditions		Segers&Verstraete CII			
	Follow-up		CII: NH4+, VFA, SO4, PO4 CIII: pH , pO2 , NH4+, NO2, NO3 , SO4, PO4 CIVa: pO2, NO3, SO4, PO4 , O2, CO2 CV: O2, CO2, contaminants gas phase			
	Quality control		axeny (CIII,			
	Duration		 2 month preparation + 12 months continuous operation/study. (Validation of two control 1 loops (CIII –N and CIVa-C+N) on CIII synthetic media → 6 months Determination of limit behaviors → 6 months) 			
Objectives/ outputs	Control loops validated: CIII(N) and CIVa (C+N)					
Rationale	Logic step after WP1, 2 and 3, progressive closure of the liquid loop, including the dynamic brought by the animals on the gas phase Validation of the results obtained in the past, on new generation hardware					
Remarks	Performance with or without Spiru harvesting This scenario for L phase connection has been performed in the past however with "manually "connected compartments FIRST MILESTONE for L phase connection demonstration					





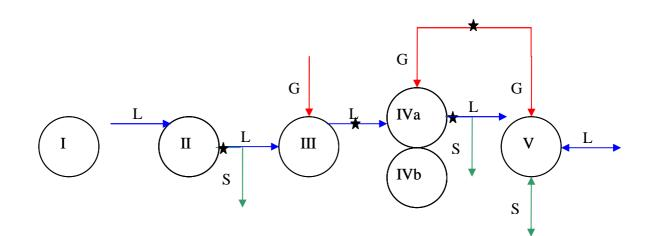
Document Identification :	Туре	Chrono	Issue	
MPP integration strategy : 2008 recommendations	TN	87.1.2	0	Page : 37 / 84

NOTA : the highlighting in yellow identifies the points to be confirmed/discussed with the experts

MELISSA MELISSA	Pilot I	Plant	Univers	IAB sitat Autònoma Barcelona
Document Identification :	Type	Chrono	Issue	

TN

MPP integration strategy : 2008 recommendations



87.1.2

0

Page: 38 / 84





Document Identification :	Туре	Chrono	Issue	
MPP integration strategy : 2008 recommendations	TN	87.1.2	0	Page : 39 / 84

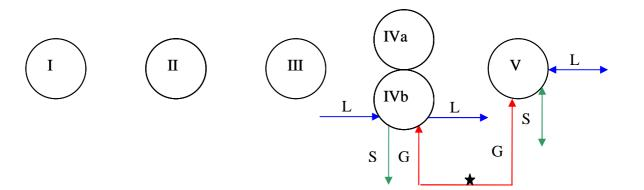
WP number	5.		WP	Closure G phase CIVb-CV			
duration	5 months		title				
	Hardware	СГ	Vb valida	ated, operational steady state	Х		
			validate		Х		
				phase CIVb-CV	TBD		
inputs	Software Control laws			vs implemented in MPP PLCs	Х		
mputs		-		cted to the MPP supervision system, level 2			
			*	iminary architecture			
	Knowledge		ntrol law		TBD		
		Pre	-	v sizing validation (O2 production)			
	Constraint		animal				
	Manipulable		CIVb li	ight, composition and residence time of CIV	b liquid		
	inputs		phase , CIVb light				
	Set-point		concentrations in O ₂ and CO ₂ in CV gas phase				
	Culture		Hoagla	nd for CIVb			
content	conditions						
content	Follow-up			gas phase composition (including hormo			
			-	e), O ₂ , CO ₂ , CV gas phase composition, CIV	b liquid		
			•	omposition (<mark>TBD</mark>)			
	Quality cont	rol	CV				
				iological control CIVb (HPC surfaces, liquid	l phase,		
			roots),				
	Duration		1 month preparation + 4 month study				
Objectives/	Validated co	ntro	$1 \text{ law } \overline{C\Gamma}$	Vb (light, gas phase, NH4+/NO3 ratio)			
outputs							
Rationale				b knowledge and know-how			
Remarks	Necessity of preliminary calculations for gas phase management between the compartments						

NOTA : the highlighting in yellow identifies the points to be confirmed/discussed with the experts

MEL SSA
\sim

Universitat Autònoma de Barcelona

Document Identification :	Туре	Chrono	Issue	
MPP integration strategy : 2008 recommendations	TN	87.1.2	0	Page : 40 / 84





Universitat Autònoma de Barcelona

Document Identification :	Туре	Chrono	Issue	
MPP integration strategy : 2008 recommendations	TN	87.1.2	0	Page : 41 / 84

WP number	6.		Connection L phase CIII-CIVa					
duration	10 months	WP t	1					
duration			Closure G phase CIVa-CV					
	Hardware		validated, operational steady state	Х				
			a refurbished, validated					
			validated, operational steady state					
			validated					
			tterface G phase CIVb-CV					
			terface G phase CIVa-CV					
inputs			Interface L phase CIII-CIVa Interface G phase CIVa – CIII					
			i harvest. system					
	Software		rol laws implemented in MPP PLCs	X				
	Bontware		connected to the MPP supervision system,					
		-	2 control preliminary architecture					
	Knowledge		ut of WP1+WP3+WP5					
		-	liminary sizing validation (O2, CO2)					
	Constraint		animal	•				
	Manipulable	;	CIII dilution rate, O2 in CIII					
	inputs		CIVb liquid phase composition and residence	time				
			CIVa light, CIVb light					
			pH CIVa					
	Set-point		concentrations in O ₂ and CO ₂ in CV gas phase					
	Culture		Winogradsky CIII					
	conditions		Hoagland CIVb					
	Follow-up		CIII: pH, pO2, NH4+, NO2, NO3, SO4,	PO4.02				
			CO2 gas phase CIII	101,02				
			CIVa: liquid phase composition (SO4, PO4,	C, N),				
content			pO2, NO3, SO4, PO4	· ·				
			CIVb: CIVb gas phase composition (in	ncluding				
			hormones if possible)					
			$CV: O_2, CO_2, CV$ gas phase					
			O_2 , CO_2 , CV gas phase composition, CIV	o liquid				
	Quality cont		phase composition (TBD)					
Quality control			Axeny: CII, CIII, CIVa CV					
	microbiological control CIVb (HPC surfaces, liqui							
			phase, roots),	,				
	Duration		1 month preparation and then					
			6 months					
			3 months					
Objectives/	1-Validation	of tw	vo control 1 loops (CIII –N and CIVa- C+N)	on CIII				

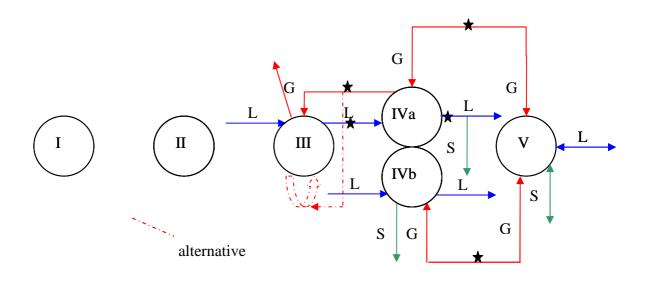




Document Identification :	Туре	Chrono	Issue	
MPP integration strategy : 2008 recommendations	TN	87.1.2	0	Page : 42 / 84

outputs	synthetic media								
	2- Determination of limit behaviors								
	Gaining expertise on process operation, especially on gas phase								
	management								
Rationale	Continuation of the study on gas loop closure								
	To avoid loosing O2 in CIII output gas phase, recirculation of CIII gas								
	phase could be foreseen								
Remarks	Necessity of preliminary calculations for gas phase management between								
	the compartments								
	FIRST MILESTONE For gas loop closure demonstration								

NOTA : the highlighting in yellow identifies the points to be confirmed/discussed with the experts







Document Identification :	Туре	Chrono	Issue	
MPP integration strategy : 2008 recommendations	TN	87.1.2	0	Page : 43 / 84

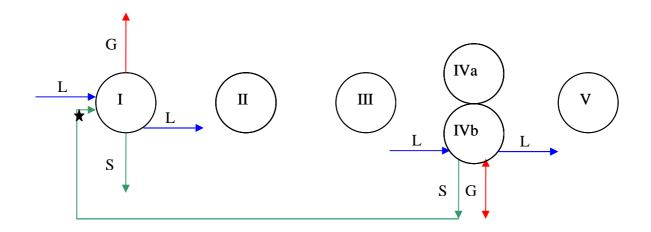




Document Identification :	Туре	Chrono	Issue	
MPP integration strategy : 2008 recommendations	TN	87.1.2	0	Page : 44 / 84

WP number	7.		<u>11-</u>	Connection S phase CIVb-CI				
duration	7 months	WP t	itle	-				
	Hardware		lly characteriz		Х			
			· 1	perational steady state	Х			
		Inter	face S phase C	CIVb-CI				
					TBD			
inputs	Software			emented in MPP PLCs	TBD			
		-		the MPP supervision system,				
			1	iminary architecture	TBD			
	Knowledge		ontrol 1 loop CI (C+N) ontrol law CIVb or output WP5					
		Cont						
	Constraint		Plants metab	oolism/composition				
	Nf 111		CI 1					
	Manipulable		CI residence time					
	inputs		CIVb light	a lution a surressition and maid and	time			
	Cat maint	CIVE Iquit S		solution composition and residence	e time			
	Set-point			1				
content	Culture		Hoagland Cl	lVb				
	conditions			·.· • · ·	· C			
	Follow-up			composition, L output composit	ion, G			
			composition					
	Quality cont	mo1		osition of plants, G phase composition control CIVb (HPC surfaces,				
	Quality contr	IOI	phase, roots)		iiquia			
	Duration		1 /	months study				
		CI		month's study				
Objectives/	Knowledge of			1 loop				
outputs			of CI control	I IOOP IELISSA with MELISSA crops cul	tivated			
Rationale	in controlled		1	ILLISSA WIII MELISSA CIOPS CU	uvaleu			
				f HPCs (1, 2 or 3), the amount of	nlanta			
Remarks	might be diff		availability 0	1 In Cs (1, 2 or 3), the allount of	plants			
	inight of un	cicit						

MELISSA P	ilot	Plant	Univer	JAB sitat Autònoma Barcelona
Document Identification :	Туре	Chrono	Issue	
MPP integration strategy : 2008 recommendations		87.1.2	0	Page : 45 / 84







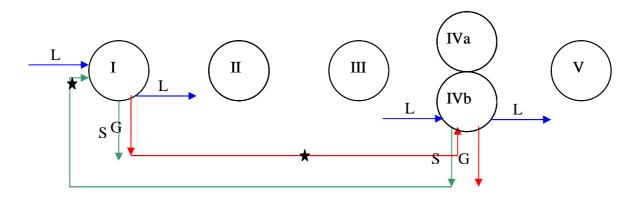
Document Identification :	Туре	Chrono	Issue	
MPP integration strategy : 2008 recommendations	TN	87.1.2	0	Page : 46 / 84

WP number	8.	WD 4	:41.0	Connection S phase CIVb-CI			
duration	7 months	WP t	itte	Connection G phase CI-CIVb			
	Hardware	CIVb Interf	lly characteriz validated, op face S phase C face G phase C	erational steady state IIVb-CI	X X TBD		
inputs	Software	Cpts	connected to	mented in MPP PLCs the MPP supervision system, iminary architecture	TBD TBD		
	Knowledge	Outp					
	Constraint		Plants metab	olism/composition			
	CI residence time CIVb light CIVb liquid solution composition and residence time						
	Set-point		CI [VFA] L	output			
content	Culture conditions		Hoagland CI	Vb			
	Follow-up		composition	composition, L output composit			
	Quality cont	rol		cal control CIVb (HPC surfaces,			
	Duration		1 month + 6	months study			
Objectives/ outputs	Further valid	e on CI outputs lidation of CI control 1 loop in the study of gas phase and solid phase					
Rationale	Logic contir phase manag	uatior ement	n of WP 7 to	gain knowledge and know-how	U		
Remarks	Depending of might be diff	on the ferent	availability of	f HPCs (1, 2 or 3), the amount of closure demonstration	f plants		

MELISSA	MELiss
---------	--------

Universitat Autònoma de Barcelona

Document Identification :	Туре	Chrono	Issue	
MPP integration strategy : 2008 recommendations	TN	87.1.2	0	Page : 47 / 84



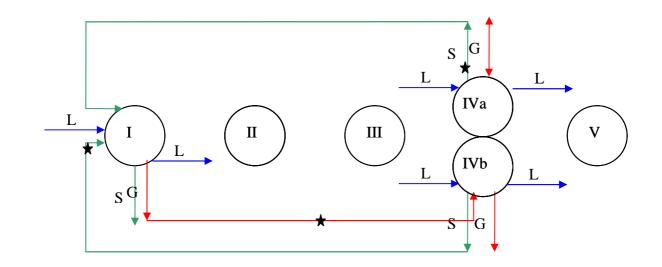




Document Identification :	Туре	Chrono	Issue	
MPP integration strategy : 2008 recommendations	TN	87.1.2	0	Page : 48 / 84

WP number	9.			Connection S phase CIVb-CI and	d CIVa		
duration	4 months	WP t	title	– CI			
duration				Connection G phase CI-CIVb			
	Hardware		Illy characteriz		X		
			· •	perational steady state	Х		
			a in operationa	•	TD D		
			face S phase C		TBD		
• ,			face G phase (TBD		
inputs	C of true no		1. Harvesting s		TDD		
	Software		-	emented in MPP PLCs	TBD		
		-		o the MPP supervision system,			
	Knowledge		ut WP 8	liminary architecture	TBD		
	Kilowieuge	-	iminary sizing validation on Solid phase				
	Constraint	Tien	Plants and algae metabolism/composition				
	Constraint		r runts und u	gue metabolism composition			
	Manipulable	;	CI residence	time			
	inputs	CIVa light and dilution rate, pH					
		CIVb light					
	Set-point		CI [VFA] L	output			
	Culture		Zarrouk for	CIVa			
content	conditions		Hoagland Cl	IVb			
	Follow-up		-	composition, L output composit	tion, G		
			composition				
			-	phase composition, biomass comp			
			_	osition of plants, G phase composit			
	Quality cont	rol	U	ical control CIVb (HPC surfaces,	liquid		
			· · ·), axeny CIVa			
	Duration	~-		months study			
	Knowledge			4.1			
Objectives/			of CI control		6.41		
outputs	-			hase and solid phase (composition	of the		
Rationale			vaste composit	ain knowledge and know-how on C	זי		
Kationale				f HPCs (1, 2 or 3), the amount of			
	might be diff		availability 0	111 CS (1, 2 OI S), une amount OI	plants		
Remarks	U		make some r	preliminary sizing validation to def	ine the		
					me the		
quantities of plants/ algae to be used							

MELISSA P	ilot	Plant	Unive	JAB rsitat Autònoma e Barcelona
Document Identification :	Туре	Chrono	Issue	
MPP integration strategy : 2008 recommendations	TN	87.1.2	0	Page : 49 / 84







Document Identification :	Туре	Chrono	Issue	
MPP integration strategy : 2008 recommendations	TN	87.1.2	0	Page : 50 / 84

WP number	10.			Connection S phase CIVb-CI, C	CIVa –		
duration	6 months	WP t	title	CI and CII-CI			
duration				Connection G phase CI-CIVb			
	Hardware	CI fu	Illy characteriz	zed	Х		
		CII i	n operational s	steady state	Х		
		CIV	CIVb validated, operational steady state				
		CIVa	a in operationa	ll steady state	TBD		
		Inter	face S phase C	CIVb-CI	TBD		
		Inter	face G phase (CIVb-CI			
inputs		Spiru	1. Harvesting s	system			
		R. R	ubrum harvest	ing system			
	Software	Cont	rol laws imple	emented in MPP PLCs	TBD		
		Cpts	connected to	b the MPP supervision system,			
		level	2 control prel	iminary architecture			
	Knowledge		TBD				
		Preli	minary sizing	validation on Solid phase			
	Constraint		Plants and al	gae metabolism/composition			
	1		CI residence time				
	inputs		CII dilution rate and light				
			CIVa light and dilution rate, pH				
			-	composition and residence time of	f liquid		
			solution				
	Set-point		CI [VFA] L	-			
	Culture		-	Verstraete CII			
content	conditions		Zarrouk for				
••••••			Hoagland Cl				
	Follow-up			composition, L output composit	ion, G		
			-	, S composition			
				bhase composition, biomass composition			
			-	phase composition, biomass comp			
				osition of plants, G phase composit			
	Quality cont	rol	0	ical control CIVb (HPC surfaces,	liquid		
				, axeny CII and CIVa	1.2.		
	Duration			months study (TBC, why 5 here a	nd 3 in		
	Vnowlada	on CI	WP9)				
Objectives	Knowledge		outputs	1 loop			
Objectives/ outputs				hase and solid phase (composition	of the		
outputs			aste composit				
Rationale				ain knowledge and know-how on C	ľ		
Rationale				f HPCs (1, 2 or 3), the amount of			
Remarks	might be dif		availability 0	$1 \text{ m} \in S(1, 2 \text{ or } 3), \text{ the amount of } $	Prunto		
i contariko	U U		make some n	reliminary sizing validation to def	ine the		
	It is mandatory to make some preliminary sizing validation to define the						

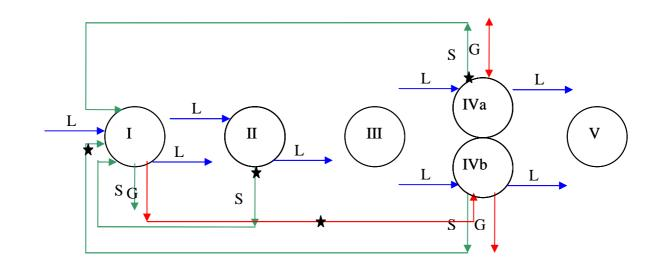




Document Identification :	Туре	Chrono	Issue	
MPP integration strategy : 2008 recommendations	TN	87.1.2	0	Page : 51 / 84

quantities of plants/ algae to be used and to validate that CI can reach a steady state MILESTONE on Solid loop closure demonstration

MELISSA PI	ilot l	Plant	Univer	JAB sitat Autònoma Barcelona
Document Identification :	Туре	Chrono	Issue	
MPP integration strategy : 2008 recommendations	TN	87.1.2	0	Page : 52 / 84







Document Identification :	Туре	Chrono	Issue	
MPP integration strategy : 2008 recommendations	TN	87.1.2	0	Page : 53 / 84

WP number	11.			Connection L phase CI-CII			
duration	9 months	WP t	itle	Connection S phase CIVb-CI			
duration			Connection G phase CI-CIVb				
	Hardware		lly characteriz		X X		
			CII operational steady state				
			CIVb validated, operational steady state				
			face L phase C	• •	TBD		
			Interface S phase CIVb-CI				
			face G phase G				
•	.		brum harvesti		TBD		
inputs	Software		-	emented in MPP PLCs	TBD		
		-		the MPP supervision system,			
	77 1 1			iminary architecture	TDD		
	Knowledge	-	ut WP 8		TBD		
			rol law CII	an of CL and CLL output			
				on of CI and CI L output validation on gas phase and solid			
		phase	• •	valuation on gas phase and solid			
	Constraint	phase		olism/composition			
	Constraint			put composition			
	Manipulable		CI residence time (as a consequence CII dilution rate)				
	inputs		CII light (and agitation?)				
	inputs		CIVb liquid solution composition and residence time,				
		CIVb light					
	Set-point			VFA concentration L output (he	owever		
	1			ave on-line)or CII biomass product			
	Culture		Hoagland Cl	Vb			
content	conditions		U U				
	Follow-up		CI: L input	composition, L output composit	ion, G		
			composition				
			CII: L output	t composition (including VFA), b	iomass		
			composition				
			_	osition of plants, G phase composit			
	Quality cont	rol		cal control CIVb (HPC surfaces,	liquid		
			phase, roots)				
	Duration		1 to 2 months $+$ 7 months study				
				$oop CII(C+N) \rightarrow 1 month$			
Objectives/				haviors \rightarrow 6 month			
outputs	-		idy of L phase				
			of CII control				
Rationale			ogress on study of the liquid loop closure (the last step is				
			on from CI L phase to the rest of the Cpts)				
Remarks			availability o	f HPCs (1, 2 or 3), the amount of	plants		
	might be diff	terent					





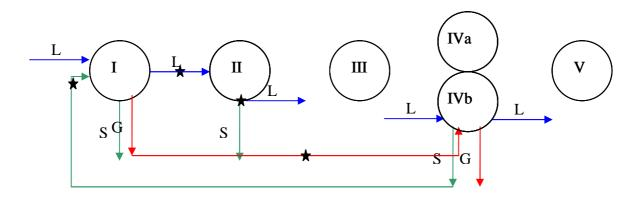
Document Identification :	Туре	Chrono	Issue	
MPP integration strategy : 2008 recommendations	TN	87.1.2	0	Page : 54 / 84

Can be performed with or without R. Rubrum harvesting system
Can be performed after WP8, or 9 depending if opportunity is taken to
have CIVa biomass sent to CI as well.

MELISSA	

Universitat Autònoma de Barcelona

Document Identification :	Туре	Chrono	Issue	
MPP integration strategy : 2008 recommendations	TN	87.1.2	0	Page : 55 / 84







Document Identification :	Туре	Chrono	Issue	
MPP integration strategy : 2008 recommendations	TN	87.1.2	0	Page : 56 / 84

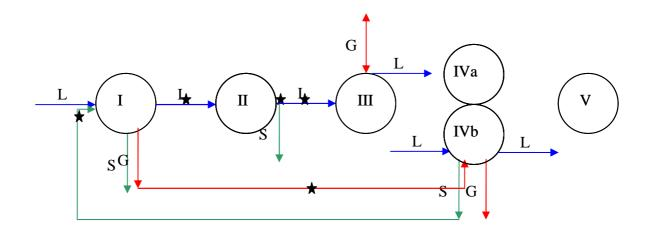
WP number	12.			Connection L phase CI-CII-CIII			
duration	4 months	WP t	itle	Connection S phase CIVb-CI			
uuration				Connection G phase CI-CIVb			
	Hardware		lly characteriz		Х		
			perational ste	•	Х		
			operational ste	•			
				perational steady state			
			-	CI-CII (if any)			
•			face S phase C		TBD		
inputs			face G phase (TDD		
	Coftenano		brum harvesti		TBD		
	Software			emented in MPP PLCs	TBD		
				the MPP supervision system, iminary architecture			
	Knowledge		ut WP 11 and				
	Kilowieuge	-		on of CI and CI L output			
	Constraint	1 un v		polism/composition			
	Constraint			put composition			
	Manipulable			e time (as a consequence CII an	d CIII		
	inputs		dilution rate	· ·			
	1		CII light (an				
			CIII : O2 inp	out (TBC)			
				solution composition and residenc	e time,		
			CIVb light				
	Set-point		CIII [NO3] o	output			
contant	Culture		Hoagland Cl	IVb			
content	conditions						
	Follow-up		CI: L input	composition, L output composit	ion, G		
			composition				
			-	ut composition (including VFA, N	NH4+ ,		
				biomass composition			
			1 1	02, NH4+, NO2, NO3, SO4, PO4			
			CIVD: comp	osition of plants, G phase composit	10n		
	Quality cont	roi		ical control CIVb (HPC surfaces,	nquia		
	Duration		phase, roots), CII and CIII axeny				
		Jation	$1 \text{ month} + 3 \text{ months study}$ ion of Control 1 loop CII(C+N) \rightarrow 1 month				
Objectives/							
outputs		ation of CII limit behaviors \rightarrow 6 month the study of L phase connection					
outputs	-		of CII and CII				
				of the liquid loop closure (the last	step is		
Rationale			om CI L phase to the rest of the Cpts)				
D 1	Depending on the availability of HPCs $(1, 2, \text{ or } 3)$ the amount of plat				plants		
Remarks	might be dif		2		•		



B Universitat Autònoma de Barcelona

Document Identification :	Туре	Chrono	Issue	
MPP integration strategy : 2008 recommendations	TN	87.1.2	0	Page : 57 / 84

Can be performed with or without R. Rubrum harvesting system
Can be performed after WP8, or 9 depending if opportunity is taken to
have CIVa biomass sent to CI as well.







Document Identification :	Туре	Chrono	Issue	
MPP integration strategy : 2008 recommendations	TN	87.1.2	0	Page : 58 / 84

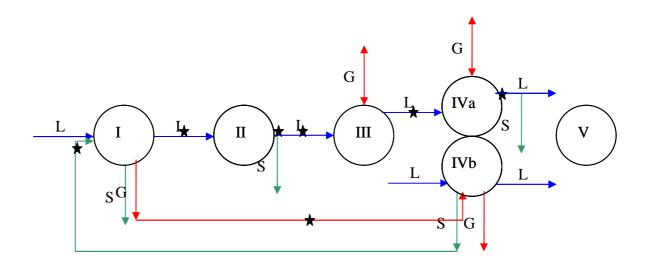
WP number	13.		Connection L phase CI-CII-CIII-CIVa		CIVa		
duration	<mark>4 months</mark>	WP t	itle	Connection S phase CIVb-CI			
duration				Connection G phase CI-CIVb			
	Hardware	CI fully characteriz			Х		
			perational ste	•	Х		
			CIII operational steady state				
			CIVa operational steady state				
				perational steady state			
			CI-CII (if any), CII-CIII (if any),	TBD			
			CIVa (if any)				
inputs			face S phase C				
			face G phase (TDD		
			brum harvesti	• •	TBD		
	Software		1. Harvesting s		TDD		
	Software			emented in MPP PLCs	TBD		
				the MPP supervision system, liminary architecture			
	Knowledge		ut WP 12 and				
	Constraint	Outp					
	Constraint		Plants metabolism/composition CII liquid input composition				
	Manipulable		CI residence time (as a consequence CII and CIII				
	inputs		dilution rate)				
	mputo		CII light (and agitation?)				
			CIII : O2 input (TBC)				
			CIVa : light				
			U	solution composition and residenc	e time,		
			CIVb light	-			
	Set-point		CIVa O2 pro	oduction			
	Culture		Hoagland C	IVb			
content	conditions		0				
	Follow-up		CI: L input	composition, L output composit	ion, G		
	_		composition				
			1	ut composition (including VFA, N	VH4+ ,		
			SO4, PO4), biomass composition				
				02 , NH4+, NO2, NO3, SO4, PO4			
			CIVa: L output composition, biomass composition				
			CIVb: composition of plants, G phase composition				
	Quality cont	rol	U	ical control CIVb (HPC surfaces,	liquid		
), CII, CIII and CIVa axeny			
	Duration			months study			
Objectives/	Demonstrati	on of I	L phase conne	ction over 4 cpts			
outputs							
Rationale	Necessity to progress on study of the liquid loop closure (the last step is						
	the connection from CI L phase to the rest of the Cpts), logic step after						





Document Identification :	Туре	Chrono	Issue	
MPP integration strategy : 2008 recommendations	TN	87.1.2	0	Page : 59 / 84

	WP 12
	Depending on the availability of HPCs (1, 2 or 3), the amount of plants
	might be different
	Can be performed with or without R. Rubrum and Spiru.harvesting
Remarks	system
	Any interest in: having CIVa biomass sent to CI as well? Connecting
	CIVb on L phase?
	SECOND MILESTONE for L phase connection demonstration







Document Identification :	Туре	Chrono	Issue	
MPP integration strategy : 2008 recommendations	TN	87.1.2	0	Page : 60 / 84

WP number	14.		Connection L phase CI-CII-CIII-C		CIVa			
	<mark>6 months</mark>	WP t	itla	Connection S phase CIVb-CI				
duration		vv 1 t	itte	Connection G phase CI-CIVb and - CIII	d CIVa			
	Hardware	CI fu	lly characteriz	zed	Х			
		CII o	perational ste	ady state	Х			
			operational ste	•				
			CIVa operational steady state					
			· •	perational steady state				
			-	CI-CII (if any), CII-CIII (if any),	TBD			
			CIVa (if any)					
			face S phase C					
inputs			-	CIVb-CI and CIVa-CIII	TDD			
			brum harvesti	• •	TBD			
	Software		1. Harvesting s	emented in MPP PLCs	TBD			
	Software				IDD			
		-	connected to the MPP supervision system, 2 control preliminary architecture					
	Knowledge		but WP 13 and WP3					
	linewieuge	1		ng validation on Gas phase				
			nanagement					
	Constraint			oolism/composition				
			CII liquid input composition					
	Manipulable		CI residence time (as a consequence CII and CIII					
	inputs		dilution rate)					
			CII light (and agitation?)					
			CIII : O2 inp	out (TBC)				
			CIVa : light	1				
		CIVb liquid solution composition and residence time,						
	Set-point		CIVb light	oduction, CIVb biomass production				
	-		-					
content	Culture conditions		Hoagland Cl					
	Follow-up			composition I output composit	ion G			
			CI: L input composition, L output composition, G composition					
			CII: L output composition (including VFA, NH4+ ,					
			SO4, PO4), biomass composition					
			CIII: pH, pO2, NH4+, NO2, NO3, SO4, PO4					
			CIVa: L out	put composition, biomass composit	ion			
			CIVb: comp	osition of plants, G phase composit	ion			
	Quality cont	rol	Ŭ	ical control CIVb (HPC surfaces,	liquid			
				, CII, CIII and CIVa axeny				
	Duration			months study				
Objectives/	Further valid	lation	of CIII contro	l law				

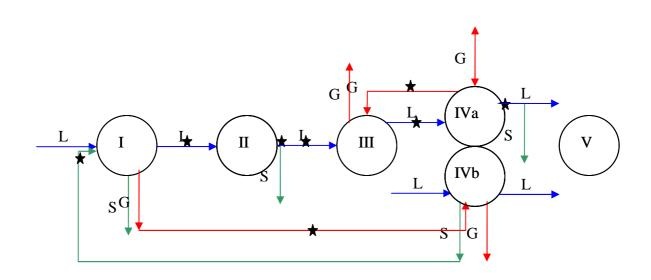
This document is confidential property of the MELiSSA partners and shall not be used, duplicated, modified or Page : transmitted without their authorization Memorandum of Understanding 19071/05/NL/CP



Universitat Autònoma de Barcelona

Document Identification :	Туре	Chrono	Issue	
MPP integration strategy : 2008 recommendations	TN	87.1.2	0	Page : 61 / 84

outputs	Progressive demonstration of the loop robustness
Rationale	Several scenarii have been performed to reach key knowledge on L phase connection, closure of solid loop and gas phase management/loop closure. The scenarii studied previously need to be combined progressively up to maximal closure as foreseen in the MELiSSA Pilot Plant. This WP is the first one in this logic.
Remarks	Depending on the availability of HPCs (1, 2 or 3), the amount of plants might be different Can be performed with or without R. Rubrum and Spiru.harvesting system Any interest in: having CIVa biomass sent to CI as well? Connecting CIVb on L phase?







Document Identification :	Туре	Chrono	Issue	
MPP integration strategy : 2008 recommendations	TN	87.1.2	0	Page : 62 / 84

WP number	15.			Connection L phase CI-CII-CIII-C	CIVa		
	<mark>6 months</mark>			Connection S phase CIVb-CI			
1		WP t	title Connection G phase CI-CIVb and CIU				
duration			– CIII Closure G phase CV-CIVb				
				Closure G phase CV-CIVa			
	Hardware	CI fu	lly characterized				
			perational ste				
		CIII	operational ste	eady state			
			a operational s	•			
			· •	perational steady state			
			-	rational steady state			
			CIVa (if any)	CI-CII (if any), CII-CIII (if any),			
			face S phase C	TIVh-CI			
inputs			-	CIVb-CI, CIVa-CIII, CV-CIVa,			
		CV-0	-				
		R.Ru	ıbrum harvesti	ing system			
		-	piru. Harvesting system				
	Software	Control laws implemented in MPP PLCs TBD					
		-	ts connected to the MPP supervision system,				
	Vacualadaa		el 2 control preliminary architecture				
	Knowledge	Output WP 14 and WP6 Preliminary sizing validation on Gas phase					
			agement	ig vandation on Ous phase			
	Constraint		Animal				
	Manipulable		CI residence time (as a consequence CII and CIII				
	inputs		dilution rate				
			CII light (and				
			CIII : O2 inp CIVa : light				
			CIVa . light CIVb light, liquid solution composition and residence				
			time				
content	Set-point		CIVa O2 pro	oduction, CIVb O2 production			
	Culture		Hoagland CIVb				
	conditions						
	Follow-up		CI: L input composition, L output composition, G				
			composition				
			CII: L output composition (including VFA, NH4+,				
			SO4, PO4), biomass composition				
	CIII: pH, pO2 , NH4+, NO2, NO3, SO4, PO CIVa: L output composition, biomass compo						
					ion		





Document Identification :	Туре	Chrono	Issue	
MPP integration strategy : 2008 recommendations	TN	87.1.2	0	Page : 63 / 84

	Quality control	microbiological control CIVb (HPC surfaces, liquid			
		phase, roots), CII, CIII and CIVa axeny			
		CV			
	Duration	1 month + 5 months study			
Objectives/	Further validation	of CIII control law			
outputs	Progressive demonstration of the loop robustness				
Rationale	See WP 14				
Katioliale	Combination of L phase and G phase loop closure				
	Depending on the	availability of HPCs (1, 2 or 3), the amount of plants			
	might be different				
	Can be performed with or without R. Rubrum and Spiru.harvesting				
Remarks	system				
	Any interest in: having CIVa biomass sent to CI as well? Connecting				
	CIVb on L phase?				
	THIRD MILESTONE for G loop closure demonstration				

MELISS MELISS	A Pilot Pla		JAB sitat Autònoma Barcelona
Document Identification :	Type Chro	no Issue	

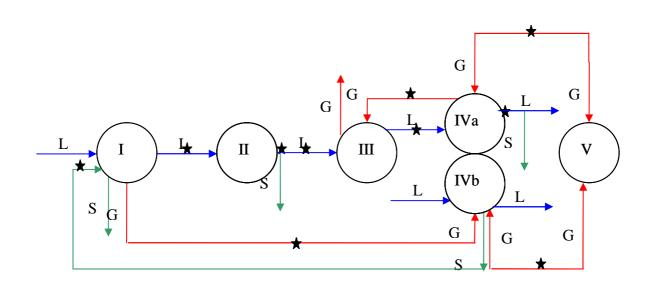
TN

87.1.2

0

MPP integration strategy : 2008 recommendations

Page : 64 / 84







Document Identification :	Туре	Chrono	Issue	
MPP integration strategy : 2008 recommendations	TN	87.1.2	0	Page : 65 / 84

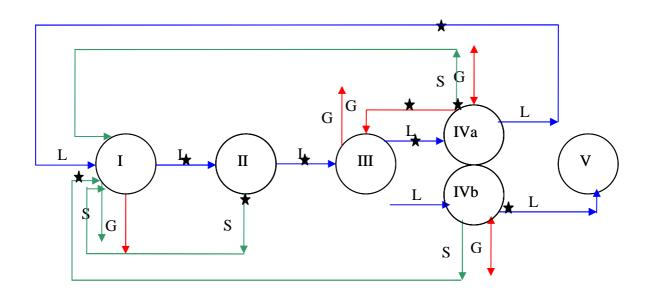
WP number	16.			Connection L phase CI-CII-CIII-C	CIVa			
	15 months			Connection L phase CIVb-CV				
duration		WP t	itle	Connection S phase CIVb-CI, CI	Va-CI,			
uuruuon				CII-CI				
	TT	CLE	11	Connection G phase CIVa – CIII				
	Hardware		lly characteriz					
			perational stead					
			operational s	-				
			b validated, operational steady state					
			erface L phase CI-CII (if any), CII-CIII (if any),					
			I-CIVa (if any), CIVa-CI (if any), CIII-CIVb(if					
		any)						
inputs			face S phase C					
mputo			erface G phase CIVa-CIII					
			Rubrum harvesting system					
	Software		biru. Harvesting systemontrol laws implemented in MPP PLCsTBD					
	Software		-	the MPP supervision system,				
		-		iminary architecture				
	Knowledge		ut WP 16					
	C	Preli	Preliminary sizing validation on Liquid phase					
		mana	anagement					
	Constraint		CI liquid out	tput				
	Manipulable			e time (as a consequence CII an	d CIII			
	inputs		dilution rate					
				d agitation?)				
			CIII : O2 inp CIVa : light					
			CIVa . light					
	Set-point		U	oduction, CIVb L output				
	Culture		Hoagland Cl	-				
	conditions		U					
content	Follow-up			composition, L output composit	ion, G			
				, S composition				
			CII: L output composition (including VFA, NH4+,					
		SO4, PO4), biomass composition CIII: pH, pO2 , NH4+, NO2, NO3, SO4, PO4 CIVa: L output composition, biomass composition						
		CIVb: composition of plants, G phase composition,						
	output composition							
	Quality contr	rol		ical control CIVb (HPC surfaces,	liquid			
	- •		0	, CII, CIII and CIVa axeny	-			
			CV					





Document Identification :	Туре	Chrono	Issue	
MPP integration strategy : 2008 recommendations	TN	87.1.2	0	Page : 66 / 84

	Duration	1 month + 14 months study
Objectives/ outputs	<mark>closure</mark>	of CI control law/performances when increasing L loop stration of the loop robustness
Rationale	New step in liquid	loop closure
Remarks	Depending on the might be different	availability of HPCs (1, 2 or 3), the amount of plants







Document Identification :	Туре	Chrono	Issue	
MPP integration strategy : 2008 recommendations	TN	87.1.2	0	Page : 67 / 84

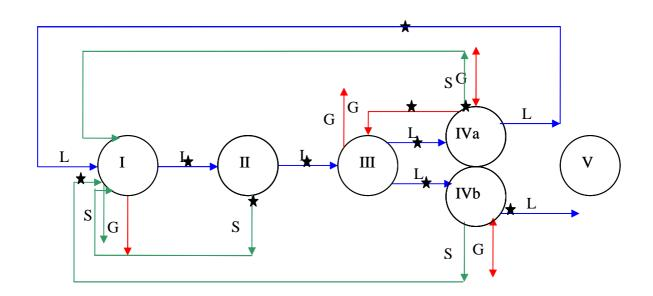
WP number	17.		(Connection L phase CI-CII-CIII	-CIVa-			
	10 months			CIVb				
			(Connection S phase CIVb-CI, CI	Va-CI,			
duration		WP t	itle	CII-CI				
duration				Connection G phase CIVa – CIII				
				Closure G phase CV-CIVb				
				Closure G phase CV-CIVa				
	Hardware		lly characterize					
			perational stead					
			operational stea	-				
			Va operational steady state					
			Vb validated, operational steady state					
			erface L phase CI-CII (if any), CII-CIII (if any),					
			• • • •	CIII-CIVb (if any)				
			face S phase CI					
inputs			erface G phase CIVb-CI, CIVa-CIII, CV-CIVa,					
-			V-CIVb .Rubrum harvesting system					
			1. Harvesting sy					
	Software	-		nented in MPP PLCs	TBD			
	Software		-		IDD			
		Cpts connected to the MPP supervision system, level 2 control preliminary architecture						
	Knowledge		Output WP 15 and WP10					
	Rilowiedge			validation on Liquid phase				
			agement	vandation on Eliquita phase				
	Constraint		TBC					
	Manipulable	;	CI residence	time (as a consequence CII an	d CIII			
	inputs		dilution rate)	· •				
	-		CII light (and	agitation?)				
			CIII : O2 inpu	it (TBC)				
			CIVa : light					
			CIVb light CC	÷				
	Set-point		CIVa O2 prod	luction, CIVb biomass production				
content	Culture							
	conditions							
	Follow-up							
		composition, S composition						
			CII: L output composition (including VFA, NH4+,					
		SO4, PO4), biomass composition CIII: pH, pO2 , NH4+, NO2, NO3, SO4, PO4 CIVa: L output composition, biomass composition,						
			phase composi		<u>.</u>			
			CIVb: compos	sition of plants, G phase composi	tion, L			





Document Identification :	Туре	Chrono	Issue	
MPP integration strategy : 2008 recommendations	TN	87.1.2	0	Page : 68 / 84

		output composition			
	Quality control	microbiological control CIVb (HPC surfaces, liquid			
		phase, roots), CII, CIII and CIVa axeny			
	Duration	1 month + 9 months study			
Objectives/	Further validation of CI control law/performances when increasing L loop				
•	² closure				
outputs	Further validation of CIVb control law				
Rationale	See WP 14				
Kationale	Combination of L	phase and S phase loop closure			
	Depending on the availability of HPCs (1, 2 or 3), the amount of plants				
Remarks	might be different				
	Any interest ending CIVb L output back to CI?				



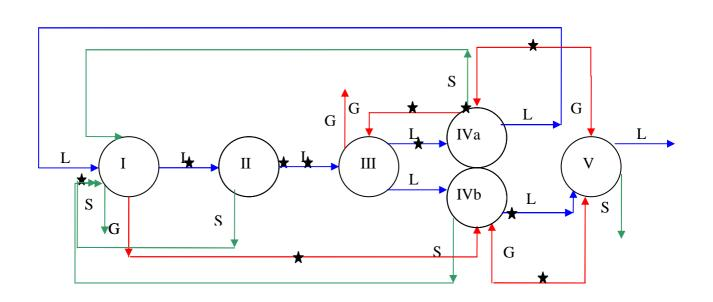




Document Identification :	Туре	Chrono	Issue	
MPP integration strategy : 2008 recommendations	TN	87.1.2	0	Page : 69 / 84

WP number	18.		:u1-	MELiSSA loop demonstration					
duration	34 months	WP t	itle						
	Hardware		ompartments y-state	and interfaces operational and in					
	Software		•	emented in MPP PLCs TBD					
•			-	o the MPP supervision system,					
inputs		-	level 2 control preliminary architecture						
	Knowledge	Outp	utput of all WPs						
		Preli	minary sizir	ng validation on all phases					
		mana	igement						
	Constraint		animal						
	Manipulable	:	CI residence	e time (as a consequence CII and CIII					
	inputs		dilution rate)						
			CII light (and agitation?)						
			CIII : O2 input (TBC)						
			CIVa : light						
	<u> </u>		CIVb light						
	Set-point		CV O2 input						
	Culture								
	conditions								
	Follow-up		-	composition, L output composition, G					
content			1	, S composition					
			1	ut composition (including VFA, NH4+, biomass composition					
				02 , NH4+, NO2, NO3, SO4, PO4					
				put composition, biomass composition, G					
			phase compo						
			1 1	position of plants, G phase composition, L					
			output comp						
			CV: G phase	2					
	Quality cont	rol		ical control CIVb (HPC surfaces, liquid					
), CII, CIII and CIVa axeny, CV					
	Duration		1 month + 9 months to reach steady-state + 24 months						
		<i>,</i> ,•	continuous o	operation					
Objectives/	Full demons	tration	l						
outputs	Combination	ofI	nhaaa Cinhaa	a and S phase loop alcours					
Rationale			ed with the th	e and S phase loop closure					
Remarks	-								
	Any interest	Any interest ending CIVb L output back to CI?							

MELISSA P	ilot	Plant	Unive	JAB rsitat Autònoma e Barcelona
Document Identification :	Туре	Chrono	Issue	
MPP integration strategy : 2008 recommendations	TN	87.1.2	0	Page : 70 / 84







Document Identification :	Туре	Chrono	Issue	
MPP integration strategy : 2008 recommendations	TN	87.1.2	0	Page : 71 / 84

Logic of the integration approach, main guidelines: we start where we have the max knowledge on control issues we use as much as possible CIVb biomass to feed CI we progressively enhance our control knowledge we deal with the availability of hardware

Rk:

additional knowledge on CI may introduce some changes in the WP (depending on the composition of the gas phase....)

additional investigation in sizing simulation may introduce drastic changes

For CIVb liquid output, we have considered only one liquid stream; however, maybe we could separate the liquid nutrient solution from the evapotranspirated water (foreseen to be used (partly or totally)for preparation of animal "potable" water; then should we envisage to feed-back CI with the rest of the available water?

From the preliminary information we have on sizing (e.g. calculations performed within BELISSIMA), we know that most probably, CI liquid output will have to be diluted before being further processed by CII. This may introduce some changes in the WPs scenario

The potential integration of complementary technologies (e.g. Fiber degradation unit) can introduce major changes as well.

Sizing for gas phase management is clearly an issue as today we still miss basic information, like buffer capacities, strategy of storage (e.g do we reach a given composition for each gas stream, so that they can be mixed and used for buffer capacity,....)

MELSSA	



Document Identification :	Туре	Chrono	Issue	
MPP integration strategy : 2008 recommendations	TN	87.1.2	0	Page : 72 / 84

Appendix 2 – Minutes of the meetings held with the experts

Kick-Off meeting (28/05/2008), Progress Meeting (16/07/2008), Final meeting (05/06/2009)

Date : 28-May-08

Meeting place : ESA-ESTEC, room Ef 103

<u>SUBJECT : Kick Off Meeting Consultancy Study for the MPP integration strategy</u>

Attendees :

Company	ESA	MELISSA Pilot Plant	Consultants
Names	C. LASSEUR (CL) B. LAMAZE (BL)	F. GODIA (FG) A. FOSSEN (AF)	Alexander Tikhomirov (AT) Elena Tikhomirova, Mark Kliss (MK) Christian Guizard (CG)

Distribution list : the attendees and the following listed persons

Company	UAB	MELISSA Pilot Plant
Names		Enrique Peiro

Main conclusions :

Approval by all attendees :

Company	ESA	ESA	Consultant	Consultant	Consultant	MPP
Name	C. LASSEUR	B. LAMAZE	M KLISS	A. TIKHOMIROV	C. GUIZARD	F. GODIA A. FOSSEN
Visa						



P Universitat Autònoma de Barcelona

Document Identification :	Туре	Chrono	Issue	
MPP integration strategy : 2008 recommendations	TN	87.1.2	0	Page : 73 / 84

		Acti on #	Resp	Date
Agend	la:			
1.	Signature of the Non Disclosure Agreements			
2.	Tour de table			
3.	Objectives of the study. Final deliverables			
4.	The MELiSSA project: a general overview			
5.	The MELiSSA Pilot Plant: current status and future perspectives			
6.	Integration strategy for the MELiSSA Pilot Plant			
7.	Contractual aspects and practical details concerning the Consultants			
Discus	tion of the integrations strategy for the MPP			
1.				
~	NDA signed by all consultants			
	NDA signed by all consultants Done The objectives of the study were reviewed, with specific mention of the meetings to be performed: follow-up in July, Montreal, during COSPAR, final meeting in Paris, prior to the MYM, by 19-11-08. The date for the meeting in Montreal will be fixed in accordance to the schedule of Cospar program. ChL will make a proposal in this respect. The main deliverable from the study is the report on the integration strategy. Individual reports from each consultant will be prepared, with draft in October 15th, and merging the conclusions by November 19 in Paris. This merged document, with "recommendations for MELiSSA Pilot Plant Integration Strategy" will be presented in the ALS WS in Barcelona, in June 2009, by one of the Consultants.			
	Done The objectives of the study were reviewed, with specific mention of the meetings to be performed: follow-up in July, Montreal, during COSPAR, final meeting in Paris, prior to the MYM, by 19-11-08. The date for the meeting in Montreal will be fixed in accordance to the schedule of Cospar program. ChL will make a proposal in this respect. The main deliverable from the study is the report on the integration strategy. Individual reports from each consultant will be prepared, with draft in October 15th, and merging the conclusions by November 19 in Paris. This merged document, with "recommendations for MELiSSA Pilot Plant Integration Strategy" will be presented in the ALS WS in Barcelona, in June 2009, by one of the			



Universitat Autònoma de Barcelona

B

Document Identification :	Туре	Chrono	Issue	
MPP integration strategy : 2008 recommendations	TN	87.1.2	0	Page : 74 / 84

- MK. System failure analysis: identifica	tion of			
circumstances in the operation of the re-				
of occur would affect severely the oper				
of the loop, also in terms of process. B				
them, install the measures to prevent the				
- MK. Need for a systematic activity in t				
maintenance and calibration of instrum				
- AT. Degree of closure. It is interesting				
how the closure of the system is approx	-			
example with mass balance for each in				
1	0 1			
To be shown in a specific WP of integr				
- CG. Gas phase management is today p	•			
the document (strategy, loop, specific s	separation			
needs)				
Following to these initial points a many details	d diamaging mar			
Following to these initial points, a more detaile				
initiated on various steps of the integration				
mentioned document. This discussion was consid	• 1			
to understand the logic of the complete study, and	• •			
a number of additional remarks. After the discuss	ion, the following			
conclusions were reached:				
- the document on the basis for the integ	ration strategy			
will be completed by ESA and UAB by	••			
overall rationale for the integration.	y providing the			
1 .1 .1	arad whan			
- also, the most important criteria consid proposing each one of the integration s				
described	teps will be			
- it is also important to define in each W	P what are the			
main aspects to analyze and to record p				
to have them completely characterized				
- the complete gas loop in the MPP show				
order to progress in the different gas-p				
among compartments. It is also import				
expected conditions expected in terms				
gases, humidity, partial pressure of ma	in compounds,			
etc.	a far the			
- the last points will provide a better bas				
Consultants to prepare their specific re	commendations			
on the integration strategy				
- it will also be important to review the g				
of the integration activity, and define t	1 · · · ·			
identify if the timeschedule of the WPs				
time gaps for the performance of WP		1		01/6/00
(e.g. ramp-up of compartments). Tw	o, identity	1	ESA/U	21/6/08



Universitat Autònoma de Barcelona

B

Document Identification :	Туре	Chrono	Issue	
MPP integration strategy : 2008 recommendations	TN	87.1.2	0	Page : 75 / 84

	specific milestones along the integration process,		AB	
	enabling to follow-up and report the progressive	2	Consul	15/7/08
	achievements in the integration path.		tants	
		3	ESA	?
		4	FG	?
Action	<u>s:</u>			
1.	ESA and UAB will provide the additional information on the rationale used for the proposed integration steps, in three weeks			
2.	The Consultants will prepare their individual inputs/comments on the integration strategy, to be presented in the second meeting in Montreal			
3.	ChL will propose and coordinate the date for the next meeting in Montreal			
4.	FG will prepare and sent to AT and ChG the proposal for the consultancy contracts			
Enclos	ed information:			
1.	presentations from ESA and UAB regarding points 4 and 5			
	list of mails of all the attendees to the meeting			





Document Identification :	Туре	Chrono	Issue	
MPP integration strategy : 2008 recommendations	TN	87.1.2	0	Page : 76 / 84

Date: 16-July-08

Meeting place : Palais des Congrés, Montreal, Canada

SUBJECT : Second Meeting Consultancy Study for the MPP integration strategy

Attendees :

Company	ESA	MELISSA Pilot Plant	Consultants
Names	C. LASSEUR (CL)	F. GODIA (FG)	Alexander Tikhomirov (AT) Elena Tikhomirova, Mark Kliss (MK) Christian Guizard (CG)

Distribution list : the attendees and the following listed persons

Company	UAB	MELISSA Pilot Plant
Names		Enrique Peiro
		Arnaud Fossen

Main conclusions : Progress of the Consultancy study for the MPP integration strategy

Approval by all attendees :

Company	ESA	Consultant	Consultant	Consultant	MPP
Name	C. LASSEUR	M KLISS	A. TIKHOMIROV	C. GUIZARD	F. GODIA
Visa					



B Universitat Autònoma de Barcelona

Document Identification :	Туре	Chrono	Issue	
MPP integration strategy : 2008 recommendations	TN	87.1.2	0	Page : 77 / 84

Item	Acti on #	Resp	Date
Agenda:			
1. Introduction.			
2. Feed-back from the Consultants in respect to the previous meeting discussion and the document circulated on "MPP Integration Workpackages"			
<u>Purpose of the meeting:</u> Progress Meeting of the consultancy study for the definition of the integration strategy for the MPP			
Discussion:			
C. Guizard provided an analysis of the main gas-vapour fluxes in the MPP, also taking into account the presence of VOC. He pointed out the need to establish a methodology to reach the final integration of the gas phase. First, Collection of basic data: produced and consumed gases and vapors, supplied gases, and interaction between the two groups, gas and vapor composition in each compartment (upper and lower limits, partial pressure, humidity, temperature). Second, mass balance in each compartment. For each compartment we should measure gas-vapor composition, P, T, and then at the outlet we should define what is the required processing of the gas: separation, adsorption, elimination, etc. We also will need to define the monitoring (manual or automated). Third, interaction between compartments, and analysis of the need of buffer tanks in the interface. Also, consider at this point the external gases added to a compartment and their interaction with the rest of the gases. Fourth, consider a central monitoring unit. The presentation provided by C. Guizard is enclosed to these minutes.			
It is also important to consider the type of technologies to be used in the processing part of the gas phase flow between compartments: porous membrane separation, electro dumping, solution diffusion, adsorption-complexation, etc.			
Another important aspect is the elimination of pollutants in the gas phase, that could be solid particles or gas pollutants.			
Compartment IV is basic for gas management, and it should be considered to start from these compartments.			



Universitat Autònoma de Barcelona

B

Document Identification :	Туре	Chrono	Issue	
MPP integration strategy : 2008 recommendations	TN	87.1.2	0	Page : 78 / 84

It can be considered in parallel the work to complete the information on the complete process and the analysis of a specific integration step.		
At this moment of the discussion, M. Kliss brought the point that it is important to decide if the study considers in one side the main gases (CO2, O2), and the rest of pollutants apart. This can be taken as a starting point. There was a general agreement on this approach. Strict control on the elimination of Ethylene was stressed, although some other compounds could be present (hormones, etc.) but probably less important (M. Kliss will consult R. Wheeler on this point) . A. Tikhomirov added that it is also important to consider potential emissions from the construction materials, like cables, plastic, type of stainless steel (more important in the liquid loop). F Gòdia commented that the presence of particles in the gas phase may not be a big problem, since the gas phase is sterilized by filtration.		
The realization of a given integration step will depend also on the knowledge on the data from the compartments and the definition/implementation of the interface technologies.		
M. Kliss reported his progress on the analysis up to step 10. Waste preparation, providing the input to C-I is an important element. Urine should also be considered. In principle we will use NH4 in the C-III. In parallel, a study on the degradation of urea is done. M. Kliss made the point that artificial urea is not the same as human, and that the degradation of urea would also provide a number of side products. M Kliss has a number of questions on the dynamics between compartments. Gas metering, O2, CO2, and also water vapor.		
A. Tikhomirov provided written comments to the proposed integration strategy, that are enclosed to these minutes. A question is raised on the basis of the integration approach, in the sense that the complete integration of the loop should be considered from the beginning The answer to the question, as provided by ESA and UAB, is that before going into the final integration scenario, a number of intermediate partial steps should be tested. However, it is then clear that the conditions tested in one specific test may vary when the final closure scenario will be done. In the wording, it was agreed that the term closure should not be used when working in one particular step. Alternatively, use liquid/gas transfer, etc, but closure only comes at WP18.		



Universitat Autònoma de Barcelona

Document Identification :	Туре	Chrono	Issue	
MPP integration strategy : 2008 recommendations	TN	87.1.2	0	Page : 79 / 84

It was agreed that the integration steps may be changed during the realization of the work.	
It was agreed that step CIVa-CV is strong in the issue of gas separation-purification, as the step CI-gas loop is good for elimination of VOC.	
When preparing the final document, a comprehensive introduction section should be written, where the logics of the integration work is presented, showing the need to progress in the knowledge building on the different steps, in order to reach finally the integration of the complete loop.	
<u>Next steps:</u>	
 C. Guizard will propose an analysis of the gas phase on the integration taking compartment C-IV as the center of it. M Kliss will complete his analysis A. Tikhomirov will do a second analysis Questions and comments should be posed by mail for the group interaction, and in order to prepare a document that would be understand by the people outside of MELiSSA Feed-back at the end of September, considering a telephone meeting 	
Enclosed information:	
 presentation from C. Guizard considerations from A. Tikhomirov 	





Document Identification :	Туре	Chrono	Issue	
MPP integration strategy : 2008 recommendations	TN	87.1.2	0	Page : 80 / 84

Date : 05-June-2009

Meeting place : MPP

SUBJECT : FINAL Meeting Consultancy Study for the MPP integration strategy

Attendees :

Company	ESA	MELISSA Pilot Plant	Consultants
Names	C. LASSEUR (CL)	F. GODIA (FG)	Alexander Tikhomirov (AT)
	B.LAMAZE (BL)	E.PEIRO (EP)	Elena Tikhomirova,
		A.FOSSEN (AF)	Mark Kliss (MK)

Distribution list : the attendees and the following listed persons

Company	UAB	MELISSA Pilot Plant
Names		

Main conclusions : conclusion of the Consultancy study for the MPP integration strategy

Approval by all attendees :

Company	ESA	ESA	Consultant	Consultant	MPP	MPP	MPP
Name	C. LASSEUR	B. LAMAZE	M KLISS	A. TIKHOMIROV	F.GODIA	E.PEIRO	A.FOSSEN
Visa							





Document Identification :	Туре	Chrono	Issue	
MPP integration strategy : 2008 recommendations	TN	87.1.2	0	Page : 81 / 84

Item	Acti on #	Res p	Date
Agenda:			
3. Introduction.			
 Final feed-back from the Consultants in respect to the previous meeting discussion and the document circulated on "MPP Integration Workpackages" 			
<u>Purpose of the meeting:</u> Final Meeting of the consultancy study for t definition of the integration strategy for the MPP	he		
Discussion:			
1- Work Packages from the Integration strategy were reviewed of by one, taking into considerations the comments provided by t experts			
 WP1 Gas phase composition was raised as a critical issue by MK: how trace, monitor, control, eliminate undesirable chemicals? CL clarified that the knowledge gained in the frame of the BIORA study on this aspect is rather limited, as the experiment was of she duration; HEPA filters were used to avoid microbiologic contamination. Ep emphasized the possibility to use a specific ammonia probe on top more standard commercially available sensors. The strategy agreed for this WP is the removal of contaminants, in ord to focus on hydrodynamics aspects of O2/CO2 exchanges. Advanta shall be taken from the performance of this WP to collect data on g phase composition (e.g. use of sampling ceramics). FG stressed the various steps of the WP.: installation of CV in its roo characterization of gas flows from to CIVa, definition of 3 gas loo (internal to CV, internal to CIVa, exchange loop), contaminants remove most probably in each internal gas loop, using technologies selected from a bibliographic review. 	AT ort cal of ler ge gas m, ps /al		
WP2 It was emphasized that residual VFAs from CI (i.e. to avoid wash-out CII) will be present in CIII. CIII should however be maintained autotrophy regime. A proper characterization of CIII biomass should obtained thanks to the analysis of biomass collected from C	in be		



P Universitat Autònoma de Barcelona

Document Identification :	Туре	Chrono	Issue	
MPP integration strategy : 2008 recommendations	TN	87.1.2	0	Page : 82 / 84

backwashing phases. This WP shall take into account as an input, the data available and to be		
collected on the VFA concentration at CI output. CII shall then be fed with a synthetic media mimicking, as close as possible, CI composition.		
A direct connection of CI to CII is today considered as too risky for CII operation		
WP3		
No specific remarks		
WP4 Process dynamics was emphasized. The need of R. Rubrum harvesting was stressed		
WP5		
Experts are considering as critical the issue linked to O2/CO2 buffering/separation. Dynamics of the process are considered more cirtical than with CIVa. Gas flows measurement might be an issue, depending on the flow range. Measurement technologies shall be studied. It was recommended to perform a simulation case with SHERPA on control aspects.		
WP6 Due to the numerous dynamics aspects of this WP, a simulation with Sherpa on control aspects was recommended		
WP7		
The supply origins shall be clarified. It was recommended to perform this WP with a mixture of plants. The availability of Higher Plant Chambers was raised as a critical issue.		
WP 8, 9 and 10		
The strategy for these three workpackages was stressed as depending on CI gas phase composition, today not know with appropriate accuracy. The loss of water during harvesting phases was emphasized as potentially critical.		
Depending on the availability of one or several HPCs, it was considered more appropriate to use a mix of plants for these WPs. MK stressed the impact of the knowledge gained along the performance of the various WPs on the definition of demonstration objectives (e.g. reliability/stability of the loop versus loop closure/mass balance).		
Other WPs		
It was considered by the experts as very difficult and not accurate to assess in detail the following WPs as their definition/performance is		





Document Identification :	Туре	Chrono	Issue	
MPP integration strategy : 2008 recommendations	TN	87.1.2	0	Page : 83 / 84

 2- additional overall recommendations To keep the MPP Integration Strategy as a useful MPP management document, it was decided to: maintain an updated overall document and an associated planning under Microsoft Project create additional individual documents, for each WP, defining in more details the steps of the WP, and corresponding test plans defining/anticipating as much as possible the needs of interfaces (hardware, software, knowledge). In terms of hardware, some interfaces were stressed as critical: R. Rubrum harvesting, A. Platensis harvesting, additional Higher Plants Chambers. Their unavailability could jeopardize the performance of the WPs. The time needed for the integration should be taken into account in the overall integration planning. Knowledge needs should be even more anticipated, as time to acquire knowledge is usually higher than hardware procurement time. For the overall integration strategy document, it was strongly recommended, for each WP: to identify clearly, the external supplies to identify more accurately ancillary equipment (e.g. Waste Preparation Unit) to use a more accurate wording, e.g. closure, partial closure, connection Experts recommended that communication about the MPP integration status shall not be driven by conferences but by major outputs preliminary identified. Their last recommendation was to organize the MPP integration strategy assessment on a regular basis, e.g. every 2 years. Next steps: Issue the final report of the consultancy study Update the overall MPP integration strategy and associated planning according to the recommendations 	strongly dependent on knowledge acquired during previous WPs (i.e 1to 10).		
 document, it was decided to: maintain an updated overall document and an associated planning under Microsoft Project create additional individual documents, for each WP, defining in more details the steps of the WP, and corresponding test plans defining/anticipating as much as possible the needs of interfaces (hardware, software, knowledge). In terms of hardware, some interfaces were stressed as critical: R. Rubrum harvesting, A. Platensis harvesting, additional Higher Plants Chambers. Their unavailability could jeopardize the performance of the WPs. The time needed for the integration should be taken into account in the overall integration planning. Knowledge needs should be even more anticipated, as time to acquire knowledge is usually higher than hardware procurement time. For the overall integration strategy document, it was strongly recommended, for each WP: to identify clearly, the external supplies to identify more accurately ancillary equipment (e.g. Waste Preparation Unit) to use a more accurate wording, e.g. closure, partial closure, connection Experts recommended that communication about the MPP integration strategy assessment on a regular basis, e.g. every 2 years. Next steps: Issue the final report of the consultancy study Update the overall MPP integration strategy and associated 	2- additional overall recommendations		
 status shall not be driven by conferences but by major outputs preliminary identified. Their last recommendation was to organize the MPP integration strategy assessment on a regular basis, e.g. every 2 years. Next steps: Issue the final report of the consultancy study Update the overall MPP integration strategy and associated 	 document, it was decided to: maintain an updated overall document and an associated planning under Microsoft Project create additional individual documents, for each WP, defining in more details the steps of the WP, and corresponding test plans defining/anticipating as much as possible the needs of interfaces (hardware, software, knowledge). In terms of hardware, some interfaces were stressed as critical: R. Rubrum harvesting, A. Platensis harvesting, additional Higher Plants Chambers. Their unavailability could jeopardize the performance of the WPs. The time needed for the integration should be taken into account in the overall integration planning. Knowledge needs should be even more anticipated, as time to acquire knowledge is usually higher than hardware procurement time. For the overall integration strategy document, it was strongly recommended, for each WP: to identify clearly, the external supplies to identify more accurately ancillary equipment (e.g. Waste Preparation Unit) to use a more accurate wording, e.g. closure, partial closure, 		
 Issue the final report of the consultancy study Update the overall MPP integration strategy and associated 	status shall not be driven by conferences but by major outputs preliminary identified. Their last recommendation was to organize the MPP integration strategy		
- Update the overall MPP integration strategy and associated	Next steps:		
	- Update the overall MPP integration strategy and associated		





Document Identification :	Туре	Chrono	Issue	
MPP integration strategy : 2008 recommendations	TN	87.1.2	0	Page : 84 / 84