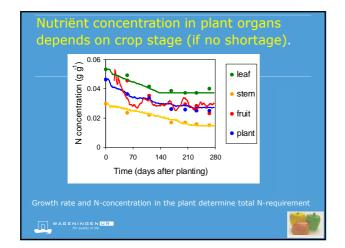



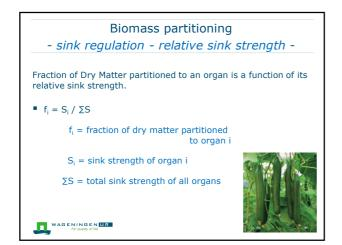
## Nutrient demand ≠ Water demand

- Water demand mainly determined by transpiration rate
- Nutrient demand mainly determined by growth rate and required organ concentrations (depend on organ developmental stage)

For quality of Me









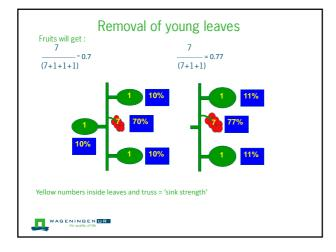
 More sugars will be partitioned to the fruits (as ratio fruits: leaves is higher)

But:

WAGENINGENUR For quality of life

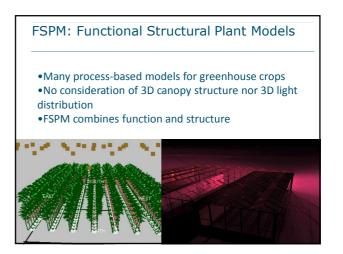
• Less leaf area (LAI) and therefore perhaps less growth and yield

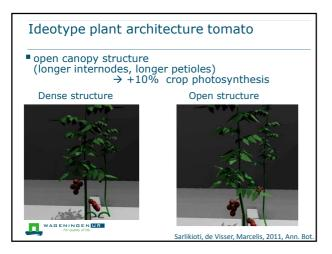




| Treatment  | indic | DW <sub>total</sub><br>(kg m <sup>.2</sup> ) | F <sub>fruits</sub> | LAI <sub>av</sub><br>(m² m²) |  |
|------------|-------|--|---------------------|------------------------------|--|
| Control    | 2.93  | 4.26   | 0.69                | 2.48                         |  |
| 1 out of 6 | 2.90  | 4.08   | 0.71                | 2.06                         |  |
| 1 out of 3 | 2.79  | 3.79   | 0.74                | 1.63                         |  |

| Treatment  | DW <sub>fruit</sub><br>(kg m <sup>.2</sup> ) | DW <sub>total</sub><br>(kg m <sup>-2</sup> ) | F <sub>fruits</sub> | LAI <sub>av</sub><br>(m² m²) |  |
|------------|--|--|---------------------|------------------------------|--|
| Control    | 2.92   | 4.25   | 0.69                | 2.41                         |  |
| 1 out of 6 | 3.01   | 4.24   | 0.71                | 2.38                         |  |
| 1 out of 3 | 3.11   | 4.22   | 0.74                | 2.33                         |  |





## Conclusions

For quality of life

- Plant development mainly driven by temperature
- Plant morphology and therefore growth strongly influenced by light spectrum
- Mechanistic models important tools for scenario analysis and integrating knowledge



