




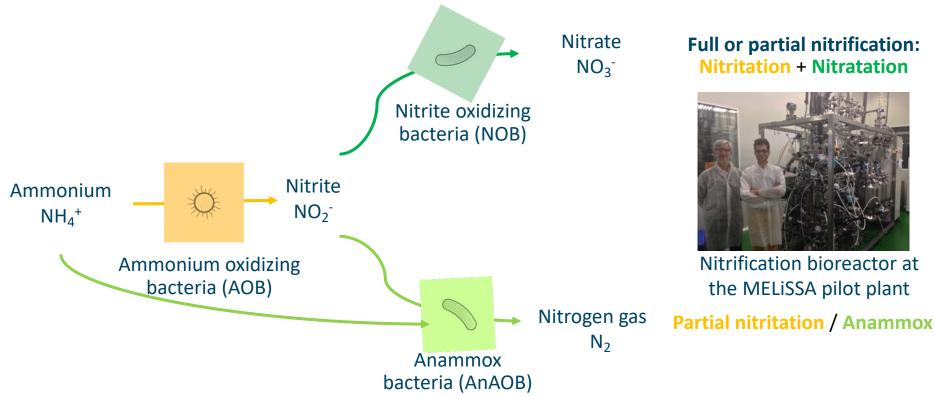
# Nitrify to support life: MELiSSA's development path of an essential process



#### Siegfried Vlaeminck &

Spiller, M., Van Malderen, V., Xie, Y., Alloul, A., Udert, K., Faust, V., Crain, G., Demey, D., Leroy, B., Wattiez, R., Sachdeva, N., Dussap, C.-G., Poughon, L., Creuly, C., Gòdia, F., Peiro, E., Arnau, C., Ciurans Molist, C., Barys, J., De Paepe, J., Al-Saadi, A., Boon, N., Rabaey, K., Ganigué, R., Clauwaert, P., Lindeboom, R.E.F., Suters, R., Giurgiu, R.M., Smets, I., Rummens, K., Gerbi, O., Fiani, P., Leys, N., Mastroleo, F., Lamaze, B., Paille, C., Lasseur, C.

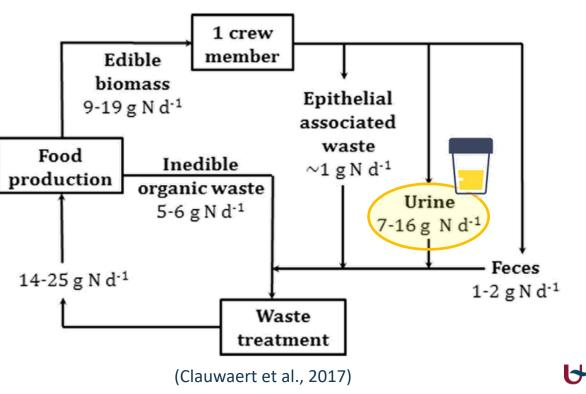
#### **Nitrification-based, or more accurately nitritation-based processes** start from the aerobic oxidation by autotrophic bacteria:





### Nitrogen in Space? -> Urine

**Urine** as major N flow: 50-64% in closed system with food production



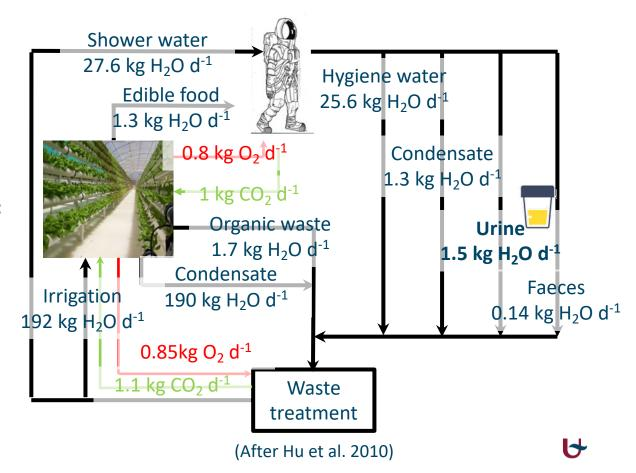
### Urine in Space? -> Nitrogen, but also water

#### Short missions:

- Yellow water: Urine + flush water
   → around half of the water flow
- **Condensate:** Respiration and transpiration crew

#### Additional flows in longer missions:

- Sabatier water: From CO<sub>2</sub> removal
- **Grey** water from hygiene activities (e.g. shower)
- Black water (from toilet flush)
- **Transpiration** water (food production with plant)
- **Grey** water from service activities (laundry, dish-washer, etc.)



#### Water recovery from urine at the International Space Station (ISS)

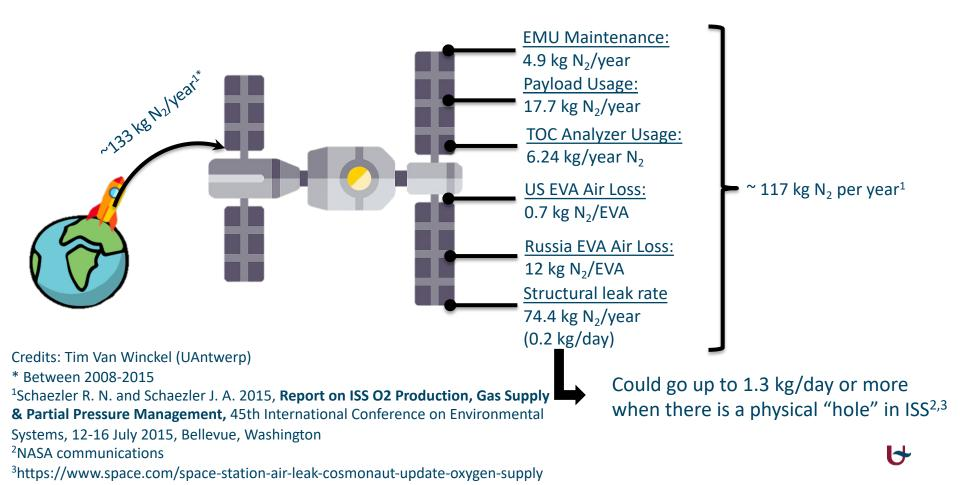


Racks for the ISS water recovery system (Carter et al. 2011)

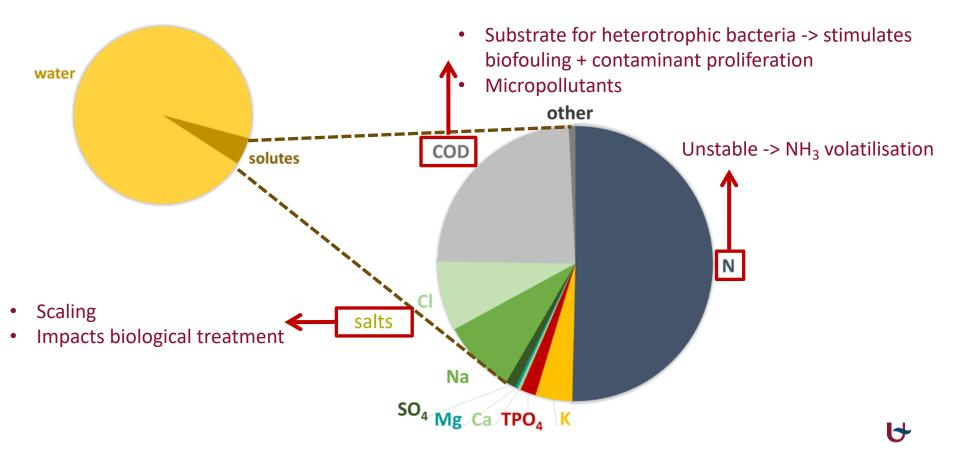
Belgian astronaut Frank De Winne repairing the Urine Processor Assembly (UPA)

Frank De Winne: 'In Space, we drink the same coffee every day'

#### Needs for N<sub>2</sub> as neutral gas for pressurization and main artificial atmosphere constituent

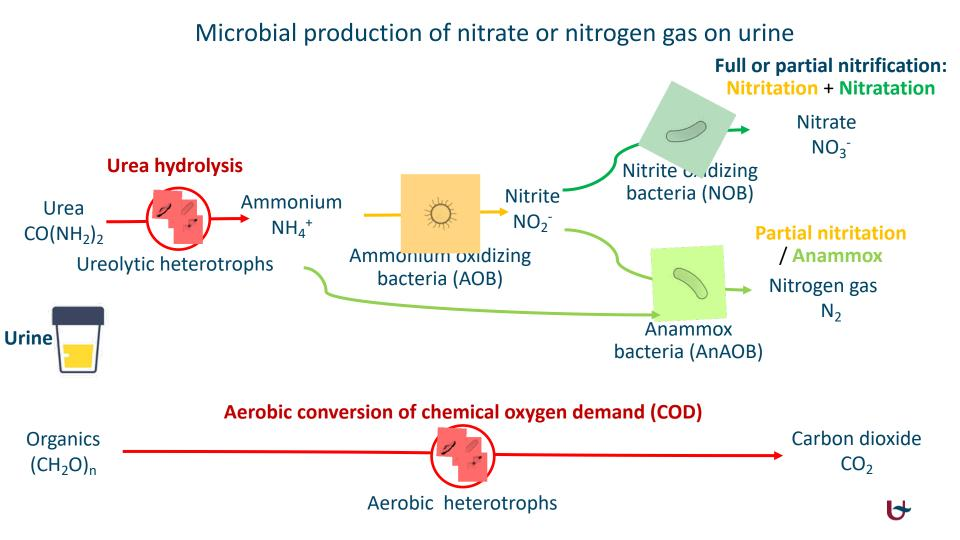


# Challenges for urine treatment



#### Solutions based on biological oxidation of nitrogen and organics (No suitable other technologies for N conversion available)

	Goals for treatment of urine (and/or MELiSSA effluent from CI or CII)		ogen process: ting product(s)
		Full nitrification: NO <sub>3</sub> <sup>-</sup> Partial nitrification: NH <sub>4</sub> <sup>+</sup> and NO <sub>3</sub> <sup>-</sup>	Nitrification/denitrification, nitritation/denitritation, or partial nitritation/anammox: N <sub>2</sub>
	<ul> <li>Stabilization to mitigate risks:</li> <li>Controlled ureolysis and pH -&gt; Avoids NH<sub>3</sub> volatilization</li> <li>Removal of organics -&gt; Prevents biofouling &amp; removes carbonaceous biological oxygen demand</li> </ul>	Yes	Yes
	Enable subsequent <b>water recovery</b> with reverse osmosis (without NH <sub>4</sub> <sup>+</sup> )	Yes (for full nitrification)	Yes
	<b>Production</b> of N <sub>2</sub> as <b>neutral gas</b> to pressurize and compensate losses and leaks	No	Yes
(Credits: De Paepe)	Production of <b>liquid fertilizer</b> for food production (plants, microalgae), containing macro- and micronutrients	Yes	No



### **Urine nitrification stoichiometry**

- Assumptions:
- ons: Urine: ~1 g COD/g N -> equivalent to ~0.22 mol acetic acid/mol N
  - Only aerobic COD conversion (no denitrification)
  - Aerobic COD conversion at 21-days mean cell retention time (sludge age)
- **Stoichiometries:** Nitrification: ~96% N recovered as nitrate (~4% present in biomass)
  - PN/A: ~86% N recovered as nitrogen gas (~11% as nitrate; ~3% present in biomass)
  - ~half of CO<sub>2</sub> production from urea; ~half of CO<sub>2</sub> production from COD

Process	Stoichiometry
Ureolysis	$0.5 \text{ CO(NH}_2)_2 + 0.5 \text{ H}_2\text{O} + \text{H}^+ \rightarrow \text{NH}_4^+ + 0.5 \text{ CO}_2$
C conversion	0.22 CH <sub>3</sub> COOH + 0.016 NH <sub>4</sub> <sup>+</sup> + 0.36 O <sub>2</sub> → 0.016 C <sub>5</sub> H <sub>7</sub> O <sub>2</sub> N + 0.36 CO <sub>2</sub> + 0.016 H <sup>+</sup> + 0.41 H <sub>2</sub> O
Nitrification	$0.98 \text{ NH}_4^+ + 1.83 \text{ O}_2 + 0.1 \text{ CO}_2 \rightarrow 0.96 \text{ NO}_3^- + 0.02 \text{ C}_5 \text{H}_7 \text{O}_2 \text{N} + 2.05 \text{ H}^+ + 0.82 \text{ H}_2 \text{O}_2 \text{O}_$
Partial nitritation/ anammox (PN/A)	0.98 NH <sub>4</sub> <sup>+</sup> + 0.78 O <sub>2</sub> + 0.08 CO <sub>2</sub> → 0.43 N <sub>2</sub> + 0.11 NO <sub>3</sub> <sup>-</sup> + 0.016 C <sub>5</sub> H <sub>7</sub> O <sub>2</sub> N + 1.1 H <sup>+</sup> + 1.36 H <sub>2</sub> O
Ureolysis, Nitrification & C conversion	0.5 CO(NH <sub>2</sub> ) <sub>2</sub> + 0.22 CH <sub>3</sub> COOH + 2.18 O <sub>2</sub> → 0.96 NO <sub>3</sub> <sup>-</sup> + 0.036 C <sub>5</sub> H <sub>7</sub> O <sub>2</sub> N + 0.76 CO <sub>2</sub> + 1.06 H <sup>+</sup> + 0.73 H <sub>2</sub> O
Ureolysis, PN/A & C conversion	0.5 CO(NH <sub>2</sub> ) <sub>2</sub> + 0.22 CH <sub>3</sub> COOH + 1.14 O <sub>2</sub> → 0.43 N <sub>2</sub> + 0.11 NO <sub>3</sub> <sup>-</sup> + 0.032 C <sub>5</sub> H <sub>7</sub> O <sub>2</sub> N + 0.78 CO <sub>2</sub> + 0.11 H <sup>+</sup> + 1.26 H <sub>2</sub> O

#### Preliminary nitrification dimensioning and input

- 9.6 g N/crew member/d in urine
- Volume nitrification or PN/A unit, conservatively assuming 0.4 g N/L/d:
  - ca. 24 L active reactor volume/crew member
  - ca. 96 L reactor+instrumentation/crew member
- Oxygen demand: Majority for N conversion
- Sludge production: Similar for N and COD conversion
- Base demand: only for full nitrification (~1 mol OH<sup>-</sup>/mol N)

Numbers for 1 crew member	Oxyg	en require	d	NaOH	Sludg	e produced	
	For N	For COD	Total	required	From N	From COD Tot	tal
	g O²/d	g O²/d	g O2/d	g/d	g TSS/d	g TSS/d <b>g/</b>	/d
Full nitrification (~100% NO <sup>3</sup> )	40	8	3 <b>48</b>	29	2.0	1.6 <b>3</b>	3.6
Partial nitrification $(\sim 50\% \text{ NO}^3; \sim 50\% \text{ NH}^4)$	20	8	3 <b>28</b>	0	1.0	1.6 <b>2</b>	2.6
Partial nitritation/anammox (~86% N <sup>2</sup> ; ~11% NO <sup>3</sup> )	17	8	3 <b>25</b>	0	1.6	1.6 <b>3</b>	3.2

# Urine nitrification: The MELiSSA strategy towards demonstration in Space



Open and dynamic -> 'natural' selection

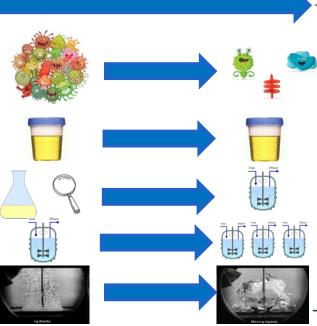
Synthetic: Progressively increasing complexity

Flask incubation and process characterization

Bioreactor

1 g

Radiation protected (magnetic field)





Defined and thus biosafe -> 'manmade' selection

Real: Full complexity (organics, salts, micropollutants) Reactor operation, modelling, automation, control Fully integrated treatment pipeline

Reduced gravity (< 1 g) -> gas/liquid mass transfer challenges

Higher solar and cosmic radiation
-> effects on biology (including crew)

+ Further **decision making and optimization** based on **ALiSSE** (advanced life support system evaluator) **criteria:** mass and energy requirements, reliability, and crew time and safety

# Conclusions on type of matrix and microbial community

- Development maturity **nitrification > ureolysis > COD conversion > partial nitritation/anammox**
- Development maturity with **open** communities **> defined** communities

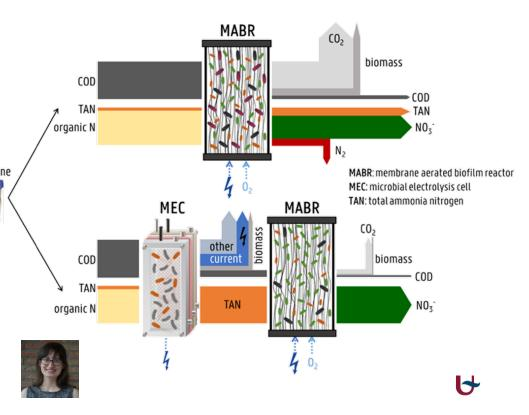
Process	Medium			Community	
	NH₄ <sup>+</sup> w/o COD	Synthetic urine	Real urine	Open	Defined
Nitrification	+++				+++
			+++	+++	
		++	++		++
Ureolysis			+++	+++	
		++	++		++
COD conversion			+++	+++	
		+	+		+
Partial nitritation/anammox		In prep	In prep	In prep	

Key achievements open communities:

- Demonstrated at salinities of undiluted urine with open community (Coppens et al., 2016)
- pH control:
  - Full nitrification: Chemical OH<sup>-</sup> addition (a.o. Coppens et al., 2016)
  - Full nitrification: Electrochemical OH<sup>-</sup> addition (PhD De Paepe, 2020)
  - Partial nitrification: pH-based feeding, no OH<sup>-</sup> addition (POMP Faust)
- Particle-free effluent through use of membrane bioreactors (microfiltration Coppens et al., 2016; ultrafiltration De Paepe et al., 2018)
- Bubbleless aeration: membrane-aerated biofilm reactor on real urine (De Paepe et al., 2020b)

# Urine nitrification in a membrane-aerated biofilm reactor (MABR), with or without COD pretreatment

- MABR -> Microgravity compatible aeration for nitrification
- ✓ Optional pre-removal of COD in a microbial electrolysis cell (MEC)
- ✓ Full nitrification with closed N balance when MABR was operated on MEC-treated urine
- ✓ Partial nitrification (70-75%) and ~20% N loss directly operated on raw urine (denitrification)
- ✓MEC:
  - ✓ prevents denitrification in highly loaded
     MABR → full N recovery
  - $\checkmark$  No oxygen demand for COD removal
  - ✓ Oxidation of organics generates current → energy recovery



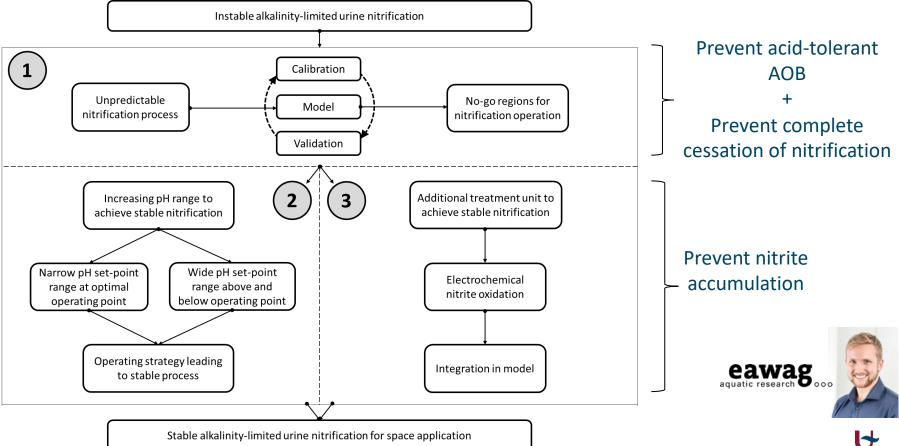
#### Partial vs. full nitrification

	Partial nitrification (endogenous alkalinity only)	(ei	Full nitrification ndogenous + exogenous alkalinity)
Pro	duces an ammonium-nitrate fertilizer	Pro	oduces a nitrate fertilizer
⊕ ⊕	50% less oxygen No base addition	Ð	Process stability
Θ	Process stability (nitrite, acid-tolerant AOB)	Θ Θ	Oxygen consumption Base addition

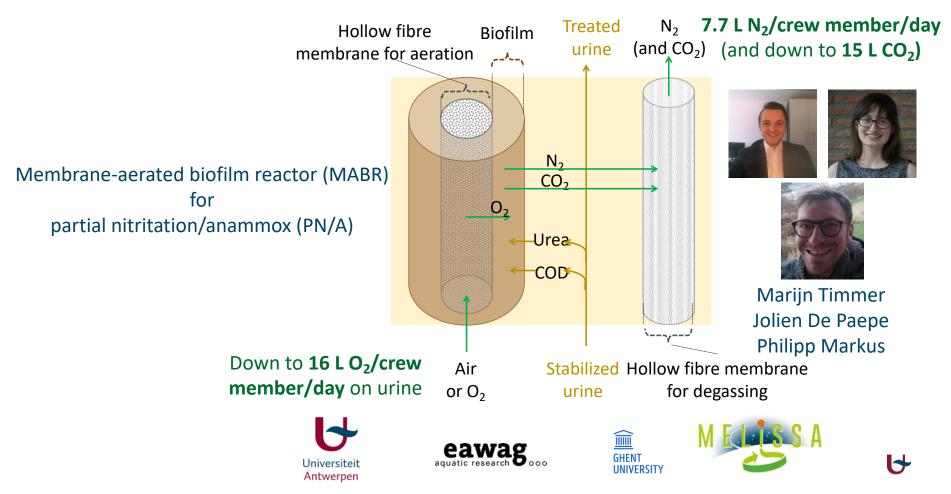


-> See presentation Valentin Faust

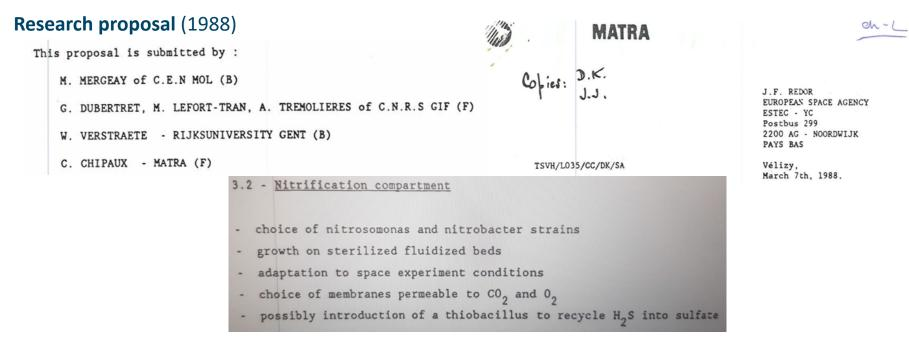
#### Control and modelling for stable partial nitrification



## First exploration on N<sub>2</sub> production from urine in the project Nitrogenisor



# A defined nitrifier community: Once upon a time... (1/2)



**MELISSA concept** (1988): Mergeay M., Verstraete W., Dubertret G., Lefort-Tran M., Chipaux C., Binot R.A. (1988) "MELISSA" - A micro-organism-based model for "CELSS" development. Proceedings of the 3<sup>rd</sup> European Symposium on Space Thermal Control and Life Support Systems, Noordwijk (The Netherlands) (ESA SP-288), p.65-69.

#### A defined nitrifier community: Once upon a time... (2/2)

**MELISSA technical note 1** (1989): <u>Nitritation</u> :  $NH_4^+ + 1.5 \circ_2 \longrightarrow 2 H^+ + H_2 \circ + N \circ_2^- + 58-81$  kcal <u>Nitrosomonas</u> <u>Nitratation</u> :  $N \circ_2^- + 0.5 \circ_2 \longrightarrow N \circ_3^- + 15-21$  kcal <u>Theoretical trade off between proposed microorganisms and alternative microorgani</u> Nitrification can theoretically be performed by a lot of microorganisms. Nitritation : Nitrosomonas, Nitrocystis, Nitrospira, Nitrosolobus, Nitrosoglea...

<u>Nitratation</u> : <u>Nitrobacter</u>, <u>Nitrococcus</u>, <u>Nitrospina</u>, <u>Nitrocystis</u>, <u>Bactoderma</u>, Microderma....

But, <u>Nitrosomonas</u> and <u>Nitrobacter</u> usually grow alone. Moreover, these 2 microorganisms have the higher specific rates for nitrates production. <u>Nitrosomor</u> is believed to be the dominant genus of the ammonia-oxidising bacteria in all habitats except for some soils. According to WALKER (21) this genus is most commonly associated with sewage or manured agricultural <u>la</u> nd, while BELSER and SCHMIDT (22) found it to be a major genus in a sewage effluent. On the other hand, <u>Nitrobacter</u> appears to be the dominant, if not the only, genus of nitrite oxidisers in terrestrial and freshwater habitats. 30+ years later: *Nitrosomonas europaea* and *Nitrobacter winogradskyi* are corroborated to be very suitable nitrifiers for MELiSSA

#### Key achievements defined communities

With focus on the nitrifiers:

- Predictive **modeling** available for nitrification (Cruvellier et al., 2016)
- Very high volumetric conversion rates for nitrification: 1.7-2.5 g N/L/d (100-54% efficiency) (Cruvellier et al., 2017)
- Deep proteomic understanding of salt effects on nitrification (Ilgrande et al., 2018)
- Reactor operation demonstrated at salinity of undiluted urine for nitrification (Christiaens et al., 2019)

#### With focus on the heterotrophic bacteria (ureolysis; COD conversion):

- Selection of ureolytic, salt-tolerant heterotrophs with batch tests (Ilgrande et al., 2018)
- First reactor treatment of real urine achieved with defined nitrifiers (Christiaens et al., 2019)
- Finetuned selection of ureolytic, COD-degrading heterotrophs with batch tests, and first reactor treatment with synthetic urine (POMP Barys –> Marcel Vilaplana, MPP)

#### Overview heterotrophs for ureolysis and COD conversion

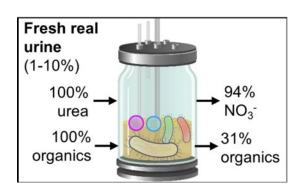
Project/test	Heterotrophs	COD removal	Comments
UNICUM (Chiara Ilgrande; Marlies Christiaens)	Cupriavidus necator Vibrio campbellii Comamonas testosteroni <b>Pseudomonas fluorescens</b> Acidovorax delafieldii <u>Delftia acidovorans</u>	Insufficient	<ul> <li>All strains screened in batch: Combination of <i>C.</i> <i>necator</i> and <i>V. campbellii</i> with nitrifiers did not work (<i>C. testosteroni</i> yielded incomplete nitrification)</li> <li>Bold: introduced to the reactor</li> <li>Bold &amp; underlined: dominant in the reactor</li> </ul>
POMP Barys -> Marcel Vilaplana	Cupriavidus necator Comamonas testosteroni Pseudomonas fluorescens Acidovorax delafieldii Delftia acidovorans Acinetobacter venetianus Pseudomonas putida	Tested in synthetic and real urine	<ul> <li>Synthetic urine: Creatinine, citric acid, hippuric acid and 4 amino acids</li> <li>Medium COD removal in synthetic urine; low COD removal in real urine</li> <li>Bold: gave best ureolysis and COD removal rates combined with nitrifiers</li> </ul>

#### Synthetic microbial community in a membrane bioreactor (MBR)

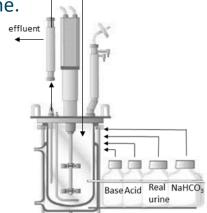
Membrane bioreactor (ultrafiltration)

Christiaens et al. (2019)

- The full community achieved 29 ± 3 mg NO<sub>3</sub><sup>-</sup>–N L<sup>-1</sup> d<sup>-1</sup> for 10% fresh real urine.
- Organics removal in the reactor (69 ± 15%) should be optimized.
- *D. acidovorans* dominated the community, suppressing invasive strains.



N. europaea N. winogradskyi P. fluorescens A. delafieldii D. acidovorans






#### Bioreactor start-up strategy POMP Barys -> Marcel Vilaplana







- Four heterotrophs:
  - 1. Cupriavidus necator
  - 2. Comamonas testosteroni
  - 3. Pseudomonas fluorescens
  - 4. Acidovorax delafieldii
- Three strategies -> three reactors:
  - I. First nitrifiers, then heterotrophs
  - II. Nitrifiers and heterotrophs together
  - III. First heterotrophs, then nitrifiers

Synthetic urine treatment by a defined bacterial consortium for urea hydrolysis, nitrification and COD removal in an up-flow packed bed reactor

Vilaplana M.<sup>1</sup>, Dolz M.<sup>1</sup>, Barys J.<sup>1</sup>, Garcia D.<sup>1</sup>, Arnau C.<sup>1</sup>, Peiro E.<sup>1</sup>, Gòdia F.<sup>1</sup> (1) MEUSSA Pilot Plant – Claude Chipaux Laboratory. Universitat Autònoma de Barcelona, Spain

# Key pipeline/integration achievements

- Pre-treatment:
  - Chemical alkalinization (a.o. De Paepe et al., 2018)
  - Electrochemical alkalinization (De Paepe et al., 2020a)
  - Spontaneous maturation (POMP Faust)
  - Bio-anodic COD removal (De Paepe et al., 2020b)
- Co-treatment of urine and:
  - Black water, organic waste (BWTB, KULeuven)
  - Shower water, condensate (Lindeboom et al., 2020)
- Post-treatment or valorization:
  - Water production
  - Food and oxygen production
    - Microalgae
    - Plants
- Automation/control development

#### Treating faeces, organic waste and urine in the Black water treatment breadboard (BWTB)

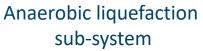
#### Concept:

- Anaerobic liquefaction sub-system (ALSS):
  - Fermentation of faeces and organic waste
  - With or without urine
- Nitrification sub-system (NSS):
  - ALSS effluent and urine if not entered in ALSS
  - Nitrification and conversion of volatile fatty acids (VFA) and other COD

Overall outcome: promising results





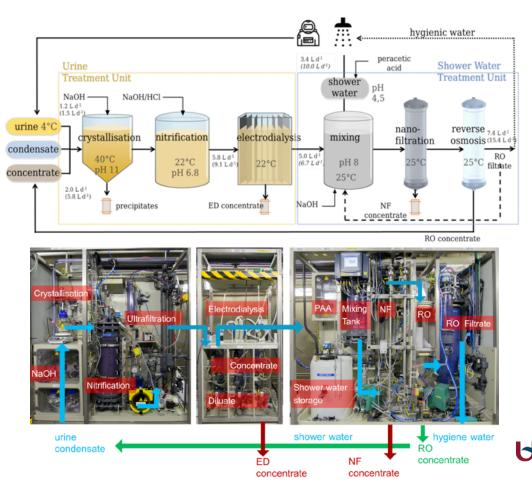




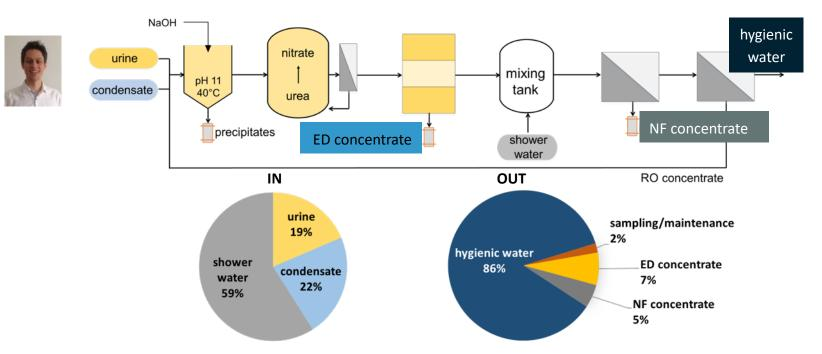
Nitrification sub-system

#### Water recovery enabled by nitrification: Water treatment unit breadboard (WTUB)

- A new 5-stage approach based on membrane filtration (nanofiltration and reverse osmosis), with urine pre-treatment based on crystallization, nitrification and electrodialysis
- Breadboard sized for 1 person
- Avoiding scaling: crystallisation to remove hardness + ED to lower EC
- Lowering biofouling: removal of organics urine in the nitrification unit + use of peracetic acid to stabilize shower water



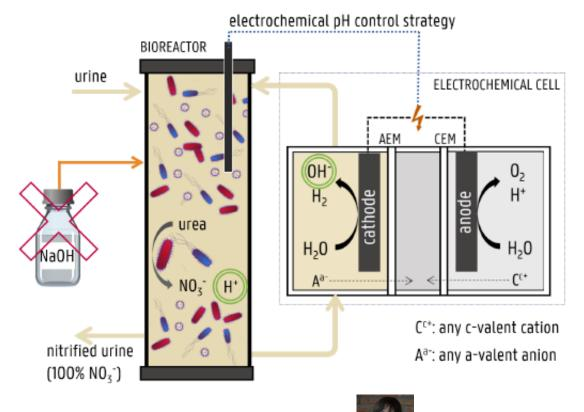
#### Performance water treatment unit breadboard (WTUB)



- Results of a 4-months breadboard operation campaign: total water recovery of 86%
- Reduced scaling potential with anti-scalant addition
- Stable but biofouling-limited RO permeability (0.5 L/m<sup>2</sup>/h/bar)

(Lindeboom et al., 2020)

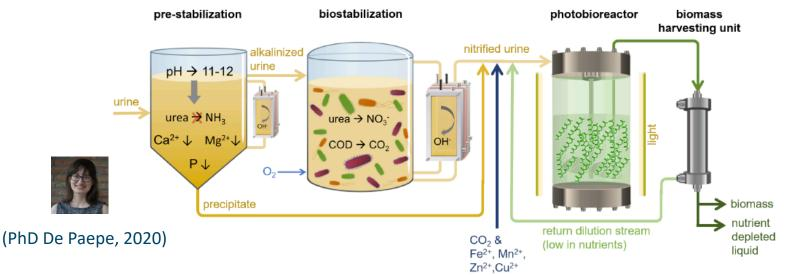
# Electrochemical *in-situ* pH control enables chemical-free full urine nitrification with concomitant nitrate extraction



(PhD De Paepe, 2020)

Microalgae cultivation (CIVa) on a nitrified/urine matrix (1/2) "Limited supplementation maximizes nitrogen recovery from nitrified urine through continuous cultivation of microalgae"

- Batch tests: Nitrified urine supplemented with **limited amounts of P, Ca, Mg, Fe and EDTA:** as effective as modified Zarrouk medium for biomass production, nutrient uptake and protein yield
- Urine precipitates formed by alkalinization could in principle supply enough P, Ca and Mg, requiring only **external addition of iron, trace minerals and inorganic carbon.**
- Photobioreactor tests: suitability of supplemented nitrified urine as culture medium confirmed



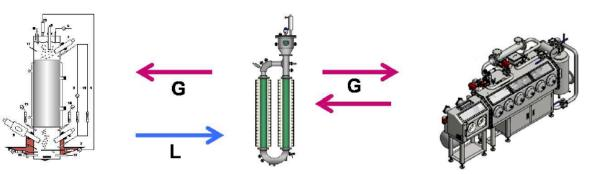
# Microalgae cultivation (CIVa) on a nitrified/urine matrix (2/2)

- Biorat 2: Impact of incomplete nitrification or absence of nitrification on *Limnospira* cultivation
  - Effects specific N and COD compounds
  - See presentations UMons (Neha Sachdeva) and UAntwerp (Veerle Van Malderen)





- MELiSSA pilot plant (MPP): direct coupling between:
  - Liquid connection from nitrification (CIII) to *Limnospira* cultivation (CIVa)
  - Gas connection from *Limnospira* cultivation (CIVa) to nitrification (C3) and crew compartment (CV)
  - Demonstrated for ammonium-based medium -> shift to synthetic urine planned
  - See presentations UAB






#### Plant production on products from a urine treatment line with nitrification

# First toma explorations preci

**GHENT** 

UNIVERSITY

#### tomato plants grown on urine precipitates



Laurens De Pryck, UGent, master thesis

lettuce grown on MABR effluent



Christophe El Nakhel, Unina, POMP1 MELiSSA

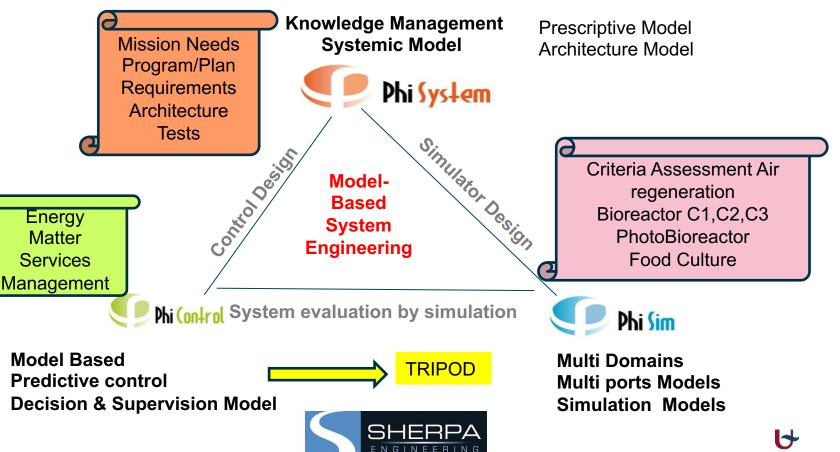
**POMP Crain:** Production of soybean and *Salicornia* with nitrified urine and precipitates maturation tank

-> see poster (soybean)

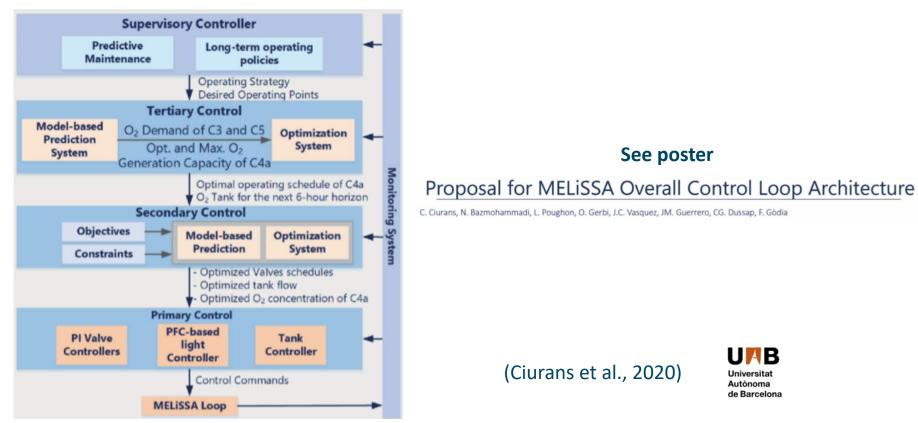




To ensure high reliability and minimum crew time: a model-based integrated system approach



#### Overall control loop architecture



#### Nitrification-based processes in Space

Experiment	BISTRO	Nitrimel	URINIS A	URINIS B
Research topic	Reactivation potential of s	In-flight activi	ty (planned)	
Conversions	Nitrification	Nitrification, ureolysis, denitrification, anammox	Nitrification	, ureolysis
Activity determination	Pre- and post-flight batch reaction	Post-flight batch reaction	In-flight batch reaction	In-flight continuous reactor
Destination or spacecraft	International Space Station (ISS)	Foton-M No. 4	ISS	5
Altitude	400 km	258-571 km	400 I	km
Radiation dose	140x higher than on Earth	250-400x higher than on Earth	n To be determined	
Duration	Flight: 7 days Complete storage: 10 days	Flight: 44 days Complete storage: 104 days	To be dete	ermined



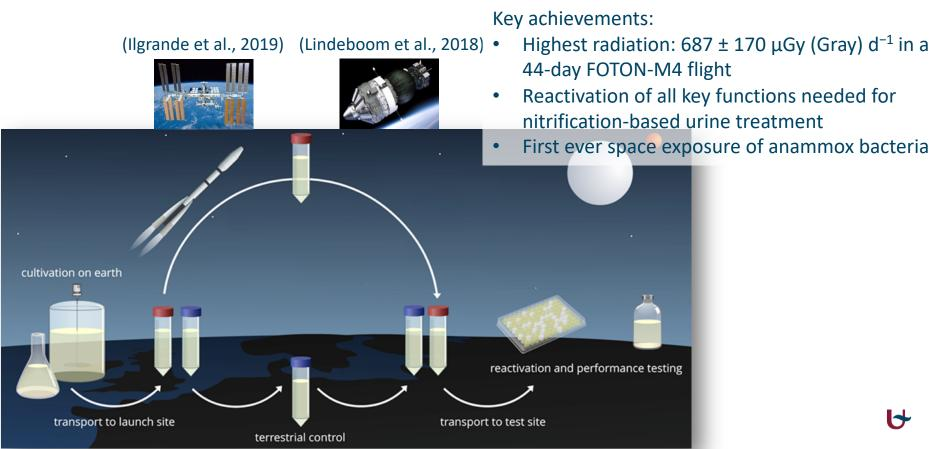
(Ilgrande et al., 2019)



(Lindeboom et al., 2018)



#### Reactivation of preserved cultures

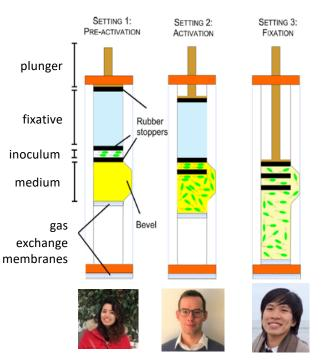


#### URINIS (Urine nitrification in Space) A: Activity tests @ ISS

- Start URINIS 2: 1/1/2020
- Gravity independent aeration
- Effect of microgravity on:
  - Biofilm structure/formation
  - Nitrification rate
  - Metabolism (transcriptomics/proteomics)
- Consortium:
  - Comamonas testosteroni (UMons)
  - Nitrosomonas europaea (SCK-CEN)
  - *Nitrobacter winogradskyi* (UGent/UAntwerpen)







Athraa Al-Saadi Thanh Huy Nguyen Tom Verbeelen

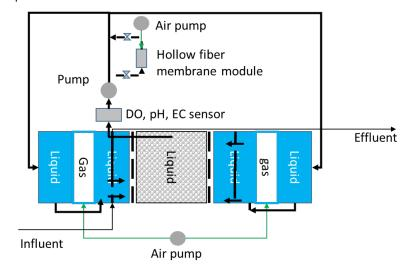
3

#### URINIS (Urine nitrification in Space) B: Nitrifying bioreactor @ ISS

Membrane aeration with flat sheet or hollow fiber membranes for gravity independent aeration



#### Liquid recirculation




QinetiQ Space nv

#### MELiSSA's ECLSS view on urine nitrification: Go for win-win-win-...

-> Nitrification-based processes modularly fit in many ECRLSS goals/scenarios:

Environmental control (EC)
 Waste treatment for risk mitigation

Avoid NH<sub>3</sub> volatilization, biofouling, scaling,...



Regenerative life support systems (RLSS) -> Resource recovery to increase circularity and decrease external dependency

2. Produce water
3A. Produce neutral gas OR
3B. Produce nutrients/mineral solution for food and O<sub>2</sub> production

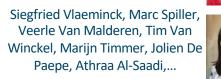
In all cases, feasible for 'just' urine (+ condensate) and any more complex waste treatment or MELiSSA cycle (faeces +/- organic waste +/- grey water +/-...) -> At least 12 scenarios





Christophe Lasseur, Brigitte Lamaze, Christel Paille,... eawag





Natalie Leys, Felice Mastroleo, Tom Verbeelen....





Nico Boon, Ramon Ganigué, Peter Clauwaert, Korneel Rabaey, Ralph Lindeboom, Jolien De Paepe, Athraa Al-Saadi,...





Dries Demey,...

QinetiQ

Ilse Smets, Koen Rummens,...

**KU LEUVEN** 





Francesco Gòdia. Enrique Peiro. Carolina Arnau, David García, Carles Ciurans, Justyna Barys,

Marcel Vilaplana,...

SEMILLA **IPSTAR** Circular Systems<sup>™</sup>

Rob Suters, Radu Giurgiu,...



Kai Udert. Valentin Faust, Philipp Markus,...



Jniversité de Mons





Baptiste Leroy, Ruddy Wattiez, Neha Sachdeva, Thanh Huy Nguyen,...



Philippe Fiani, Olivier Gerbi, Jean Brunet,...





Clermont

Auvergne

Gilles Dussap, Laurent Poughon, Cathérine Creuly, Nelly Cruvellier,...







# THANK YOU.

Siegfried E. Vlaeminck University of Antwerp Siegfried.Vlaeminck@UAntwerpen.be www.melissafoundation.org

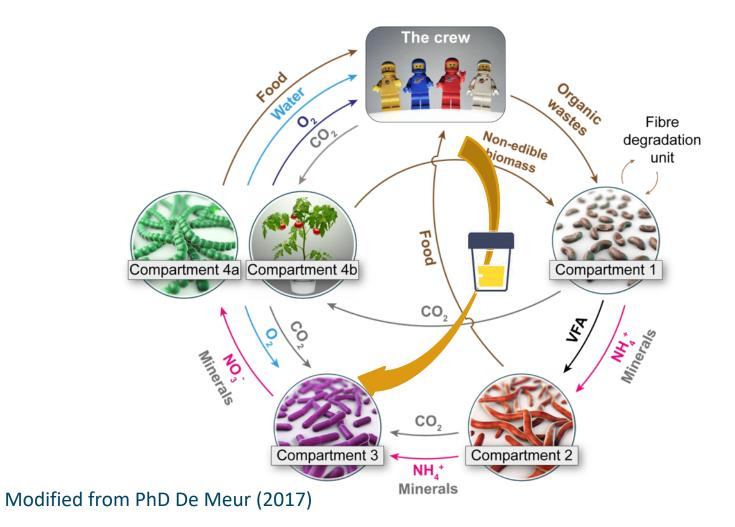
Follow us



# PARTNERS



UNIL | Université de Lausanne



#### Nitrification-related projects completed in the past 5 years

#### Green: MELiSSA's goal for Space use

Project	Consortia (or strains)	Urine (or medium)	Process type	Space- flight	Comments
MBR	Open	Real	Reactor	No	Urine (undiluted); preliminary link to CIVa
WTUB	Open	Real	Reactor	No	Urine, condensate and treated shower water; pretreatment; water recovery and preliminary link to CIVb
BWTB	Open	Synthetic & real	Reactor	No	Urine and fermented faeces and organic waste
UNICUM	Defined	Synthetic & real	Flask & reactor	No	Urine (diluted); focus on salinity and ureolysis
Bistro	Defined	Synthetic	Flask	Yes	ISS flight experiment with preserved cultures
NitriMel	Open & defined	Synthetic	Flask	Yes	Foton-M4 flight experiment with preserved cultures
URINIS 'part 1'	Defined	Synthetic	Flask	No	Preparatory tests to an ISS flight experiment
POMP De Paepe	Open	Real	Reactor	No	Urine (diluted), pretreatment, electrochemical OH <sup>-</sup> addition, membrane aeration, preliminary link to CIVa and CIVb
POMP Barys	Defined	Synthetic & real	Flask & reactor	No	Urine (diluted), biofilm carrier material, organics
MPP	Defined	Synthetic	Reactor	No	So far only on $NH_4^+$ (no urea, no COD); link to CIVa

Membrane bioreactor (MBR), Water treatment unit breadboard (WTUB), Black water treatment breadboard (BWTB), Urine nitrification consortium (UNICUM), Urine nitrification in Space (URINIS), Pool of MELiSSA PhDs (POMP)

#### Nitrification-related projects currently running/planned

#### Green: MELiSSA's goal for Space use

Project	Consortia (or strains)	Urine (or medium)	Process type	Space- flight	Comment
POMP Valentin Faust	Open	Real	Reactor	No	Urine ( $\pm$ undiluted), 'spontaneous' maturation (ureolysis, fermentation), partial nitrification, process robustness/control/automation
POMP Grace Crain	Open	Real	Reactor	No	CIVb study using partially nitrified urine ( $\pm$ undiluted) and precipitates from the collection/maturation tank
Biorat 2	Open	Real	Reactor	No	CIVa study on effects of specific nitrogen and COD organics
URINIS 'part 2'	Defined	Synthetic	Flask	No	Continued preparatory tests to an ISS flight experiment
Nitrogenisor	Open	Synthetic & real	Reactor	No	Partial nitritation/anammox for N <sub>2</sub> production; membrane aeration
MPP	Defined	Synthetic	Reactor	No	Shift from $NH_4^+$ -based medium to synthetic urine (10%); link to CIVa

Urine nitrification in Space (URINIS), Pool of MELiSSA PhDs (POMP)