

## A MODEL FOR THE GLOBAL CARBON CYCLE

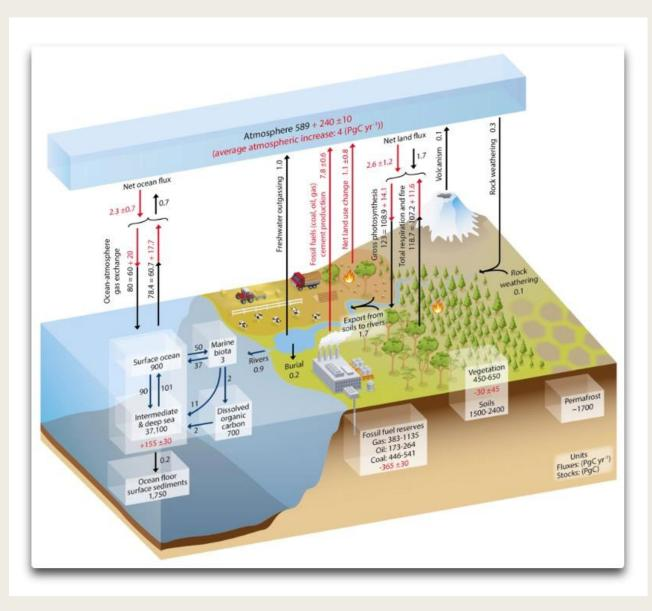
Pietro Guarato (University of Lausanne and EPFL)

Work in collaboration with Suren Erkman (UNIL), Baptiste Boyer and Philippe Fiani (Sherpa Engineering, Paris)

#### Outline

- Earth's global carbon cycle and anthropogenic climate change
- Earth system models to predict climate change scenarios
- New technologies to mitigate climate change: carbon capture, utlization and storage (CCU, CCS)
- Presentation of our model: goals and formulation
- Final remarks

#### Earth's global carbon cycle



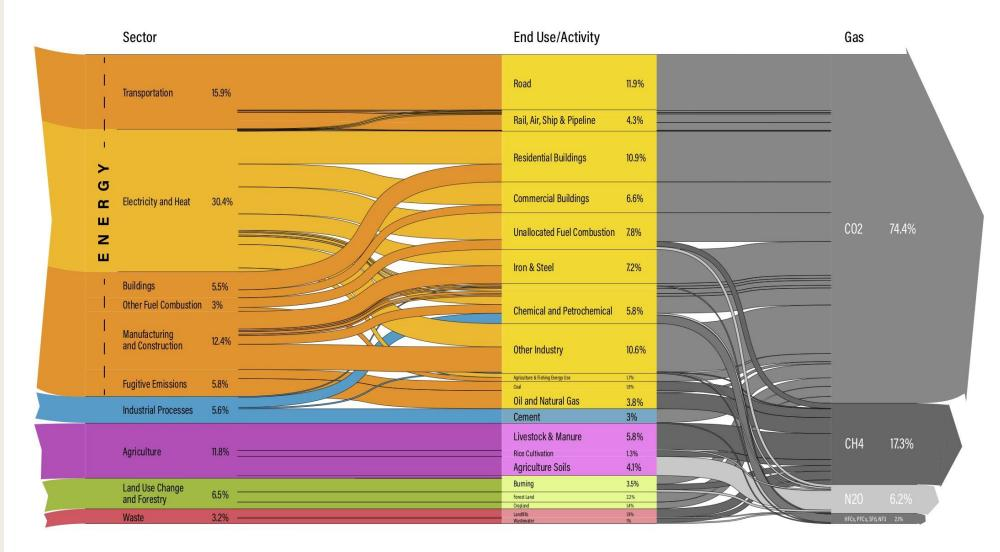
Technosphere / Ecosphere: the parts of the existing world *organized* / *not organized* by humans.

Natural carbon cycle = the exchanges of carbon which occur in the Ecosphere.

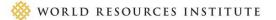
Anthropogenic carbon cycle = the exchanges occurring in the Technosphere, or between the Technosphere and the Ecosphere.

Image: IPCC AR5 (2014)

#### World Greenhouse Gas Emissions in 2016 Total: 49.4 GtCO2e



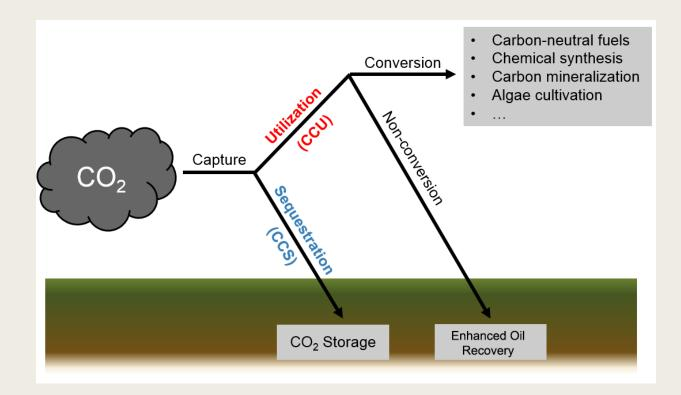
Source: Greenhouse gas emissions on Climate Watch. Available at: https://www.climatewatchdata.org



A MODEL FOR THE GLOBAL CARBON CYCLE

# New climate change mitigation pathways: $CO_2$ capture and storage (CCS) and $CO_2$ capture and utilization (CCU)

- CCS: CO<sub>2</sub> captured and stored in underground geological reservoirs
- CCU: CO<sub>2</sub> is not discharged as waste but used as a resource for industrial and energy processes



#### A look at Earth system models

- The analysis of the relationships existing between the various components of the Ecosphere and the Anthroposphere is paramount to a more consequential long-term investigation of *climate change mitigation strategies*.
- Comprehensive Earth system models are currently used by climate scientists to simulate the evolution of Earth's climate under hundreds of economic, demographic and energy scenarios. They are at the basis of IPCC analysis, such as integrated assessment modeling (IAM) and impacts, adaptation and vulnerability (IAV) projections. Yet these models can be very complicated with very high number of parameters and long computation times.
- Stylised Earth models feature far fewer parameters and simpler mechanistic representations of aggregated economic, energy and demographic data, which can be often formulated analytically.

Our goal is to build a computational *Earth system model based on the global carbon cycle* to analyze its modifications through the economic activities which have the strongest impact on anthropogenic climate change worldwide, including the potential mitigating impact due to:

 a surge in renewable energy generation coupled with the electrification of the transportation sector,

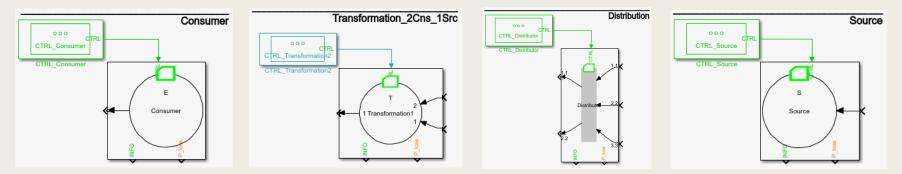
and

■ (for the first time) a large-scale development of CCS and CCU worldwide.

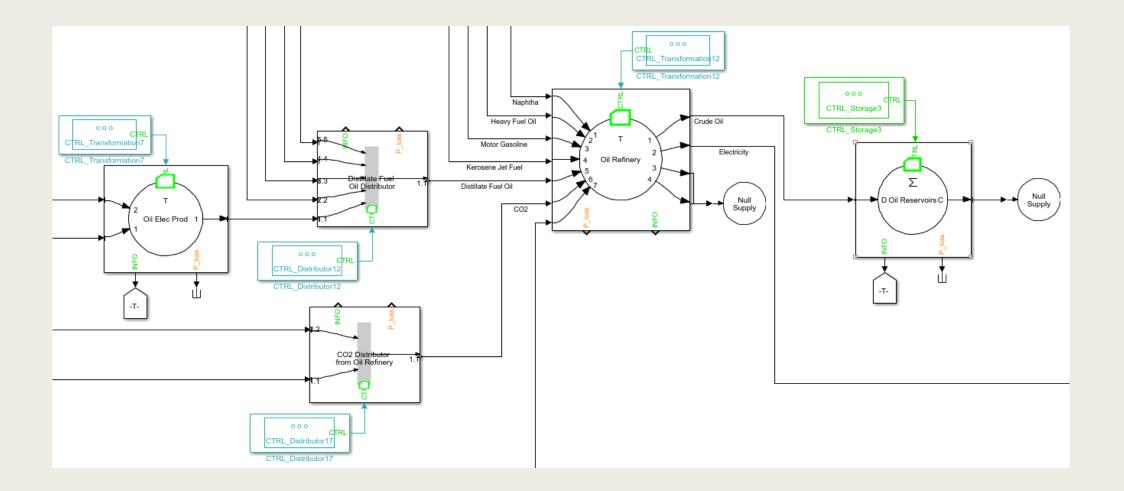
We therefore choose to focus on  $CO_2$ , as the most widepsread GHG in the atmosphere and feedstock for CCU operations.

The great variety and complexity of CCS and CCU processes requires an approach which takes into account the technical requirements for each individual process  $\rightarrow$  our model is more complicated than traditional *stylised* Earth models but less than *comprehensive* ones. It allows to investigate a large variety of possible scenarios while keeping computation time low.

- The model is built with 4 main structural elements which are all connected by flows: consumers, transformators (representing transformations of carbon compounds), distributors (representing crossroads of flows), source and storage blocks (representing carbon reservoirs and renewable energy sources)
- This structure is implemented using the PhiEMI software



We focus on 3 types of flows: (1) carbon compounds and products (natural gas, gasoline, ethane, methanol, cement, etc.), (2) energy and (3) CO<sub>2</sub>



Flows in the anthropogenic carbon cycle are governed by the *needs* of a consumer block «Population», which are articulated in three essential sectors:

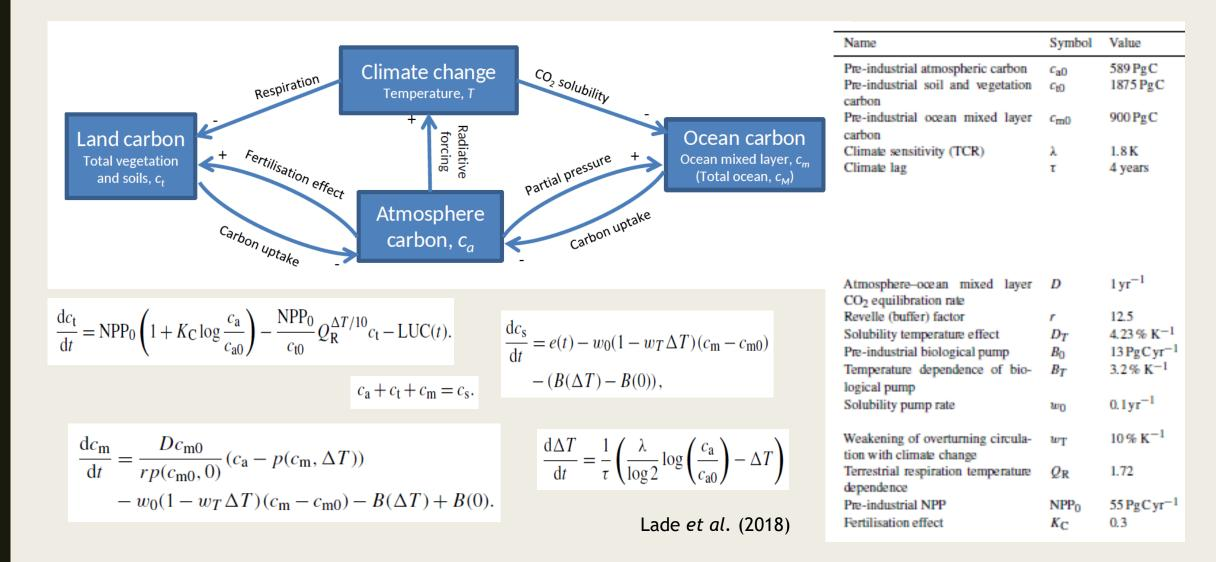
(1) energy needs (electricity and fuels),

(2) final products (cement, steel, plastics, ...),

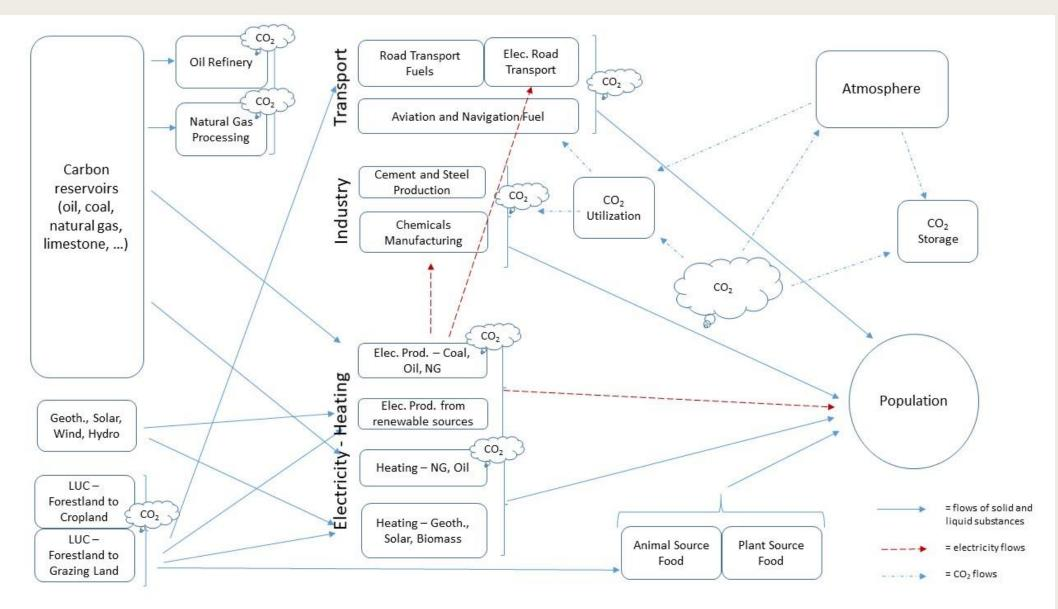
- (3) alimentation needs and its links to the carbon-emitting LUC activities
- The focus is on the most intensively CO<sub>2</sub>-emitting processes
- In order to investigate a variety of scenarios w.r.t. population growth, GDP, intensity of the different processes etc., we decompose the quantities which drive CO<sub>2</sub> emissions using the Kaya Identity, e.g.:

*Elec. Consumpt.* =  $Pop * \frac{GDP}{Pop} * \frac{Elec. Consumpt.}{GDP} = Pop * Global GDP per capita * Elec. Intensity$ 

#### Diagram of the model: (1) the natural carbon cycle



#### Diagram of the model: (2) the anthropogenic carbon cycle



## Parameters for the anthropogenic carbon cycle

- We have implemented up to 45 processes representing fundamental economic activities, either carbon-emitting (e.g. electricity production from coal, from natural gas, ...) or carbon-mitigating (e.g. wind or solar electricity production, direct air capture and storage, ...)
- Each process is defined by a number of parameters which allow to quantify the process efficiency and the amounts of substances and energy in input or output
- The values of the parameters have been derived from aggregated sources found in the scientific literature and in the IPCC reports and then properly harmonised
- We aim to perform emissions-based and consumption-based model runs using harmonised historical data and future scenarios on fossil fuel emissions and land use emissions (historical data: FAOSTAT, IEA Statistics, HYDE, ...)
- It will be possible to compare various scenarios of the evolution of the Technosphere in the next decades and compare their respective CO<sub>2</sub> emission pathways, which would be useful indications for the scientific and policymaking communities

## Final remarks

- To the best of our knowledge, this is the first time that both CCS and CCU processes have been included in an Earth system model built around the global carbon cycle and which takes into account an important selection of processes of the Technosphere.
- Incoming results: comparisons of different future scenarios of the evolution of the Technosphere, e.g. by varying the share of renewable energy, or the degree of large-scale development of CCS and/or CCU, or different demographics and GDP evolutions.
- This model can be easily updated or expanded with an increased number of processes.
- Limits of the model: no regionalisation, no inclusion of economic analysis of the different scenarios.



## Thank you for your attention!

A MODEL FOR THE GLOBAL CARBON CYCLE