MELISSA		MELiSSA
issue 1 revision 0 -	Technical Note	
page 1 of 62		
		1000 Col - 1

Salar or salar

FACULTEIT WETENSCHAPPEN

MELISSA FOOD CHARACTERIZATION: PHASE 1 TECHNICAL NOTE: 98.3.33 MANAGEMENT OF THE ACCUMULATED FOOD DATA (AND REVISIONS BY UBP)

prepared by/ <i>préparé par</i>	Serge Pieters
reference/réference	Contract number 22070/08/NL/JC
issue/édition	1
revision/ <i>révision</i>	0
date of issue/date d'édition	06/10/2010
status/état	Final
Document type/type de docume	nt Technical Note
Distribution/distribution	

UNIVERSITEIT

TN 98.3.33	Management of the accumulated food data		
IPL			
This document is	This document is confidential property of the MELiSSA partners and shall not be used, duplicated, modified or		
transmitted without their authorization			
Memorandum of Understanding 19071/05/NL/CP			



Technical Note

issue 1 revision 0 -

page 2 of 62

APPROVAL

Title	6	issue 1	revision 0
<i>titre</i>		issue	revision

author	Serge Pieters (Institut Paul Lambin)	date	June 2010
auteur		date	

Reviewed	Catherine Creuly, Laurent Poughon, Sandrine	date	September
by (UBP)	Loison	date	2010
approved	Katrien Molders		1/10/10
by (UGent)	Dominique Van Der Straeten		11/10/10
approuvé			
by			

CHANGE LOG

reason for change /raison du changement	issue/issue	revision/revision	date/date

CHANGE RECORD

Issue: 1 Revision: 0

reason for change/raison du changement	page(s)/page(s)	paragraph(s)/paragraph(s)

TN 98.3.33	Management of the accumulated food data		
IPL			
This document is	This document is confidential property of the MELiSSA partners and shall not be used, duplicated, modified or		
	transmitted without their authorization		
Memorandum of Understanding 19071/05/NL/CP			
transmitted without their authorization			

MELSSA

Technical Note

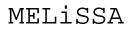
issue 1 revision 0 -

page 3 of 62

TABLE OF CONTENTS

1	Introd	luction	6
2	Welco	me screen	7
	2.1.1	Login screen	7
	2.1.2	Screen 1	7
	2.1.3	Screen : change crew	9
	2.1.4	Screen 3	10
3	Calcu	lations	15
-	3.1.1	Screen : calculation for crew energy	
	3.1.2	Screen : calculation for crew	
	3.1.3	Screen : calculation of mass of machines needed for crew	
	3.1.4	Screen : calculation for energy used by the crew	18
	3.1.5	Screen: calculation of crew time	
	3.1.6	Screen : calculation of the quantity of crew waste	
4	Menu		22
_			
5	Kefere	ences	28
List	t of UR	P propositions tables	
		sitions 1 : Interface crew	14
	· ·	sitions 2 : Interface calcul	
	· ·	sitions 3 : Interface planning	
		sitions 4 : Interface tools	
	· ·	sitions 5 : Conclusion – General critical revision	
	I II		
List	t of figu	ire	
Fig	ure 1 : I	Biological philosophy between the different data base tables	27
	t of ann		
		Nutritional requirement estimates for a moon and mars mission	
Anr		: List of nutrients to include in MELiSSA food database based on INF	
		rds	
		Anthropometrical data	
		Yuhatz skin folds table for men	
		Yuhatz skin folds table for women	
		System for describing MELiSSA plants, foods, ingredients	
		NFOODS codes	
		How do recipes and composite foods come to their nutritional values?	
Anr	hex $9:$	MELiSSA recipe card	58
TN	98.3.33	Management of the accumulated food data	
IPL.			

This document is confidential property of the MELiSSA partners and shall not be used, duplicated, modified or transmitted without their authorization Memorandum of Understanding 19071/05/NL/CP





issue 1 revision 0 -

page 4 of 62

Annex	10 : Examples for cooking methods	6	1
-------	-----------------------------------	---	---

List of abbreviations

ANC	Apports Nutritionnels Conseillés
	(~ Nutritional requirements)
СНО	Carbohydrates
ESM	Equivalent System Mass
EuroFIR	European Food Information Resource
EVA	Extravehicular Activities
INFOODS	International Network of Food Data Systems
IPL	Institut Paul Lambin
MJ	Mega Joule (1 MJ is equal to 238 kcal)
Nd	Not determined
NLG	Nutrient losses and gains
PAL	Physical Activity Level
SI	International System of Units
UBP	University Blaise Pascal
WHO	World Health Organization

TN 98.3.33	Management of the accumulated food data				
IPL					
This document is	s confidential property of the MELiSSA partners and shall not be used, duplicated, modified or				
	transmitted without their authorization				
Memorandum of Understanding 19071/05/NL/CP					

MELissa

Technical Note



GLOSSARY

The following definitions have been adopted from the EuroFIR "Proposal for the harmonisation of recipe calculation procedures" (Reinivuo and Laitinen, April 2007). **Food:** Raw food or dish intended for human consumption.

Dish: A food that has been prepared at home or by industrial or catering processes. **Ingredient:** A food item included in a recipe.

Recipe: A list of ingredients, including the amounts, which are needed to prepare a dish. **Edible portion:** Term refers to the edible material remaining after the inedible waste (e.g. bones, stones, and peel) has been trimmed away.

Yield factor: Term is used for what is retained in weight after food preparation, processing or other treatment. Weight change is a result of moisture (e.g. water) and solid (e.g. fat) losses or gains.

Retention factor: Term is used for what is retained in nutrient content after food preparation, processing or other treatment. This is usually applied to changes in water, fat, vitamin and mineral content.

NLG factors: Nutrient losses and gains (NLG) factors are a general term, which includes both yield and retention factors. It is recommended to use the terms yield and nutrient retention factors instead of NLG factors.

Ingredient level: Term is used when yield factor is applied separately to the weight of each ingredient or when retention factor is applied separately to nutrient content of each ingredient. **Recipe level:** Term is used when yield factor is applied to the whole weight of a dish or retention factor is applied to the total nutrient content of a dish.

MELiSSA food database definitions (to be adapted in relation with EuroFIR)

- **ingredient**, without preliminary transformations. The tomato belongs to this category, it can be consumed just after being harvested.
- **Stabilized ingredients**: they are obtained from fresh plants after a step of transformation. As an example, corn grains can be obtained by threshing.
- **Produced ingredients**: they are obtained from stabilized ingredients. To take again the example of corn, the corn grains can be ground in flour that is a produced ingredient.
- Additional components: they are all the ingredients not produced by the MELiSSA loop and are thus of terrestrial origin. The chocolate belongs to this category.
- Unused ingredients: It gathers all the ingredients produced by a recipe but not used in the final dish. For example a recipe needs the yellow part of an egg, while keeping the white part for a later use. The white egg is then considered as an unused ingredient.

Management of the accumulated food data				
-				
s confidential property of the MELiSSA partners and shall not be used, duplicated, modified or				
transmitted without their authorization				
Memorandum of Understanding 19071/05/NL/CP				



1 Introduction

University Blaise Pascal (UBP) has developed a specific Melissa software. The aim is to store all information in a large database. UBP conceived a "food management" system in order to match the food production capability of the Life Support System with the needs of the crew. A specific part is related to nutritional information.

The aim of this TN, is to check all possibilities related to the development of a well balanced Melissa menu. In this case, we have to analyze the software in detail from the nutritional requirements for astronaut for long space journeys, to the elaboration of Melissa recipes and integration in a specific Melissa Menu.

IPL drafted this TN, then it was sent for evaluation to UBP. This document served as a basis for a teleconference between IPL and UBP. After this telecon, UBP compiled and prioritized a list of changes or improvements that they can add to the software.

Thus, this document illustrates the improvements to realize in accordance with IPL expectations. The actual changes UBP proposes to implement can be found in the framed parts of the text.

Important note regarding the UBP frames in the text below:

- Critical revisions must be considered in priority.
- *Minor revisions can in principle be handled without important changes in the database scheme and in the Web interface.*
- Major revisions may require a complete reconstruction of the database and of the interface.
- → Critical and minor revisions should be taken in account as soon as possible.

TN 98.3.33	Management of the accumulated food data			
IPL				
This document is	s confidential property of the MELiSSA partners and shall not be used, duplicated, modified or			
	transmitted without their authorization			
Memorandum of Understanding 19071/05/NL/CP				
	Memoralidum of onderstanding 1997 1793/NE/OF			

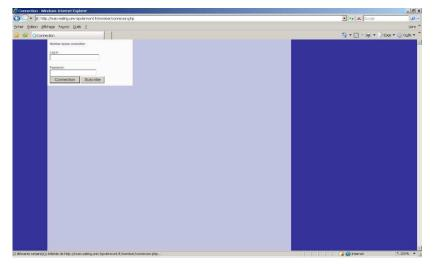
issue 1 revision 0 page 7 of 62

Technical Note

2 Welcome screen

All tests were performed with a PC equipped with Windows XP SP3 and Internet Explorer 7.0 or Mozilla Firefox Level of Login: Nutritionist

2.1.1 Login screen



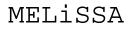
Priorities

1. Establish a specification with different levels of security (e.g. visitor, dietician-nutritionist, Agricultural Engineer, Engineer processing ...)

- 2. Add a traceability system for all users in order to track changes
- 3. Add for each change the author code and date.

2.1.2 Screen 1

TN 98.3.33	Management of the accumulated food data				
IPL					
This document is	s confidential property of the MELiSSA partners and shall not be used, duplicated, modified or				
	transmitted without their authorization				
Memorandum of Understanding 19071/05/NL/CP					





issue 1 revision 0 -

page 8 of 62

				<u> </u>
MELISSA Version 3.0	denice Galax Park Data			
Welcome				
spieters	essai(3 members)			
Your profile is dietician	mars eating(no member)			
	plop(3 members)			
			🐻 😜 Internet	▼ 100% ▼
			🔒 🔛 Internet	₹ 100% ▼ //

Technical Note

Remarks:

As a dietician, it should be possible to manage (add, delete) crews

Proposals:

1. Add' or 'delete' options should included

2. This program should have two or three different interfaces: an interface for end-users such as astronauts, one for scientists and technicians who have to feed information into the database or use different resources in the database.

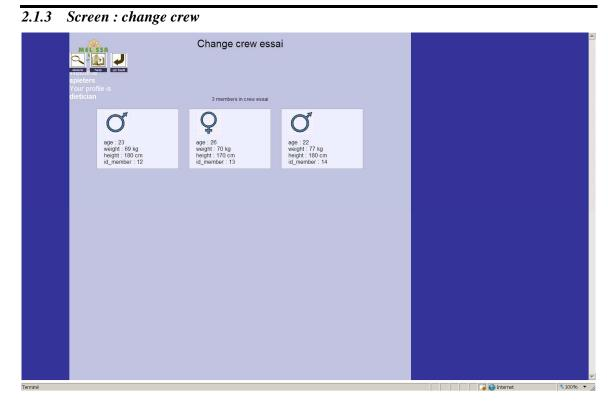
TN 98.3.33	Management of the accumulated food data				
IPL					
This document is	s confidential property of the MELiSSA partners and shall not be used, duplicated, modified or				
	transmitted without their authorization				
Memorandum of Understanding 19071/05/NL/CP					



Technical Note

issue 1 revision 0 -

page 9 of 62



Remarks:

As a dietician, it should be possible to manage (add, delete) crew members. Although the exact number is currently not yet fully defined, each crew has to consist of minimum 1 and maximum 10 people.

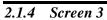
Management of the accumulated food data					
This document is confidential property of the MELiSSA partners and shall not be used, duplicated, modified or					
transmitted without their authorization					
Memorandum of Understanding 19071/05/NL/CP					

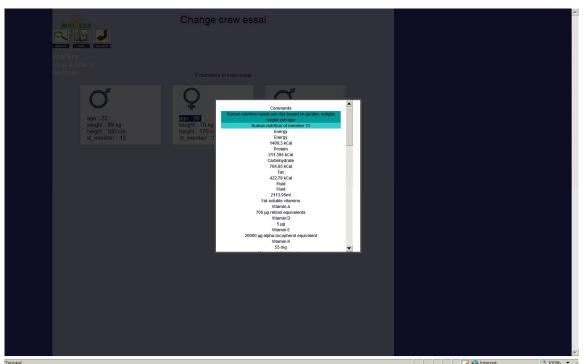


Technical Note

issue 1 revision 0 -

page 10 of 62





This screenshot was obtained with Internet Explorer 7. But with Mozilla 3.6.3. I obtain the following graph:

TN 98.3.33	Management of the accumulated food data				
IPL					
This document is	s confidential property of the MELiSSA partners and shall not be used, duplicated, modified or				
	transmitted without their authorization				
Memorandum of Understanding 19071/05/NL/CP					
	Memorandum of Onderstanding 1997 1709 ME/OI				



Technical Note

issue 1 revision 0 -

page 11 of 62

🕙 Change crew essai - Mozilla						<u>_ 8 ×</u>
Eichler Édition Affichage Histo						
S Page précédente Page suivante	e Actualiser Arrêter Accuel 📑 http://mars-eati	ng.univ-bpdermont.fr/change_crew.php?crev	v=102		☆ - 💦 Google	Speed Dial
Change crew essai	+				Section and	The second secon
Mellera	Cl	nange crew essai				
35						
Welcome spieters Your profile is dietician		detailt help as bads				
		3 members in one or an	Clos	<u>se</u>		
	age : 23 weight : 69 kg	Human nutrition needs p weight, hei	mments per day based on gender, aht and age			
	height : 180 cm id_member : 12		n of member 12 ergy	_		
		Energy	1409.3 kCal			
		Protein	211.395 kCal			
		Carbohydrate	704.65 kCal			
		Fat	422.79 kCal			
		FI	uid			
		Fluid	2113.95ml			
		Fat-solubi	e vitamins			
		Vitamin A	700 µg retinol equivalents			
		Vitamin D	5 µg	-		
Terminé						

wei	Comments needs per day based on gender, <u>dht, height and age</u> nutrition of member 12	
	Energy	_
Energy	1409.3 kCal	
Protein	211.395 kCal	
Carbohydrate	704.65 kCal	
Fat	422.79 kCal	
	Fluid	
Fluid	2113.95ml	
Fa	t-soluble vitamins	
Vitamin A	700 µg retinol equivalents	
Vitamin D	5 µg	-

Proposals:

1. IPL proposes to amend the energy needs for special occasions. A module needs to be added that can calculate the nutritional needs of astronauts based on their physical activities during the day. This module should use the model to estimate the physical activity level (PAL) with specific criteria for astronauts (data to complete later).

E.g. ANC adapted for the French population and table requirements (Mars and Moon) (see Table 1)

Management of the accumulated food data					
This document is confidential property of the MELiSSA partners and shall not be used, duplicated, modified or					
transmitted without their authorization					
Memorandum of Understanding 19071/05/NL/CP					



2. Due to the difference in gravity, the length of the journey, different irradiation exposure and impact on nutritional status, , two different tables should be provided for Mars and the Moon activities

Energy expenditure			
Category	PAL *	Activities	Period (h)
А	1.0	Sleep and nap, bed rest.	
В	1.5	In sitting position: rest, TV, computer, office	
0	2.2	work, meal	
C.	2.2	In standing position: toilet, small movements	
		in the station, kitchen, housekeeping,	
		laboratory work, driving gear	
D	3.0	Professional Manual Activities, standing,	
		moderate (chemical industry, machine tools	
		,)	
E	3.5	Professional activities of high intensity	
		(repair,)	
F	5	Sport, intense professional activities (EVAs)	

Table 1 : physical activity level

* The abbreviation PAL stands for Physical Activity Level. This is a way to express daily physical activity in a number. This number is defined as a multiple of Basal Metabolic Rate, which is the amount of energy consumed during sleeping. The PAL factor can be used to compute the amount of calories one must eat.

Remarks:

1. By adding the amount of energy supplied by proteins, fats and carbohydrates, the sum does not match the total energy.

Total Energy 1409.3 kcal

Protein = 211.395 kcal

+ Carbohydrates: 704.65 kcal

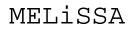
+ Fat 422.79 kcal

Total: 1338.835 kcal a difference of more than 70 kcal

2. The unit for energy according to the International System of Units (SI) is: Energy MJ (kcal) (1 MJ = 238 kcal)

Annex 2 shows the list of nutrients to include in the MELiSSA food database based on INFOODS standards and including their units and decimal points.

Management of the accumulated food data		
-		
s confidential property of the MELiSSA partners and shall not be used, duplicated, modified or		
transmitted without their authorization		
Memorandum of Understanding 19071/05/NL/CP		





page 13 of 62

3. At this time if we select different crew members, the energy recommendations remain the same, in spite of different anthropometric criteria.

Priorities:

1. Add a module for the management of dietary recommendations taking into account: gender, age, the specific and/or global needs of living space.

Thus, it should be possible to modify the requirements for each astronaut according to specific parameters,

2. Include in the database dietary recommendations set for a mission to the moon to Mars (annex 1)

3; Integrate a data management module with anthropometric and biological information. It seems important to maintain a history of anthropometric data (annex 3).

Management of the accumulated food data		
This document is confidential property of the MELiSSA partners and shall not be used, duplicated, modified or		
transmitted without their authorization		
Memorandum of Understanding 19071/05/NL/CP		
С		



issue 1 revision 0 page 14 of 62

UBP propositions 1 : Interface crew

UBP propositions

Interface crew

Critical revision:

1. Dietitians should be able to change teams. More generally the permission table for the users should be changed.

2. Whatever the member, the calculation of his nutritional needs are always the same. Syntax error must be found.

Minor revision:

1. The position of critical amino acids must be clarified. To correct this error, we refer to the report of Bernal G. 2009.

2. TN 98.3.33 presents tables for nutritional needs on the Moon and Mars; they should be integrated into the database like all other data validated by IPL (Institut Paul Lambin).

Major revision

In long term vision, the nutritional needs should be able to change according to the astronaut's activity. An approach for this problem can be found in TN 83.1 (Poughon, 2007).
 It would be important to give a direct access to the WHO equation and to authorize modifications by dietitians.

TN 98.3.33	Management of the accumulated food data		
IPL			
This document is	s confidential property of the MELiSSA partners and shall not be used, duplicated, modified or		
transmitted without their authorization			
Memorandum of Understanding 19071/05/NL/CP			
	H		



Technical Note

issue 1 revision 0 -

page 15 of 62

3 Calculations

3.1.1 Screen : calculation for crew energy

Calcul for crew 'essai'	×
Course configure Energy 17092.12 KCal KCal 1302.906 KCal KCal 1304.484 KCal KCal 1094.484 KCal KCal 1095.572 KCal KCal 854.600 KCal KCal 853.848 KCal KCal 853.848 KCal KCal 1776.22 KCal KCal 853.848 KCal KCal	
day 1 day 2 day 3 day 4 day 5 day 6 day 7 day 8 day 5 day 10 Energy	
Terminé	▼ ↓ 100% ▼

Remarks / Proposal

1. I propose to collect all nutritional information per astronaut in a single page and to highlight the elements that pose problems. By clicking on the histogram, it should be possible to bring out more information. These elements must be represented in relation to 100% of estimated nutritional requirements.

2. As a dietitian-nutritionist, it is essential to print a summary of all nutrient intakes compared with the overall recommendations and the nutritional table of all foods that make up the menu.3. It is important to have a quick overview per astronaut or team, per day or per 28 days period (length of a Melissa menu)

4. In case of inadequate nutrition, the computer must be able to provide a dietary supplement, taking into account stock management. E.g. an astronaut did not cover his magnesium requirements at the end of the day; the computer will check the stock of available foods and

Management of the accumulated food data			
s confidential property of the MELiSSA partners and shall not be used, duplicated, modified or			
transmitted without their authorization			
Memorandum of Understanding 19071/05/NL/CP			

Technical Note



page 16 of 62

their potential magnesium content; the next day the computer will advise the astronaut to take a ration of dried fruit.

In case of excess of a certain element, the computer will propose to adapt the quantities of this element during the following meal(s).

In both cases a procedure must be defined to determine an acceptable range between intakes and recommendations. A full report must be sent to nutrition team on the ground.

Remarks: This proposal implies that the MELiSSA Food Database includes a stock management module

	Calcul for crew 'essai' J	 *
2643 404 Ga in 2653 815 4Cal 2007 452 4Cal 2007 0544 4Cal 754 4722 4Cal 753 200 4Cal 753 200 4Cal 753 200 4Cal 753 200 4Cal 753 200 4Cal 200 310 200 310 200	Protoin	
t aan day 1 day 2 day 3 day 4 day 5 day 6 day 7 day 8 day 9 da	Protein	
		Y

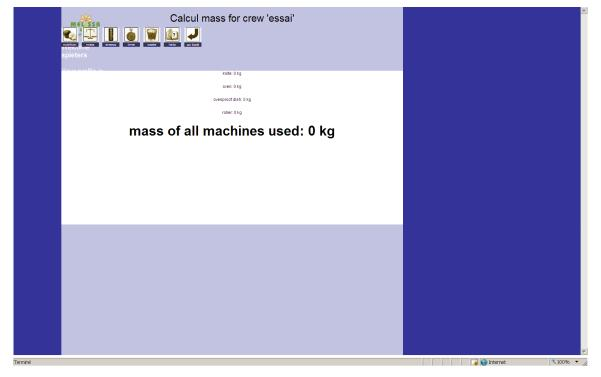
3.1.2 Screen : calculation for crew

TN 98.3.33	Management of the accumulated food data	
IPL		
This document is confidential property of the MELiSSA partners and shall not be used, duplicated, modified or		
transmitted without their authorization		
Memorandum of Understanding 19071/05/NL/CP		
transmitted without their authorization		

issue 1 revision 0 -

Technical Note

page 17 of 62



3.1.3 Screen : calculation of mass of machines needed for crew

How will you do the sum if you use twice the same oven ?

TN 98.3.33	Management of the accumulated food data	
IPL		
This document is confidential property of the MELiSSA partners and shall not be used, duplicated, modified or		
transmitted without their authorization		
Memorandum of Understanding 19071/05/NL/CP		



Technical Note

issue 1	revision	0	-

page 18 of 62

3.1.4	Screen : calculation for energy used by the crew	
	Calcul energy for crew 'essai'	
	Moursere Blovin 0 MJ	
	_ LM 0	
	- UN 0	
	0 MJ	
	0 MJ	
	UN 0	
	0 MJ	
	0 MJ	
	day 1 day 2 day 3 day 4 day 5 day 6 day 7 day 8 day 9 day 9 day 10	
	Energy used by	
Terminé		🔽 🙆 Internet 🔅 100% 🔻 🖉

This screen has to be analyzed by Erich Windhab leader of MFC2 Food Processing Working Group.

TN 98.3.33	Management of the accumulated food data		
IPL			
This document is	s confidential property of the MELiSSA partners and shall not be used, duplicated, modified or		
transmitted without their authorization			
Memorandum of Understanding 19071/05/NL/CP			



Technical Note

issue 1	revision	0	-

page 19 of 62 3.1.5 Screen: calculation of crew time Calcul time for crew 'essai' 0h15m 0h14m 0h12m 0h11m 0h9m 0h8m 0h6m 0h5m 0h3m 0h2m day 1 day 2 day 3 day 4 day 5 day 6 day 7 day 8 day 9 day To define : preparation time, cooking time, waiting time, 📑 💽 💽 Internet 🕺 100% 👻

This screen has to be analyzed by Erich Windhab leader of the MFC2 Food Processing Working Group.

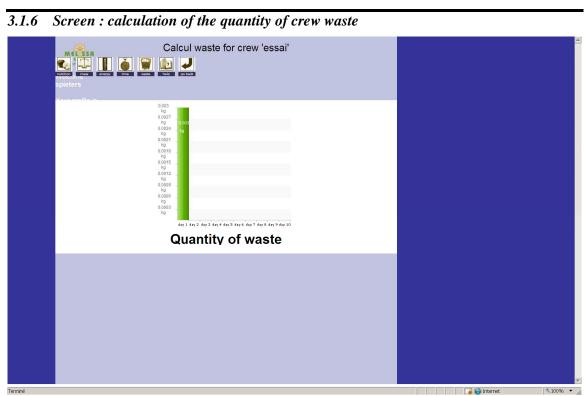
TN 98.3.33	Management of the accumulated food data		
IPL			
This document is	This document is confidential property of the MELiSSA partners and shall not be used, duplicated, modified or		
transmitted without their authorization			
Memorandum of Understanding 19071/05/NL/CP			
	×.		



issue 1 revision 0 -

page 20 of 62

Technical Note



To define : black water, grey water, yellow water, usable waste, unusable waste This screen has to be analyzed by Erich Windhab leader of the MFC2 Food Processing Working Group.

TN 98.3.33	Management of the accumulated food data		
IPL			
This document is	This document is confidential property of the MELiSSA partners and shall not be used, duplicated, modified or		
transmitted without their authorization			
Memorandum of Understanding 19071/05/NL/CP			



issue 1 revision 0 -

page 21 of 62

Technical Note

UBP propositions 2 : Interface calcul

UBP propositions

Interface calcul

Critical revision:

It would be much more accurate to define a tolerance threshold for major nutrient values (Loison S, 2010). Several graphics should be put on a single page. One page should summarize the graphics for the major nutrients. Another one should display graphics for nutrients with critical values (i.e. 25% out of the boundary minimal/maximal recommended values for example). An alarm icon can also be used.

Minor revisions

1. In general there are too much significant digits on the diagrams or wrong units; it might be better to express the units in percentages. In addition, it should be indicated that 100% = X g per day.

2. In the nutrition tab, the dietary amount of fluoride, chromium, vitamin D and B12 are missing. (Bernal G., 2009)

3. For the waste tab, the colors are reversed (red and not green).

Major revisions

1. When a threshold (max or min) for a specific nutrient is reached, the computer should be able to adjust the quantities of this nutrient for the following meals.

2. The time was defined as "preparation time" and "labour time" in each recipe. Time increased with portion's number (1 recipe for 6 versus a large amount to stock) but correlation was not easy to describe. Futher discussion on this subject will be under consideration.

TN 98.3.33	Management of the accumulated food data		
IPL			
This document is	This document is confidential property of the MELiSSA partners and shall not be used, duplicated, modified or		
transmitted without their authorization			
Memorandum of Understanding 19071/05/NL/CP			

MELissa



Technical Note

page 22 of 62

4 Menu

Welcome spieters	Menu for crew 'essai' 01 02 03 04 05 06 07 08 09 10		Average energetic cover for the day in progress	
Function List of dish Sum Sum Sum Sum TEST - Breads Sum TEST - Breads	Breakfast Lunch TEST - Biscuits (x2)	Diner Snack	Average energetic cover for 10 days	
			100%	~

Proposals:

- 1. Include a timetable to get an overview and a history for the entire mission.
- 2. Add the ability to change servings per astronaut (e.g. if a portion is not sufficient)
- 3. Edit menus per astronaut (e.g. who does not like a dish and not wishing to take another)
- 4. Show on the right a histogram with important nutritional information
- 5. Add the possibility to print the menu?

TN 98.3.33	Management of the accumulated food data		
IPL			
This document i	This document is confidential property of the MELiSSA partners and shall not be used, duplicated, modified or		
transmitted without their authorization			
Memorandum of Understanding 19071/05/NL/CP			
	× · · · · · · · · · · · · · · · · · · ·		



issue 1 revision 0 -

page 23 of 62

Magnesium	21	mg 🔺	
Sodium	2.7	mg	
Potassium	417	mg	
_			
l rac	e elemer	nts	
Iron	424	μg	
Copper	89	рд	
Manganese	147	þg	
Fluoride	9.7	þg	
Zinc	345	þg	
Selenium	1.5	þg	
lodine	2.4	μg	
Chromium	2.5	μg	
Arr Histidine	nino acid:	S mg	
soleucine	100	mg	
Leucine	140	mg	
Lysine	130	mg	
Methionine	30	mg	
Phenylalanine		mg	
Threonine	90	mg	
Tryptophan	30	mg	
Valine	130	mg	
Ok	Canc	el	

Technical Note

issue 1 revision 0 page 24 of 62

Technical Note

We have to use standard food databases. For this IPL proposes to use the INFOODS system (see annexes 6 and 7).

nodify dish 'TEST - Biscuits' - Windows Internet Explorer	
Intp://mars-eating.univ-bpclermont.fr/new_dsh.php?dsh=118	💌 🍫 🗶 Google 🖉 🖉
Ejchier Eidition Affichage Fazoris Qutilis ?	Liens »
🙀 🎲 💋 Modify dish "TEST - Bisouris"	🏠 🔹 🔜 👻 🖶 Bage 🕶 🎯 Outils 🖛 🦈
Medify dish 'TEST - Biscuits' Inarradient Welockis spict : stuce Venor Critic Hice polished Sophane d Sophane dish Sophane dish Sopha	
Informations on dish	
Name : Category : Category :	
TEST - Biscuits Snack Snack Snack	
Informations on recipe	
Labor time : 00:15:00 Crew time : 00:15:00	
Instructions :	
Melt every ingredients together and spread the dough into the table with 0.5 cm of thickness. Cut A it in squares, put it in a ovenproof dish in the oven (180Å*C) for 15 min.	
Terminé	🔰 🕞 🚱 Internet 🔍 100% 👻

Remarks:

- 1. The introduction of a new recipe crashes when we wish to register it.
- 2. As a dietitian I am not able to add ingredients

Proposal:

1. It would be easy if ingredients could be moved into the relevant tables/lists by use of a simple drag and drop. The software should then automatically request the quantity needed and the unit of the ingredient that was moved.

- 2. Dietician should be able to change the composition of ingredients if necessary.
- 3. Indicate the number of servings or portions per recipe

Management of the accumulated food data		
This document is confidential property of the MELiSSA partners and shall not be used, duplicated, modified or		
transmitted without their authorization		
Memorandum of Understanding 19071/05/NL/CP		

MELissa



Technical Note

4. Add indications in the recipe card, the percentage of water evaporation, alcohol evaporation, fat absorption, ...

5. Indicate in the unused part of the screen the calculated nutritional composition of the recipe. The most important data are included in Annex 9

6. Add a module taking into account the nutritional losses during cooking. (Annexes 8 and 10)

UBP propositions 3 : Interface planning

<u>UBP propositions : Interface planning</u>

Critical revision:

The print function should be added and a menu for 30 days instead of 10 days may be proposed.

Major revisions

1. In the long term, the minimum water quantities that need to be drunk should be added. Therefore, we must calculate the water requirement for the crew (the sum of the requirements of each crew member) and then subtract the water provided by each astronaut. This will ensure that the crew must still drink.

2. Furthermore it would be essential to create a stock management system between the harvesting stage and the cooking stage. The team could enter their fresh plant production in the stock and the system would remove it again when the dishes are added to the menu.

3. A separate menu per crew member: a concept or a reality?

TN 98.3.33	Management of the accumulated food data		
IPL			
This document is	This document is confidential property of the MELiSSA partners and shall not be used, duplicated, modified or		
transmitted without their authorization			
Memorandum of Understanding 19071/05/NL/CP			
	~		



page 26 of 62

UBP propositions 4 : Interface tools

UBP propositions : Interface tools

Critical revision:

1. The food or recipe weight that relates the nutritional composition is not specified, it should be indicated, and it is 100g.

2. Dietitians should be able to save stabilized and processed ingredients (see changes in permission table).

Minor revision

The code of each ingredient must be indicated because it is an international code for food (Langual code) (Vasquez-Caicedo et al, 2005).

Major revision

Ergonomics of ingredients management interface should be revised. Due to the Labor harvest index it should be useful to add parameters (volume, mass, time) for future ESM calculation.

UBP propositions 5 : Conclusion – General critical revision

UBP propositions : Conclusion : General critical revision

1. A track changes tool should be added to the database to ensure its proper development

2. A reference tag should be associated to the data (composition / recipes / dishes composition..)

3. A technical document for the database and the interface is required to maintain the knowledge of the software and transfer the knowledge to new developer's teams.

4. In this way, conceptual schemes have been developped to explain the biological philosophy between the different data base tables.

TN 98.3.33	Management of the accumulated food data		
IPL			
This document is	This document is confidential property of the MELiSSA partners and shall not be used, duplicated, modified or		
transmitted without their authorization			
Memorandum of Understanding 19071/05/NL/CP			
	<u> </u>		

MELissa



Technical Note

issue 1 revision 0 -

page 27 of 62

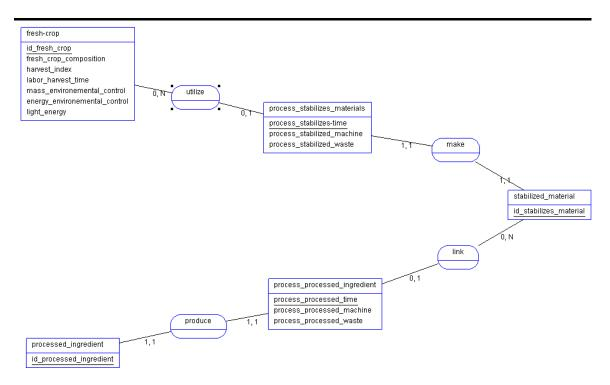


Figure 1 : Biological philosophy between the different data base tables.

Management of the accumulated food data		
This document is confidential property of the MELiSSA partners and shall not be used, duplicated, modified or		
transmitted without their authorization		
Memorandum of Understanding 19071/05/NL/CP		



5 References

- BERNAL G. (2009) : Expertise et optimisation de la base de données MELiSSA, Université Blaise Pascal.
- BOGNÁR A: Tables on weight yield of food and retention factors of food constituents for the calculation of nutrient composition of cooked foods (dishes). Berichte der Bundesforschungsanstalt für Ernährung BFE - R - 02-03, Karlsruhe, 2002
- BOGNÁR, A., Nährstoffverluste bei der haushaltsmäßigen Zubereitung von Lebensmitteln. AID VerbraucherDienst informiert, 1988.
- INFOODS Guidelines for Describing Foods: Α Systematic Approach Describing Foods Facilitate International to to Exchange of Food Composition Data Stewart Truswell, *,†,1 Deborah J. Bateson, † Kathryn C. Madafiglio, † Jean A. T. Pennington, *,‡ William M. Rand, *,§ AND John C. Klensin *, ||; COMMITTEE REPORT Received October 28, 1988, and in revised form October 26, 1990
- John C. KLENSIN, Diane FESKANICH, Victor LIN, A. Stewart TRUSWELL, and DAVID A. T. SOUTHGATE Identification of Food Components for INFOODS Data Interchange The United Nations University, 1989
- LOISON S. (2010): Expertise et optimisation de la base de données MELiSSA, Université Blaise Pascal.
- PIETERS S. (juin 2010): Technical note 3.33 Melissa food database, Institut Paul Lambin.
- REINIVUO H, LAITINEN K: Proposal for the harmonisation of recipe calculation procedures (D2.2.12/M2.2.4). EuroFIR, 2007.
- VÁSQUEZ-CAICEDO AL, BELL S, HARTMANN B: Report on collection of rules on use of recipe calculation procedures including the use of yield and retention factors for imputing nutrient values for composite foods (D2.2.9). EuroFIR, 2008.

TN 98.3.33	Management of the accumulated food data		
IPL			
This document is	This document is confidential property of the MELISSA partners and shall not be used, duplicated, modified or		
transmitted without their authorization			
Memorandum of Understanding 19071/05/NL/CP			



Technical Note

issue 1 revision 0 -

page 29 of 62

Nutrients	Units	Moon	Mars
Energy expenditure	kilocalories (kcal) or kilojoules (kJ) 1 kJ = 4.184 kcal	40-45 kcal.kg ⁻¹ .d ⁻¹ Example : M :70 kg = 2800-3150 kcal W : 56 kg = 2240- 2520 kcal	40-45 kcal.kg ⁻¹ .d ⁻¹ Example : M :70 kg = 2800-3150 kcal W : 56 kg = 2240- 2520 kcal
		$\begin{array}{l} M: < 30 \ y. \ 1.7*(15.3*W+679) \\ M: > 30 \ y. \ 1,7*(11,6*W+879) \\ W: < 30 \ y. \ 1,6*(14,7*W+496) \\ W: > 30 \ y. \ 1,6*(8,7*W+829) \\ & Example: \\ M: 70 \ kg < 30 \ y. = 2975 \ kcal \\ M: 70 \ kg > 30 \ y. = 2875 \ kcal \\ W: 56 \ kg < 30 \ y. = 2110 \ kcal \\ W: 56 \ kg > 30 \ y. = 2105 \ kcal \\ \end{array}$	$\begin{array}{l} M: < 30 \text{ y. } 1.7*(15.3*W+679) \\ M: > 30 \text{ y. } 1,7*(11,6*W+879) \\ W: < 30 \text{ y. } 1,6*(14,7*W+496) \\ W: > 30 \text{ y. } 1,6*(8,7*W+829) \\ & \text{Example :} \\ M: 70 \text{ kg} < 30 \text{ y. } = 2975 \text{ kcal} \\ M: 70 \text{ kg} > 30 \text{ y. } = 2875 \text{ kcal} \\ W: 56 \text{ kg} < 30 \text{ y. } = 2110 \text{ kcal} \\ W: 56 \text{ kg} > 30 \text{ y. } = 2105 \text{ kcal} \\ \end{array}$
EVA	kJ/h (kcal/h)	M: 500 – 1300 (120-310) W: 670 (160)	TBD
	kJ.kg ⁻¹ .h ⁻¹ kcal.kg ⁻¹ .h ⁻¹	$M : 10.5 \pm 2.4 (2.5 \pm 0.6) W : 10.9 \pm 2.3 (2.6 \pm 0.6)$	TBD
Moon :Driving or riding in the lunar rover (Schoeller, 2000)	kJ/h (% less at earth)	510 (40%)	Comprise between 40 and 0% of earth expenditure
Moon : various experiments outside the lunar module (Schoeller, 2000)	kJ/h (% less at earth)	950 (49)	Comprise between 49 and 0% of earth expenditure
Moon : general activities (Schoeller, 2000)	kJ/h (% less at earth)	1150 (28)	Comprise between 28 and 0% of earth expenditure
Protein	% total energy consumed	10-15 (max 25)	10-15 (max 25)
	g N g/ energy(no protein)	First 2 months : 1.5 to 1.7 $g.kg^{-1}.d^{-1}$ after 1.2 $g.kg^{-1}.d^{-1}$ Minimum 0.8 $g.kg^{-1}.d^{-1}$ 1g N / 150 - 200 kcal	First 2 months : 1.5 to 1.7 g.kg ${}^{1}.d^{-1}$ after 1.2 g.kg ⁻¹ .d ⁻¹ Minimum 0.8 g.kg ⁻¹ .d ⁻¹ 1g N / 150 – 200 kcal
TN 98.3.33		Anagement of the accumulated food	l data
IPL This document is confide		ne MELiSSA partners and shall not be us	sed, duplicated, modified or
		itted without their authorization m of Understanding 19071/05/NL/CP	

Annex 1: Nutritional requirement estimates for a moon and mars mission



Technical Note

issue 1 revision 0 -

page 30 of 62

Nutrients	Units	Moon	Mars
Indispensable amin	0		
acids			
Histidine	mg/g protein	15	15
	mg/kg per day	10	10
Isoleucine	mg/g protein	30	30
	mg/kg per day	20	20
Leucine	mg/g protein	59	59
	mg/kg per day	39	39
Lysine	mg/g protein	45	45
	mg/kg per day	30	30
Methionine an Cysteine		22	22
	mg/kg per day	15	15
Methionine	mg/g protein	16	16
	mg/kg per day	10	10
Cysteine	mg/g protein	6	6
	mg/kg per day	4	4
Phenylalanine & Tyrosine	k mg/g protein	38	38
	mg/kg per day	25	25
Threonine	mg/g protein	23	23
	mg/kg per day	15	15
Tryptophane	mg/g protein	6	6
	mg/kg per day	4	4
Valine	mg/g protein	39	39
	mg/kg per day	26	26
Total indispensabl amino acids	e mg/g protein	277	277
	mg/kg per day	184	184
TN 98.3.33	Ν	Ianagement of the accumulated food	data
IPL This document is con	fidential property of th	e MELiSSA partners and shall not be us	
		itted without their authorization m of Understanding 19071/05/NL/CP	



Technical Note

issue 1 revision 0 -

page 31 of 62

Nutrients	Units	Moon	Mars
Carbohydrates	% total energy consumed	50 - 55 (45 - 65)	50 - 55 (45 - 65)
	g	$4-6 \text{ g.kg}^{-1}.\text{d}^{-1}$ Before EVA : 1-4 g.kg ⁻¹ .d ⁻¹ , 1- 4 h before During EVA, at least 37g CHO/hour or 1 g CHO.kg ⁻¹ .h ⁻¹	$4-6 \text{ g.kg}^{-1}.\text{d}^{-1}$ Before EVA : 1-4 g.kg ⁻¹ .d ⁻¹ , 1- 4 h before During EVA, at least 37g CHO/hour or 1 g CHO.kg ⁻¹ .h ⁻¹
Added sugar	% total energy consumed	<10	<10
Total fiber	g	>30 g	>30g
Fat	% total energy consumed	20-35	20-35
n-6 polyunsaturated fatty acids (linoleic acid)	% total energy consumed g	5 - 10	5 - 10
n-3 polyunsaturated fatty acids (a- linolenic acid)	% total energy consumed	0,6 – 1.2	0,6 – 1.2
Saturated and trans	g % total	nd	nd
fatty acids	energy	lid	nd
Fluid	ml per kcal	1-1.5	1-1.5
	Litres	M : 3-4.5 W : 2,1-3.1 At least 2000 ml/d	M : 3-4.5 W : 2,1-3.1 At least 2000 ml/d
	If physical activity or EVA	Min 600 ml/h of effort	Min 600 ml/h of effort
Vitamin A (includes	µg retinol	M : 1000	M : 1000
provitamin A	equivalent	W: 1000	W : 1000
carotenoids)		Max : 3000	Max : 3000
Vitamin D (calciferol)	μg	M : 5-10 W : 5-10 Max : 50 risk of deficiency	M : 5-10 W : 5-10 Max : 50 risk of deficiency
TN 98.3.33 IPL This document is confide		Management of the accumulated food he MELiSSA partners and shall not be us	
	transr	nitted without their authorization	sou, auplicatou, moulliou of

Memorandum of Understanding 19071/05/NL/CP



Technical Note

issue 1 revision 0 -

page 32 of 62

Nutrients	Units	Moon	Mars
Vitamin E (a-	mg α-	M : 10-20	M : 10-20
tocopherol)	tocopherol	W:10-20	W : 10 - 20
	equivalent	Max : 300	Max : 300
Vitamin K	μg	M : 50-70	M : 65-120
	10	W: 50-70	W :55-90
		Max : nd	Max : nd
Vitamin C (ascorbic	mg	M : 75-100	M : 75-100
acid,	-	W : 75 -100	W : 75 -100
dehydroascorbic		Max : 2000	Max : 2000
acid)			
Vitamin B12	μg	M : 2.4	M: 2.4
(cobalamin)		W : 2.4	W : 2.4
		Max : nd	Max : nd
		risk of deficiency	risk of deficiency
Vitamin B6	mg	M : 1.3 - 2	M : 1.3 - 2
(pyridoxal,		W : 1.3 - 2	W : 1.3 - 2
pyridoxine,		Max : 100	Max : 100
pyridoxamine, 5'-			
phosphates (PLP,			
PNP, PMP)			
Thiamin	mg	M: 1.2 – 1.5	M: 1.2 – 1.5
(B1; aneurine)		W : 1.1 -1.5	W : 1.1 -1.5
		Max : nd	Max : nd
Riboflavin	mg	M : 1.3 - 2	M : 1.3 - 2
(B2)		W :1.1 - 2	W :1.1 - 2
		Max : nd	Max : nd
		risk of deficiency	risk of deficiency
Folate	μg	M : 400	M : 400 or more ?
		W : 400	W : 400 or more ?
		Max : 1000	Max : 1000
Niacin	mg Niacin	M : 16 - 20	M : 16 - 20
	equivalents	W:14-20	W : 14 - 20
		Max : 35	Max : 35
Biotin	μg	M : 30	M : 30
		W:30	W:30
		Max :nd	Max :nd
Pantothenic Acid	mg	M : 5	M : 5
		W : 5	W : 5
		Max :nd	Max :nd
		M : 1200	M : 1200
Calcium	mg	W : 1200	W : 1200

This document is confidential property of the MELiSSA partners and shall not be used, duplicated, modified or			
	transmitted without their authorization		
	Memorandum of Understanding 19071/05/NL/CP		



Technical Note

issue 1 revision 0 -

page 33 of 62

Nutrients	Units	Moon	Mars
		Max : 2500	Max : 2500
Phosphorus	mg	M : 800	M : 800
-	-	W : 800	W : 800
		Max : 4000	Max : 4000
Calcium/Phosphorus		1.5	1.5
Magnesium	mg	M :260 - 420	M :260 - 420
-	-	W : 220 - 320	W : 220 - 320
		Max : 3500	Max : 3500
Sodium	mg	M : 2000-2500	M : 2000-2500
	C	W : 2000-2500	W : 2000-2500
		Max : 3500	Max : 3500
Chloride	mg	M: 3000-3800	M : 3000-3800
	C	W: 3000-3800	W: 3000-3800
		Max : 5400	Max : 5400
Potassium	mg	M: 3000-4000	M : 3000 - 4000
	U	W: 3000-4000	W : 3000 - 4000
		Max : nd	Max : nd
Iron	mg	M:10	M:10
	e	W:10	W : 19.6
		Max : 45	Max : 45
		risk of deficiency	risk of deficiency
Copper	mg	M: 1.5 – 3.0	M : 1.5- 3.0
	8	W: 1.5 - 3.0	W: 1.5 – 3.0
		Max : 5.0	Max : 5.0
Manganese	mg	M : 2.0	M : 2.0
		W : 2.0	W : 2.0
		Max : 5.0	Max : 5.0
Fluoride	mg	M:3	M:3
	8	W:3	W:3
		Max : 10	Max : 10
Zinc	mg	M : 4.2 - 15	M : 4.2 - 15
-	8	W:3-15	W:3-15
		Max : 40	Max : 40
Selenium	μg	M : 70	M:70
	r 0	W:60	W : 60
		Max : 400	Max : 400
Iodine	μg	M : 150	M : 150
	ro	W : 150	W: 150
		Max :1100	Max :1100
		Risk of deficiency	Risk of deficiency
Chromium	μg	M:35	M : 35
TN 98.3.33		langement of the account lated for a 1	
IN 98.3.35 IPL	IVI	lanagement of the accumulated food da	ata
	tial property of the	e MELiSSA partners and shall not be used	duplicated modified or

transmitted without their authorization Memorandum of Understanding 19071/05/NL/CP



Technical Note

issue 1 revision 0 -

page 34 of 62

Nutrients	Units	Moon	Mars
		W : 25	W : 25
		Max : 250 as supplement	Max : 250 as supplement
Molybdene	μg	M: 45-50	M: 45-50
		W : 45 - 50	W : 45 - 50
		Max : 2000	Max : 2000
Choline	mg	M : 550	M : 550
		W: 425	W: 425
		Max :nd	Max :nd
Arsenic	mg	M: nd	M : nd
		W : nd	W : nd
		Max :nd	Max :nd
Boron	mg	M : nd	M : nd
		W : nd	W : nd
		Max :nd	Max :nd
Nickel	mg	M: nd	M : nd
		W : nd	W : nd
		Max :1	Max :1
Silicon	mg	M : nd	M : nd
		W :nd	W :nd
		Max :nd	Max :nd
Vanadium	mg	M: nd	M : nd
		W : nd	W : nd
		Max : 1.8	Max : 1.8
Inorganic sulfate	mg	M : nd	M : nd
		W : nd	W : nd
		Max :nd	Max :nd

Male astronaut weight preflight 75 kg, In flight 73kg

Management of the accumulated food data		
-		
This document is confidential property of the MELiSSA partners and shall not be used, duplicated, modified or		
transmitted without their authorization		
Memorandum of Understanding 19071/05/NL/CP		

Technical Note



issue 1 revision 0 -

page 35 of 62

TAGNAME WITH UNIT	Component name	Definition	Unit	maxima number d decimal points
ESSENTIALS				
DEN	Density		g/mL	
EDIBLE	Edible portion coefficient			
ENERC(KJ) (STANDARDIZED)	Energy (standardized)	sum of carbohydrates x 17 + protein x 17 + fat x 37 + alcohol x 29 + dietary fibre x 8 sum of carbohydrates	kJ	
ENERC(KCAL) (STANDARDIZED)	Energy (standardized)	x 4 + protein x 4 + fat x 9 + alcohol x 7 + dietary fibre x 2	kcal	
WATER	Water		g	
XN	conversion factor to calculate total protein from nitrogen			
NT	Nitrogen, total		g	
PROTCNT	protein, total; calculated from total nitrogen		g	
PROPLA	protein from plant origin		g	
PROANI	protein from animal origin		g	
FAT (STANDARDIZED)	fat, total (standardized)		g	
FASAT	fatty acids, total saturated		g	
FAMS	fatty acids, total monounsaturated		g	
FAPU	fatty acids, total polyunsaturated		g	
FATRN	fatty acids, total trans		g	
CHOL-	Cholesterol, method unknown		mg	
CHOAVLDF (STANDARDIZED)	carbohydrate, available; calculated by difference (standardized)		g	
STARCH	starch, available		g	
SUGAR	sugar		g	
ADSUGAR	sugar, added		g	
FIBTG (STANDARDIZED)	fibre, total dietary; determined gravimetrically by the AOAC total dietary fibre method (Prosky and similar methods) (standardized)		q	
FIB-	fibre; method of determination unknown or mixed methods		g	

Annex 2: List of nutrients to include in MELiSSA food database based on INFOODS standards

TIN 98.3.33	Management of the accumulated food data		
IPL			
This document i	This document is confidential property of the MELiSSA partners and shall not be used, duplicated, modified or		
transmitted without their authorization			
Memorandum of Understanding 19071/05/NL/CP			



issue 1 revision 0 -

page 36 of 62

FIBINS	Fibre, water-insoluble		g	2
FIBSOL	Fibre, water-soluble		g	2
ALC	alcohol		g	2
MINERALS			Ŭ	
ASH	ash		g	2
CA	calcium		mg	2
FE	iron		mg	2
MG	magnesium		mg	2
P	phosphorus		mg	2
К	potassium		mg	2
NA	sodium		mg	2
CLD	Chloride		mg	2
ZN	Zinc		mg	2
CU	copper		mg	2
MN	manganese		mg	2
ID	iodine		μg	2
FD	Fluoride		μg	2
МО	Molybdenum		μg	2
SE	selenium		μg	2
СО	cobalt		μg	2
В	Boron		μg	2
BRD	Bromide		μg	2
NI	Nickel		μg	2
Cr	Chromium		μg	2
V	Vanadium		μg	2
As	Arsenic		μg	2
VITAMINS				
	vitamin A; retinol activity			
(STANDARDIZED) CHOOSEN BETWEEN	equivalent (standardized)			
VITA_RAE AND VITA			μg	2
VITA	vitamin A; calculated by summation of the vitamin A activities of retinol and the active carotenoids	Total vitamin A activity = mcg retinol + 1/6 mcg beta-carotene + 1/12 mcg other provitamin A carotenoids.		2
	retinol		μg	2
RETOL	beta-carotene equivalents	This value is the sum of the beta-carotene plus ½ the quantity of the other carotenoids with	μĝ	
CARTBEQ	vitamin D (D2+D3)	vitamin A activity	μg	2
VITD (STANDARDIZED)	(standardized)		μg	2

TN 98.3.33	Management of the accumulated food data		
IPL			
This document is	This document is confidential property of the MELiSSA partners and shall not be used, duplicated, modified or		
transmitted without their authorization			
Memorandum of Understanding 19071/05/NL/CP			

Technical Note



Technical Note

issue 1 revision 0 -

page 37 of 62

vitamin D a minutant	Vitamin D3 + 5 x 25-			~
vitamin D equivalent	hydroxycholecalciferol	μg		2
summation of the vitamin E				
activities of the active				
equivalents (standardized)	tocopherol	mg		2
		mg		2
		μg		2
		mg		2
		mg		2
(standardized)		ma		2
pantothenic acid	ryptopriari	Ť		2
		my		2
calculated by summation				
		mg		2
		ua		2
folate, dietary folate	Dietary folate	r9		
equivalent				
	acid			
				2
biotin	aciu)			2
vitamin B-12				2
vitamin C (standardized)	L-ascorbic acid + L-	μg		2
	dehydroascorbic acid	mg		2
Fructoso		a		2
				2
				2
		3		
				2
				2
Saccharose		g		2
		g	_	2
C 6:0		g		2
C 8:0		3		2
	activities of the active tocopherols and tocotrienols; expressed as alpha-tocopherol equivalents (standardized) alpha-tocopherol vitamin K, total thiamin riboflavin niacin equivalents, total (standardized) pantothenic acid vitamin B-6, total; calculated by summation (standardized) folate, total; microbiological assay (standardized) folate, dietary folate equivalent biotin	vitamin D equivalenthydroxycholecalciferolvitamin E ; calculated by summation of the vitamin E activities of the active tocopherols and alpha-tocopherolVITE = a-tocopherol + 0.1 g-tocopherol + 0.1 d- tocopherol + 0.1 d- tocopherolalpha-tocopherolVITE = a-tocopherol + 0.1 g-tocopherol + 0.1 d- tocopherolalpha-tocopherolVITE = a-tocopherol + 0.1 d- tocopherol + 0.1 d- tocopherolalpha-tocopherolVITE = a-tocopherol + 0.1 d- tocopherolalpha-tocopherolVITE = a-tocopherol + 0.1 d- tocopherolalpha-tocopherolInterventionvitamin K, totalVITE = a-tocopherol + 0.1 d- tocopherolniacin equivalents, total (standardized)NIAEQ = niacin + 1/60 tryptophanpantothenic acidDietary folate equivalent (DFE) = food folate (pteroylpolyglutamates) + 1.7 x synthetic folic acid (pteroylmonoglutamic acid)biotinVitamin B-12vitamin C (standardized)L-ascorbic acid + L- dehydroascorbic acidFructoseIntervention AmylopectinAmylopectinAmylopectinAmylopectinIntervention SaccharoseInterventionIntervention Saccharose	vitamin D equivalenthydroxycholecalciferolµgvitamin E : calculated by summation of the vitamin E activities of the active tocopherols and tocopherols and alpha-tocopherol = equivalents (standardized)VITE = a-tocopherol + 0.4 b-tocopherol + 0.1 g-tocopherol + 0.01 d- icoopherol = 0.01 d- g-tocopherol = 0.01 d- mgvitamin K, totalµgvitamin K, totalµgriboflavinmgniacin equivalents, total (standardized)NIAEQ = niacin + 1/60 tryptophanvitamin B-6, total; calculated by summation (standardized)mgfolate, total; microbiological assay (standardized)mgfolate, total; microbiological acid (pteroylpolyglutamates) + 1.7 x synthetic folic acid (pteroylponoglutamic acidµgbiotinµgvitamin B-12µgvitamin C (standardized)L-ascorbic acid + L- dehydroascorbic acidfructosegGlucosegAmylopectingAmylosegDextrinsgacidg	vitamin D equivalenthydroxycholecalciferolµgvitamin E ; calculated by summation of the vitamin E activities of the active tocopherols and equivalents (standardized)VITE = a-tocopherol + 0.4 b-tocopherol + 0.1 g-tocopherol + 0.01 d- tocopherolmgalpha-tocopherolmgµgvitamin K, totalµgvitamin R, totalmgriboflavinmgniacin equivalents, total (standardized)NIAEQ = niacin + 1/60 tryptophanriboflavinmgniacin equivalents, total (standardized)mgvitamin B-6, total; calculated by summation (standardized)Dietary folate equivalent (DFE) = food folate, total; microbiological acid (pteroylpolyglutamates) + 1.7 x synthetic folic acid (pteroylpolyglutamates) + 1.7 x synthetic folic acid (pteroylpol

This document is confidential property of the MELiSSA partners and shall not be used, duplicated, modified or transmitted without their authorization Memorandum of Understanding 19071/05/NL/CP



issue 1 revision 0 -

page 38 of 62

F10D0	C 10:0	g	2
F12D0	C 12:0	g	2
F14D0	C 14:0	g	2
F15D0	C 15:0	g	2
F16D0	C 16:0	g	2
F17D0	C 17:0	g	2
F18D0	C 18:0	g	2
F20D0	C 20:0	g	2
F22D0	C 22:0	g	2
F24D0	C 24:0	g	2
F14D1CN5	C 14:1 cis, n-5	g	2
F16D1CN7	C 16:1 cis n-7	g	2
F18D1N9	C 18:1, n-9	g	2
F18D1CN7	C 18:1, cis n-7	g	2
F20D1CN11	C 20:1, n-11	g	2
F22D1CN9	C 22:1, n-9	g	2
F22D1CN11	C 22:1, n-11	g	2
F24D1CN9	C 24:1, cis, n-9	g	2
F18D2CN6	C 18:2, cis, n-6	g	2
F18D3CN3	C 18:3, cis, n-3	g	2
F18D4CN3	C 18:4, cis, n-3	g	2
F20D4CN6	C 20:4, cis, n-6	g	2
F20D5CN3	C 20:5, cis, n-3	g	2
F22D5CN3	C 22:5, cis, n-3	g	2
F22D6CN3	C 22:6, cis, n-3	g	2
FAPUN3	Sum n-3 fatty acids	g	2
FAPUN6	Sum n-6 fatty acids	g	2
AMINO ACIDS			
ILE	Isoleucin	mg	2
LEU	Leucine	mg	2
LYS	Lysine	mg	2
MET	Methionine	mg	2
CYS	Cystine	mg	2
PHE	Phenylalanine	mg	2
TYR	Tyrosine	mg	2
THR	Threonine	mg	2
TRP	Tryptophan	mg	2
VAL	Valine	mg	2
ARG	Arginine	mg	2

Technical Note

 TN 98.3.33
 Management of the accumulated food data

 IPL
 This document is confidential property of the MELiSSA partners and shall not be used, duplicated, modified or transmitted without their authorization

 Memorandum of Understanding 19071/05/NL/CP



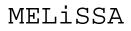
issue 1 revision 0 -

page 39 of 62

HIS	Histidine	mg	2
ALA	Alanine	mg	2
ASN	Aspartic acid	mg	2
GLU	Glutamic acid	mg	2
GLY	Glycine	mg	2
PRO	Proline	mg	2
SER	Serine	mg	2
POLYPHENOLS			
POLYPHEN	polyphenols	mg	2
LYCPN	lycopene	μg	2
LUTN	lutein	μg	2
LUTNZEA	Lutein+Zeaxanthin	hà	2
ANTHOCYAND	Anthocyanidins	μg	
FLAVONOLS	flovonols	μg	2
	Monomeric flavanols	μg	2
FLAVANONES	Flavanones	μg	2
ISOFLVND	Total Isoflavonoids	μg	2
DDZEIN	Daidzein	μg	2
GNSTEIN	Genistein	μg	2
OTHERS			
HISTN	Histamine	mg	2
SEROTN	Serotonine	Mg	2
TRYPN	Tryptamine	μg	2
TYRA	tyramine	μg	2
PURN	Purines	mg	2
NITRA	Nitrates	mg	2
NITRI	Nitrites	mg	2
SULFT	Sulfates	mg	2
PLOLS	Polyols	g	2
OXAACT	Oxalic acid	mg	2

Technical Note

TN 98.3.33	Management of the accumulated food data						
IPL							
This document	is confidential property of the MELiSSA partners and shall not be used, duplicated, modified or						
	transmitted without their authorization						
Memorandum of Understanding 19071/05/NL/CP							



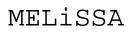


Technical Note

issue 1 revision 0 -

page 40 of 62

Annex 3: Anthropometrical data	
GENERAL MEASUREMENTS	
Height (m)	
Weight (kg)	
	= Weight (kg)/Height (m)²
	Body surface:
Body surface (m ²)	
IMPEDANCEMETRY	
Impedance (ohm)	Given by impedancemetry
Fat mass (%)	Given by impedancemetry
	= (weight(kg) * fat(%)) / 100
	= 100-Fat mass(%)
	= (weight (kg)* Lean mass(%))/100
Min. Lean mass (kg)	
Max. Lean mass (kg)	
	Given by impedancemetry
	= (weight (kg)*Total water(%))/100
SKIN FOLDS	
Biceps (mm)	
Triceps (mm)	
Shoulder blade (mm)	
Supraspinal (mm)	
Hip (mm)	
Chest (mm)	
Abdomen (mm)	
Front Thigh (mm)	
Back Thigh (mm)	
calf (mm)	
Cheek (mm)	
Chin (mm)	
Ribs (mm)	
Knee (mm)	
% Fat Mass 3 folds	Jackson & Pollock method (1978; 1980). Fat ratio calculated from the sum of 3 folds: (M) chest, abdomen, thigh (F) triceps, hip, thigh Male: g = 1.1098 - 0.0008267*s + 0.0000016*s^2 - 0.0002574*age Female: g = 1.09949 - 0.0009929*s + 0.0000023*s^2 - 0.0001392*age % Fat = ((4.95/g)-4.5) * 100
% Fat Mass 4 folds	A=Sum 3 folds(mm) Durnin & Womersley method (1974). Fat ratio calculated from the sum of 4 folds: biceps, triceps, shoulder blade, hip A = Age d = 1,1714 - 0.063 * log(S) - 0.000406*A
TN 98.3.33	Management of the accumulated food data
IPL	-
This document is confidential property o	f the MELiSSA partners and shall not be used, duplicated, modified or
tran	smitted without their authorization
Memoran	dum of Understanding 19071/05/NL/CP



MELESSA

Technical Note

issue 1 revision 0 -

page 41 of 62

	Fat mass [%] = 495 / d - 450
	Yuhasz Equation for men:
	% Body Fat = (0.1051 x sum of <u>triceps</u> , <u>subscapular</u> , <u>supraspinale</u> , <u>abdominal</u> , thigh, calf) + 2.585
% Fat MAss 6 folds	Yuhasz equation for women:
	% Body Fat = (0.1548 x sum of <u>triceps</u> , <u>subscapular</u> , <u>supraspinale</u> , <u>abdominal</u> ,
	$\frac{\text{thigh}}{1000}$, $\frac{\text{calf}}{1000}$ + 3.580
	And figure for man and figure for women
PERIMETERS	
Wrist perimeters (cm)	
Right arm (cm)	MAC(am) = CP(am) [0.2] Av Tricinital din fold (mm)*0]
Muscular arm circonference (mm)	MAC (cm) = CB (cm) - [0,314 x Tricipital skin fold (mm)*2] (minimum = 170 mm men and 160 mm women)
biceps contracted (cm)	
Left arm (cm)	
Right forearm (cm)	
Left forearm (cm)	
Shoulders (cm)	
Chest (cm)	
Waist (cm)	
Navel (cm)	1
Hip (cm)	
Pubis (cm)	
Right thigh (cm)	
Left thigh (cm)	
Right calf (cm)	
Left calf (cm)	
Waist/Hip ratio	Ratio: Waist/Hip
	Morphology deducted from ratio: Waist/Hip
Morphology	Android: ratio > 1.0 (for men) or 0.85 (for women) Gynoid: ratio < 0.9 (for men) or 0.70 (for women)
	Mixed: in other cases

TN 98.3.33	Management of the accumulated food data					
IPL	•					
This document is	This document is confidential property of the MELiSSA partners and shall not be used, duplicated, modified or					
	transmitted without their authorization					
Memorandum of Understanding 19071/05/NL/CP						
	<u>v</u>					



Technical Note

issue 1 revision 0 -

page 42 of 62

Annex 4 : Yuhatz skin folds table for men

Date:	3		Nom:			50.00			
Poids:	(kg)						_		
				Mesu	resen mm				***
Classification	Poitrine	Triceps	Sous-sca- pulaire	Sus- illaque	Abdomen	Face antérieure de la cuisse	Total de	% graisse	Score
Déficient		0.0 0.2	0.0			Ó.O		4002 0090 4	100 95 90
Très mince	0.8	1.2 2.1 3.1	1.4 2.8 4.2	0.0 1.2	0.0 1.9	1.5 3.1 5.2	3.1 12.9 23.7	3.8 4.9 5.9	85 80 75
Mince	2.8 4.8 6.8	4.0 5.0 6.0	5.6 7.0 8.4	3.6 6.1 8.5	4.3 6.7 9.2	7.0 8.9 10.7	32.5 42.3 52.3	6.7 7.7 8.7	70 65 60
Moyan	8.8 10.8 12.8	7.9 8.8 9.8	9.8 11.2 12.6	11.0 13.5 15.9	11.6 14.0 16.4	12.6 14.4 16.2	61.9 72.0 81.5	9.7 10.6 11.5	55 50 45
Replet	14.8 16.8 18.8	10.8 11.7 12.7	14.0 15.4 18.8	18.3 20.8 23.2	18.8 21.2 23.7	18.1 19.9 21.8	91.3 101.1 110.9	12.5 13.4 14.4	40 35 30
Groe	20.8 22.8 24.8	13.6 14.6 15.6	18.2 19.6 21.0	25.7 28.2 30.8	28.1 28.5 30.9	23.6 26.4 27.3	120.7 130.5 140.3	15.4 16.3 17.2	25 20 15
Obese	28.8 28.8 30.8	16.5 17.5 18.4	22.4 23.8 25.2	33.0 35.5 38.0	33.4 35.7 35.2	29.1 30.9 32.7	150.1 160.1 170.0	18.2 19,2 2.1	10 5 0

TN 98.3.33	Management of the accumulated food data					
IPL						
This document is	This document is confidential property of the MELiSSA partners and shall not be used, duplicated, modified or					
	transmitted without their authorization					
Memorandum of Understanding 19071/05/NL/CP						



Technical Note

issue 1 revision 0 -

page 43 of 62

Annex 5 : Yuhatz skin folds table for women

		ablesu 2.4.	Mesu	res des plis	cutanés (en mm) chez la fermine	jeune.		
Date:			Nom:						
Poids:	(kg)		12						
- 14 3			12-000	Mes	urës en mm	B 1071			
Classification	Triceps	Sous-sca- pulaire	Sus- filaque		Face antérieure de la cuisse			% Se graisse	Score
Três mince	1.1 2.9	1.6 2.7 3.9	0.6	1.1	5.6 8.0 10.4	5.1 7.4 9.7	28.4 37.5 46.5	<8 <8 <8	100 95 90
Mince	4.6 6.3 8.1	5.0 6.1 7.2	2.0 3.4 4.8	3.4 5.8 8.1	12.8 15.2 17.8	12.0 14.3 16.6	55.6 64.7 73.7	8 10 12	85 80 75
déaie	9.8 11.6 13.3	8.4 9.5 10.6	6.2 7.5 8.9	10.4 12.7 15.0	20.0 22.4 24.8	18.9 21.2 23.5	82.8 91.8 100.9	14 16 16	70 665 60
Moyenne	15.0 16.8 18.5	11.8 12.9 14.1	10.3 11.7 13.1	17.3 19.8 21.9	27.2 29.6 32.0	25.8 28.1 30.4	109.9 119.0 128.0	20 22 24	55 50 45
Replète	20.3 22.0 23.7	15.2 16.3 17.4	14.4 15.8 17.2	24.2 26.5 28.9	34.4 36.8 39.2	32.7 35.0 37.3	137.1 146.1 155.2	26 28 30	40 35 30
Brosse	25.5 27.2 29.0	18.6 19.7 20.8	18.5 20.0 21.3	31.2 33.5 35.8	41.6 44.0 46.4	39.6 41.9 44.2	164.2 173.3 182.3	32 34 36	25 20 15
Obèse	31.7 33.4 35.2	22.0 23.1 24.2	22.7 24.1 25.5	38.1 40.4 42.7	48.8 51.2 53.6	46.5 48.8 51.1	191.4 200.4 209.5	> 36 > 36 > 36	10 5 0

TN 98.3.33	Management of the accumulated food data					
IPL						
This document is	This document is confidential property of the MELiSSA partners and shall not be used, duplicated, modified or					
	transmitted without their authorization					
Memorandum of Understanding 19071/05/NL/CP						

Technical Note



issue 1 revision 0 -

page 44 of 62

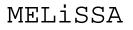
Annex 6 : System for describing MELiSSA plants, foods, ingredients

INFOODS System for Describing Foods

Use English, French, or Spanish, except for B1 and B2.

A. Source of food name(s) and descriptive terms. These may be discerned from the food obtained for analysis (visually and/or using label information), OR taken from a database (hard copy or tape), OR from a published paper, laboratory report, or thesis, OR obtained from someone familiar with the food. OR obtained from a combination of the above sources. B. Name and identification of the food 1. Name of food in a national language of the country (name of the national language). 2. Local name of food (name of local language or dialect). 3. Nearest equivalent name of this food in English, French, or Spanish. 4. Country or area in which sample of food was obtained. 5. Food group and code for this food in database used in the country (give database citation). 6. Food group and code for food in regional nutrient database (give database citation). 7. Codex Alimentarius or INFOODS food indexing group. Compare food against definitions of "single" and "mixed" (multi-ingredient) foods. For "single" food, answer Section C. For "mixed" food or if uncertain, answer Section D. C. Description of "single" foods 1. a. Food source (in English, French, or Spanish). b. Scientific name of food source (Latin). c. Variety, breed, or strain. 2. Part of plant or animal. 3. Country or area of origin. 4. Manufacturer's name and address. Batch or lot number. 5. Other ingredients (including additives).

L						
TN 98.3.33	Management of the accumulated food data					
IPL						
This docum	This document is confidential property of the MELiSSA partners and shall not be used, duplicated, modified or					
	transmitted without their authorization					
Memorandum of Understanding 19071/05/NL/CP						





page 45 of 62

issue 1 revision 0 -

- 6. Food processing and/or preparation; where processed/prepared.
- 7. Preservation method.
- 8. <u>Degree of cooking</u>.
- 9. <u>Agricultural production</u> conditions.

Technical Note

- 10. Maturity or ripeness.
- 11. Storage conditions.
- 12. Grade.
- 13. Container and food contact surface.
- 14. Physical state, shape, or form.
- 15. <u>Color</u>.
- 16. <u>Other descriptors</u> not covered above.
- 17. Availability and location of <u>photograph</u> or drawing of this food.

D. Description of "mixed" (multi-ingredient) foods

- 1. Ingredients and quantities if available; source of ingredient information.
- 2. <u>Recipe</u> procedure.
- 3. <u>Place</u> where multi-ingredient food was made.
- 4. Availability and location of <u>photograph</u> or picture.
- 5. <u>Manufacturer's</u> name and address.
- 6. <u>Container</u> and food contact surface.
- 7. <u>Preservation</u> method.
- 8. <u>Storage</u> conditions.
- 9. <u>Final preparation</u> of this multi-ingredient food.

E. Customary uses of food Optional for single or mixed foods

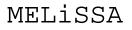
- 1. Typical portion weight and corresponding household measure or size.
- 2. Availability; frequency and season of consumption.
- 3. Usual place of food in the diet (time of day, place in meal, etc.).
- 4. Food <u>users</u>.
- 5. Specific <u>purposes</u> of the food; special claims.

The next section is essential information for all foods. It may be coupled with the numerical component data or with the food name.

F. Sampling and laboratory handling of food

- 1. Date of collection.
- 2. Weight(s) of sample(s).
- 3. Percentage edible portion; nature of edible portion.
- 4. Percentage of refuse; nature of refuse.

Management of the accumulated food data	
This document is confidential property of the MELiSSA partners and shall not be used, duplicated, modified or	
transmitted without their authorization	
Memorandum of Understanding 19071/05/NL/CP	
2	





Technical Note

issue 1 revision 0 -

page 46 of 62

- 5. Place of collection: supplier(s); type of outlet(s).

- 6. Handling between supplier and laboratory.
 7. Handling on arrival at laboratory.
 8. Laboratory storage and subsequent handling.
 9. Strategy for analyses.
- 10. Reason for doing analyses.

TN 98.3.33	Management of the accumulated food data	
IPL		
This document is	This document is confidential property of the MELiSSA partners and shall not be used, duplicated, modified or	
transmitted without their authorization		
Memorandum of Understanding 19071/05/NL/CP		
	<u> </u>	



Technical Note

issue 1 revision 0 -

page 47 of 62

Annex 7: INFOODS codes

progress codes	
	first compilation, conversion from the critical food
а	first compilation: copy values from the original food composition table
b	second compilation: completion of values but not complete
C	compilation completed: all first priority nutrients are completed
d	values rechecked and ready for printing
Food types	
R	Recipe or calculated based on a raw food
F	Food taken as such from FCT
tr	trace
Documentation at value or food leve	
est.	estimated
est. Z	estimated zero
calc.	calculated
calc. with mixed method	calculated with mixed method
calc. with recipe method	calculated with recipe method
calc. with ingredient method	calculated with ingredient method
Source types	
E	Value is imputed, estimated, or guessed
Α	Adapted from source food
S	According to standards
Z	Presumed zero
С	calculated
A	Analyzed
or	
AO	Original analytical data
ASC	Analytical data from scientific literature
AAG	Aggregated of analytical values
AI	From non-scientific journal publication
	From non-scientific journal publication
ESTIM	Imputed/estimated
ESTIM FCDB	V 1
	Imputed/estimated
FCDB LABEL TN 98.3.33	Imputed/estimated From food composition tables, databases or datasets
FCDB LABEL TN 98.3.33 IPL	Imputed/estimated From food composition tables, databases or datasets Food label, product information Management of the accumulated food data
FCDB LABEL TN 98.3.33 IPL This document is confidential property of	Imputed/estimatedFrom food composition tables, databases or datasetsFood label, product information



Technical Note

issue 1 revision 0 -

page 48 of 62

LC	Claim
MANUF	Supplied by manufacturer
HOST	Value created within host-system
RECIP	Calculated through recipes
ASSUM	Presumed value
Z	Assumed zero value
W	Unknown water value of derived sample
OTHER	
X	Other source type
Δ	Source type not known
dish based on 10	late 100g cooked 00g edible raw food /(raw) x 1/YF x RF
NV	Nutrient value
YF	yield factor
RF	retention factor
valtype	
>	more than
<	less than
tr	trace
<loq< th=""><th>under limit of quantification</th></loq<>	under limit of quantification
<lod< th=""><th>under limit of detection</th></lod<>	under limit of detection
halfLOQ	half of limit of quantification
halfLOD	half limit of detection
ND	non detected
MN	mean
MD	median
МО	mode
Units	
kg	kilogram
G	gram
mg	milligram
mcg	microgram
ng	nanogram
TN 98.3.33 IPL	Management of the accumulated food data
This document is	confidential property of the MELiSSA partners and shall not be used, duplicated, modified or transmitted without their authorization Memorandum of Understanding 19071/05/NL/CP



issue 1 revision 0 -

page 49 of 62

pg	picogram
Bq	Becquerel
L	Liter
mL	milliliter
uL	microliter
mmol	millimol
kJ	kilojoule
kcal	kilocalorie
ppm	parts per million
R	Ratio
X	not applicable
Base quantitiy/ denominator	
W	per 100g edible portion
Т	per 100g total food
D	per 100g dry weight
WKG	per kg edible portion
TKG	per kg total food
DKG	per kg dry weight
VL	per l food volume
V	per 100 ml food volume
Ν	per g total nitrogen
NH	per 100 g nitrogen
AS	per 100 g total amino acid
Р	per 100 g protein
TFA	per g total fatty acids
F	per 100 g total fatty acids
FT	per g total fat
FTG	per g fat as triglyceride equivalent
TF	per 100g total fat
TTG	per 100g fat as triglyceride equivalent
X	not applicable
Derivation Type	
Α	Analytical data

Technical Note

Management of the accumulated food data	
This document is confidential property of the MELiSSA partners and shall not be used, duplicated, modified or	
transmitted without their authorization	
Memorandum of Understanding 19071/05/NL/CP	



Technical Note

issue 1 revision 0 -

AI	Analytical data; from the literature or government;
	incomplete documentation
AR	Analytical data; derived by linear regression
AS	Analytical data; derived by summation of analytical data and assumed zero
BU	Based on another form of the food or similar food, unknown further procedures
BD	Based on same food; Drained solids from solids and liquids or vice versa (canned fruits and vegetables)
BFAN	Based on another form of the food or similar food; Concentration adjustment for Ash; Retention factors not used
BFCN	Based on another form of the food or similar food; Concentration adjustment for Carbohydrate; Retention factors not used
BFFN	Based on another form of the food or similar food; Concentration adjustment for Fat; Retention factors not used
BFFY	Based on another form of the food or similar food; Concentration adjustment for Fat; Retention factors used
BFNN	Based on another form of the food or similar food; Concentration adjustment for Non-fat solids; Retention factors not used
BFNY	Based on another form of the food or similar food; Concentration adjustment for Non-fat solids; Retentions factors used
BFPN	Based on another form of the food or similar food; Concentration adjustment for Protein; Retention factors not used
BFPY	Based on another form of the food or similar food; Concentration adjustment for Protein; Retention factors used
BFSN	Based on another form of the food or similar food; Concentration adjustment for Solids; Retention factors not used
BFSY	Based on another form of the food or similar food; Concentration adjustment for Solids; Retention factors used

TN 98.3.33	Management of the accumulated food data	
IPL		
This document is	This document is confidential property of the MELiSSA partners and shall not be used, duplicated, modified or	
transmitted without their authorization		
Memorandum of Understanding 19071/05/NL/CP		



Technical Note

issue 1 revision 0 -

BFYN	Based on another form of the food or similar food; Yield adjustment; Retention factors not used
BFZN	Based on another form of the food or similar food; No concentration adjustment; Retention factors not used
BFZY	Based on another form of the food or similar food; No concentration adjustment; Retention factors used
BNA	Based on another form of the same food or similar food: constituents normalized to total weight; vitamin A adjusted
CAU	Calculated from different food or average values of food category, unknown further procedures
CAAN	Calculated average values of food category for Ash; Retention factors not used
CACN	Calculated average values of food category for Carbohydrate; Retention factors not used
CAFN	Calculated average values of food category for Fat; Retention factors not used
CASN	Calculated average values of food category for Solids; Retention factors not used
CAZN	Calculated average values of food category; No adjustment; Retention factors not used
DA	Concentration adjustment using factor; derived from analytical data
DI	Concentration adjustment using factor; derived from imputed data
FLA	Estimated formulation based on ingredient list; Linear program used to estimate ingredients based on Analytical data
FLC	Estimated formulation based on ingredient list; Linear program used to estimate ingredients based on Claim on label/serving
FLM	Estimated formulation based on ingredient list; Linear program used to estimate ingredients based on manufacture's calculation for data per 100g edible food
JA	Aggregated data involving combinations of analytical data

Management of the accumulated food data		
This document is confidential property of the MELiSSA partners and shall not be used, duplicated, modified or		
transmitted without their authorization		
Memorandum of Understanding 19071/05/NL/CP		



Technical Note

page 52 of 62

JO	Aggregated data involving combinations of data with partial analytical data or aggregation of analytical data
LC	Label claim serving (g or %RDI or RDA) are back calculated by compiler to per 100g food
MA	Manufacturer supplied (industry or trade association) analytical data, incomplete documentation
MC	Manufacturer supplied; Calculated by manufacturer or unknown if analytical or calculated
ML	Manufacturer supplied; Value upon which manufacturer based label claim for fortified/enriched nutrient
NC	Nutrient that is based on other nutrient/s; calculated rather than analyzed
NP	Nutrient that is based on other nutrient/s; calculated by difference or summed (with or without activity factors)
NR	Nutrient that is based on other nutrient/s; value used directly, ex. fat from total fatty acids
PAE	Based on estimated segment reconstitution; Derived from analytical data;
РАК	Based on known segment reconstitution; Derived from analytical data; Known segment reconstitution
PIE	Based on estimated segment reconstitution; Derived from imputed data;
РІК	Based on known segment reconstitution; Derived from imputed data;
RA	Recipe; Approximate ingredient proportions (ex. combination of several recipes)
RC	Recipe; Cookbook
RF	Recipe; Formulary of standard products (formulary or standards of identity)
RK	Recipe; Known formulation (dissection data or proprietary formulation)
RKA	Recipe; Known formulation; No adjustments applied, combination of analytical data or aggregation of analytical data.
RKI	Recipe; Known formulation; No adjustments applied, combination of analytical data or aggregation of
TNL 00 2 22	

TN 98.3.33	Management of the accumulated food data	
IPL		
This document is	This document is confidential property of the MELiSSA partners and shall not be used, duplicated, modified or	
transmitted without their authorization		
Memorandum of Understanding 19071/05/NL/CP		




Technical Note

issue 1 revision 0 -

page 53 of 62

	analytical data
RP	Recipe; Per package directions (e.g. refrigerated
	dough, toast, cake mix)
RPA	Recipe; Per package directions; No adjustments
	applied, combination of analytical data or aggregation
	of analytical data
RPI	Recipe; Per package directions; no adjustments
	pplied, with partial analytical data or aggregation of
	nalytical data
S	Product standard, e.g. enrichment level
Т	Taken from another source-other food composition
	tables/databses
Z	Assumed zero
0	Other procedure used for imputing
Method Headline	
http://www.eurofir.org/eurofir/EuroFI	_
RThesauri.asp	
Quality control QC	
DO	
RS	replicate study
RP	replicate study recovery %
	recovery % Repeat analysis
RP	recovery % Repeat analysis Using in-house QC samples
RP RA	recovery % Repeat analysis Using in-house QC samples Monitoring precision by QC-charts
RP RA IHRM CHART CRM	recovery % Repeat analysis Using in-house QC samples Monitoring precision by QC-charts Using certified reference materials
RP RA IHRM CHART CRM ORM	recovery % Repeat analysis Using in-house QC samples Monitoring precision by QC-charts Using certified reference materials Other reference materials
RP RA IHRM CHART CRM ORM PT	recovery % Repeat analysis Using in-house QC samples Monitoring precision by QC-charts Using certified reference materials Other reference materials national/international laboratory performance study
RP RA IHRM CHART CRM ORM	recovery % Repeat analysis Using in-house QC samples Monitoring precision by QC-charts Using certified reference materials Other reference materials
RP RA IHRM CHART CRM ORM PT AC	recovery % Repeat analysis Using in-house QC samples Monitoring precision by QC-charts Using certified reference materials Other reference materials national/international laboratory performance study
RP RA IHRM CHART CRM ORM PT AC QI quality index	recovery % Repeat analysis Using in-house QC samples Monitoring precision by QC-charts Using certified reference materials Other reference materials Other reference materials national/international laboratory performance study accredititation for nutrient in this food matrix
RP RA IHRM CHART CRM ORM PT AC QI quality index A	recovery % Repeat analysis Using in-house QC samples Monitoring precision by QC-charts Using certified reference materials Other reference materials Other reference materials national/international laboratory performance study accredititation for nutrient in this food matrix high confidence in value
RP RA IHRM CHART CRM ORM PT AC QI quality index A B	recovery % Repeat analysis Using in-house QC samples Monitoring precision by QC-charts Using certified reference materials Other reference materials Other reference materials national/international laboratory performance study accredititation for nutrient in this food matrix high confidence in value good confidence in value
RP RA IHRM CHART CRM ORM PT AC QI quality index A B C	recovery % Repeat analysis Using in-house QC samples Monitoring precision by QC-charts Using certified reference materials Other reference materials Other reference materials national/international laboratory performance study accredititation for nutrient in this food matrix high confidence in value good confidence in value medium confidence in value
RP RA IHRM CHART CRM ORM PT AC QI quality index A B	recovery % Repeat analysis Using in-house QC samples Monitoring precision by QC-charts Using certified reference materials Other reference materials Other reference materials national/international laboratory performance study accredititation for nutrient in this food matrix high confidence in value good confidence in value

Management of the accumulated food data							
This document is confidential property of the MELiSSA partners and shall not be used, duplicated, modified or							
transmitted without their authorization							
Memorandum of Understanding 19071/05/NL/CP							



Technical Note



page 54 of 62

Annex 8: How do recipes and composite foods come to their nutritional values?

The most reliable method of identification of nutrient data is the food analysis in laboratories. However, food analyses are cost and time consuming. Therefore, calculation methods have been developed on the basis of analysis, which allow the determination of the nutrient content of many prepared foods.

There are generally two types of composite foods in food composition databases (FCDBs): recipes in the classic sense and simple processed food. Among the recipes in the classic sense there are dishes like sliced bread or a lasagne, while a simple processed food can be a grilled steak or boiled eggs. In both cases, the nutrient levels will be determined with the same method of calculation.

There is hardly any food that is not cooked in any form before consumption. Depending on the type and condition of the food and the desired end product, the required heat treatment will follow (e.g. boiling in water, frying in butter or steaming). The purpose of the preparation is to convert the food into an edible condition. The improvement of the hygienic and sensory properties of the food, an increase in the digestibility and usability (e.g. protein) and the removal of contaminants (e.g. heavy metals) are aspects, which play an important role.

The preparation, however, leads in addition to these desirable also to undesirable changes in nutritional content. Thus, by heating or boiling in water losses occur due to water-soluble and/or heat-sensitive nutrients (e.g. vitamins and minerals). If the nutrient content of a processed food product is used for the calculation of a composite food with many ingredients, these losses have to be taken into account. Two factors are used.

The **nutrient retention factor** does say something about how much of a nutrient is retained after the preparation of a foodstuff.

The **yield factor** provides information on weight changes during the food preparation, e.g. water absorption during cooking of pasta and water loss during the preparation of meat.

The Network of Excellence EuroFIR provides a proposal on the application of recipe calculation methods in handling and calculating food composition data (FCD). The following calculation is based on the EuroFIR approach for recipe calculation in FCDBs.

Steps fort he calculation of nutritional values of foods:

Step 1. Select recipe and analyse all details from cooking procedure & ingredient description Recipe: Omelette, fried Example: Nutrient: Riboflavin, determination of the riboflavin (Vitamin B2) content in Eggs Cooking method: Frying

Ingredients	Amount in recipe
TN 98.3.33	Management of the accumulated food data
IPL	
This document is	s confidential property of the MELiSSA partners and shall not be used, duplicated, modified or
	transmitted without their authorization
	Memorandum of Understanding 19071/05/NL/CP

MELissa



Technical Note

issue 1 revision 0 -

page 55 of 62

Ingredients	Amount in recipe
Eggs	110
Milk	500
Salt	130
Flour	2
Oil	14

Step 2. Take suitable yield and nutrient retention factors from the datasets with recommendations and rules for theuseoffactors(number1intheliterature'slist,seebelow)Yield factor for dishes containing eggs: 0.95, nutrient retention factor for riboflavin in eggs: 0.85

Step 3: Determine the weight of each ingredient (edible part). Convert household measures if necessary

Ingredients	Amount in recipe
Eggs	110
Milk	500
Salt	130
Flour	2
Oil	14

Ston 1.	Sum	tho	woights	of	ingredients
Step 4.	Sum	uie	weignis	0I	ingreulents

TN 98.3.33	Management of the accumulated food data							
IPL								
This document is	This document is confidential property of the MELiSSA partners and shall not be used, duplicated, modified or							
	transmitted without their authorization							
Memorandum of Understanding 19071/05/NL/CP								



Technical Note

issue 1 revision 0 -

page 56 of 62

Ingredients	Amount in recipe
Weight, total, raw	756
Step 5: Apply yield = Weight, total, cooked = 756 * 0.95 = 718 g	factor to adjust for weight changes = weight, total, raw * yield factor
Weight, total, cooked	718

Step 6: Find nutrient values per 100 g of raw ingredients from FCDB or other sources

Ingredients	Riboflavin (mg)
Eggs	0.50
Milk	0.20
Flour	0.05
Salt	0
Oil	0

Nutrient content per 100 g raw ingredient (Source: SwissFIR, swissfir.ethz.ch)

Step 7: Calculate the nutrient content per 100 g of cooked dish (Calculation of the riboflavin content of eggs in 100

g cooked d									
= Nutrient	content	of ingredient per	100 g uncooked	* raw weight	of ingredient	/ total cooked	weight		
=	0.50	*	110	g	/	718	g		
= 0.08 mg									

r							
Memorandum of Understanding 19071/05/NL/CP							

Technical Note



issue 1 revision 0 -

page 57 of 62

Step	8:	Apply	retention	fac	tor	to	adjus	st for		nutri	ent	content	changes
=	Nutrient	conten	t per	100	g	cooke	d	recipe	*	ทเ	utrient	retention	factor
=		0.08		*		0.85		=			().07	mg
There	e is	0.07	mg rib	oflavin	in	100	g	eggs		in	the	omelette,	fried.
The	The correction of the nutrient content is then carried out for the rest of the ingredients and the riboflavin content in												
all ingredients then added. Thus, ones get the total riboflavin content of 0.21 mg in 100 g of omelette, fried.													

Ingredients	Riboflavin (mg/100 g) in raw ingredient	Riboflavin (mg/100 g) in cooked ingredient, before correction	Riboflavin (mg/100 g) in cooked ingredient, after correction			
Eggs	0.50	0.08	0.07			
Milk	0.20	0.14	0.13			
Flour	0.05	0.009	0.009			
Salt	0	0	0			
Oil	0	0	0			
Riboflavin, total in 100 g omelette, fried 0.21						

TN 98.3.33 Management of the accumulated food data						
IPL This document is confidential property of the MELiSSA partners and shall not be used, duplicated, modified or						
, modified or						
transmitted without their authorization						
Memorandum of Understanding 19071/05/NL/CP						
,						

Technical Note

Annex 9 : MELiSSA recipe card

Recipe Card

Identification

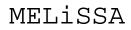
			References	
Name	Allergen	Risk	Allergen	Risk
Local name	Wheat or gluten		Mollusc	
English name	Shellfish		Cow Milk	
Cooking method(s)	Eggs		Nuts	
Preparation time	Fish		Celery	
Cooking time	Peanut		Mustard	
Portions	Soy		Sesame seed	
Portion (weight)	Lupin		Sulfur dioxide and sulfites	

Weig	ht Weight	Material	Units	time allocated	
				Weigh	4
		Wa	nste	Weigh	nt

TN 98.3.33 Management of the accumulated food data						
IPL						
This document is	s confidential property of the MELiSSA partners and shall not be used, duplicated, modified or					
transmitted without their authorization						
Memorandum of Understanding 19071/05/NL/CP						

issue 1 revision 0 -

page 58 of 62






issue 1 revision 0 -

page 59 of 62

Additional information of water evaporation during eparation of weight loss during eparation of fat soak Preparation	Water Food wastes Additional informat % of MELiSSA ingredients number % of MELiSSA ingredients weight	ion
of water evaporation during eparation of weight loss during eparation of fat soak	Food wastes Additional informat % of MELiSSA ingredients number % of MELiSSA ingredients	ion
of water evaporation during eparation of weight loss during eparation of fat soak	Additional informat % of MELiSSA ingredients number % of MELiSSA ingredients	ion
of water evaporation during eparation of weight loss during eparation of fat soak	% of MELiSSA ingredients number % of MELiSSA ingredients	ion
of water evaporation during eparation of weight loss during eparation of fat soak	% of MELiSSA ingredients number % of MELiSSA ingredients	
eparation of weight loss during eparation of fat soak	number % of MELiSSA ingredients	
of weight loss during eparation of fat soak	% of MELiSSA ingredients	-
paration of fat soak		
Preparation		
Preparation		

Technical Note

TN 98.3.33 Management of the accumulated food data						
IPL						
This document is	s confidential property of the MELiSSA partners and shall not be used, duplicated, modified or					
transmitted without their authorization						
Memorandum of Understanding 19071/05/NL/CP						





Technical Note

issue 1 revision 0 -

page 60 of 62

Recipe card (continuation)

		Raw	compositio	on	Lo	ss estimati	on	Es	stimated to	tal
		Total recipe	1 portion	Per 100g	Total recipe	1 portion	Per 100g	Total recipe	1 portion	Per 100g
Nutrient	Unit									
Energy	kcal									
	kJ									

Include essential nutrients

TN 98.3.33 Management of the accumulated food data						
IPL						
This document is	s confidential property of the MELiSSA partners and shall not be used, duplicated, modified or					
transmitted without their authorization						
Memorandum of Understanding 19071/05/NL/CP						
I his document is	transmitted without their authorization					

MELissa

Technical Note



page 61 of 62

Annex 10: Examples for cooking methods

(Bognár 2002)

1. Cooking by moist heat

Heat transfer from energy source to food surface with water or steam by convection. **- boil, to**

Cooking of food in the presence of high quantity of water or containing liquid in a pot. Temperature of cooking liquid and of food: ~ 100° C; pressure: ~ 0.1 MPa.

- pressure boil, to

Cooking of food in the presence of high quantity of water or containing liquid in pressure cooker.

Temperature of cooking liquid and of food: ~ 102 -120°C; Pressure: ~ 0.11-0.20 MPa.

- microwave boil, to

Cooking of food in the presence of high quantity of water or containing liquid in a pot by using microwave oven.

Temperature of cooking liquid and of food: ~ 100°C; Pressure: ~ 0.1 MPa.

-steam, to

Cooking of food in vapour from boiling water in an atmospheric steamer pot.

Temperature of steam and of food: ~ 100° C; Pressure: ~ 0.1 MPa.

- pressure steam, to

Cooking of food in vapour from boiling water in a pressure steamer.

Temperature of steam and of food: ~ 102 -120°C; Pressure: ~ 0.11-0.20 MPa.

- stew, to

Cooking of food in presence of small quantity of water or containing liquid in a pot or pan. Temperature of cooking liquid and of food: $\sim 100^{\circ}$ C; Pressure: ~ 0.1 MPa.

- pressure stew, to

Cooking of food in presence of small quantity of water or containing liquid in a pressure cooker.

Temperature of cooking liquid and of food: ~ 102 -120°C; Pressure: ~ 0.11-0.20 MPa.

- microwave stew, to

Cooking of food in the presence of small quantity of water or containing liquid in a pot by using microwave oven.

Temperature of cooking liquid and of food: ~ 100°C; Pressure: ~ 0.1 MPa.

2. Cooking by dry heat

Heat transfer from energy source to food surface with air, fat, radiation (e.g. infra red) and conduction (e.g. contact grill). Temperatures of cooking medium (fat) or area or metal surface resp. are between 140 °C and 350 °C. The surface of food is usually browned.

- fry in pan, to (sauté)

Cooking of food in a pan with a small quantity of added fat. The food surface will mostly brown.

Temperature of fat or oil: 160 °C to 200 °C

Temperature of food core: <100°C

 TN 98.3.33
 Management of the accumulated food data

 IPL
 This document is confidential property of the MELiSSA partners and shall not be used, duplicated, modified or transmitted without their authorization

 Memorandum of Understanding 19071/05/NL/CP

MELissa



Technical Note

page 62 of 62

26

Cooking time: 2-8 min for eggs

4-20 min for meat and fish

3-15 min for vegetables and other foods

- fry in oven, to

Cooking of meat in oven with and without added fat; by hot air. The food surface will mostly brown.

Temperature of air in oven: 160 °C to 250 °C

Temperature of food core: <100°C

Cooking time: 30-240 min for meat and meat products

- bake in oven, to

Baking in oven will usually applied to cook starch reach foods and dishes such as bread,

cake, pizza, vegetables, fruits and potatoes.

Temperature of air in oven: 160 °C to 250 °C

Temperature of food core: <100°C

Cooking time: 10-60 min for vegetables, fruits

20-70 min for bread, cake, pizza, potato

- deep fry, to

Cooking of food in fat or oil, deep enough to immerse the food entirely. The food surface will mostly brown.

Temperature of fat or oil: 140 °C to 200 °C

Temperature of food core: <100°C

Cooking time: 4-20 min for meat and fish 3-15 min for vegetables, potatoes and other foodstuffs

- grill, to ; broil, to ; barbecue, to

Cooking of food by direct radiant heat over or under a heat source (e.g. infra red grill, charcoal). The food surface will mostly brown.

Temperature of hot air: 200 °C to 350 °C

Temperature of food core: <100°C

Cooking time: 4-20 min for meat and fish

30-70 min for poultry (whole)

2-15 min for vegetables, potatoes and other foods

- contact fry, to (griddle)

Cooking of food on a heated heavy metal plate or between two heated heavy metal plates (e.g. contact grill). The food surface will mostly brown.

Temperature of plates: 180 °C to 250 °C

Temperature of food core: <100°C

Cooking time: 4-20 min for meat and fish

2-15 min for vegetables and potatoes

TN 98.3.33 Management of the accumulated food data						
IPL						
This document is	s confidential property of the MELiSSA partners and shall not be used, duplicated, modified or					
transmitted without their authorization						
Memorandum of Understanding 19071/05/NL/CP						